2006-2007 AISD Parent Survey Results

Widen Elementary School

The following report contains the results of the 2006-2007 AISD Parent Survey for your campus and all AISD schools at your level. The first section of this report provides a comparison of the campus demographics and the demographics reported by parents who responded to the survey from your campus. The next section describes the percentages of parents selecting specific responses for each survey item, and the final section indicates the actual number of parents who selected each response option. Campus survey results should be examined for areas of strength and opportunities for improvement. Results for all AISD schools at your level and results for your campus from 2005-2006 are presented to provide references for comparison.

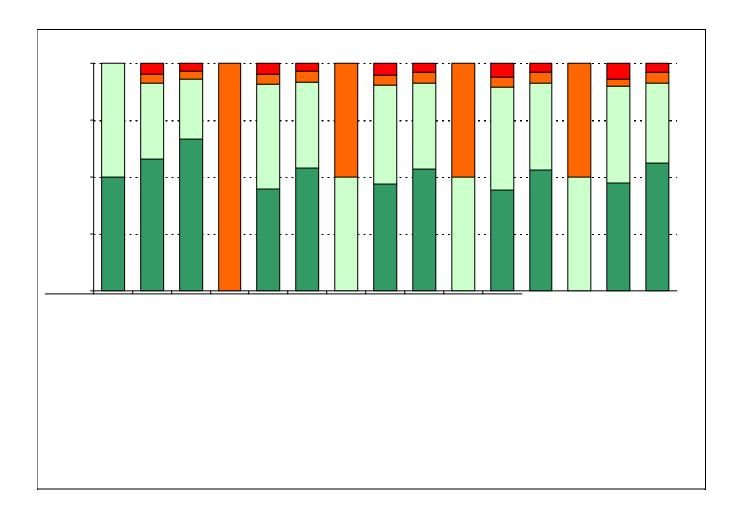
How many parents responded to the survey in 2005-2006 and 2006-2007, and how does this compare to the number of students in the population each year?


Campus	District EL	District MS	District HS
2			
775	44,827	15,624	20,081
0.3%	24.3%	11.5%	10.4%
145	11,812	1,354	
807	45,431	15	
18%	26%		

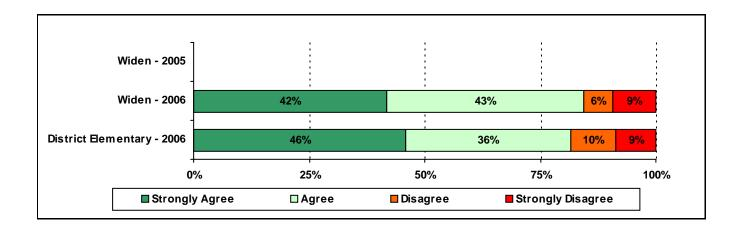
What did parents report as their child's ethnicity, and how does this compare to the ethnic distribution of the student population?

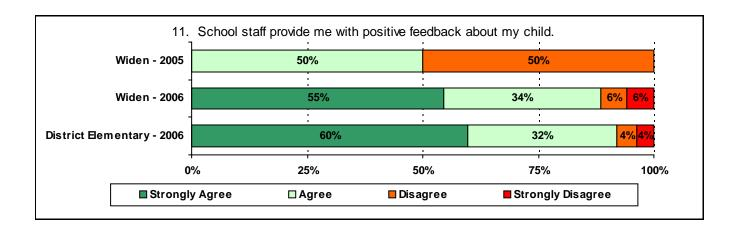
Ethnicity	% of Students, as Reported by Campus Parent Respondents	% of Students in Campus Population	
	8.1%		
Asian	0.0%	0.0%	
Hispanic	88.6%	87.0%	
Native American	1.6%	0.1%	
White	1.6%	2.0%	

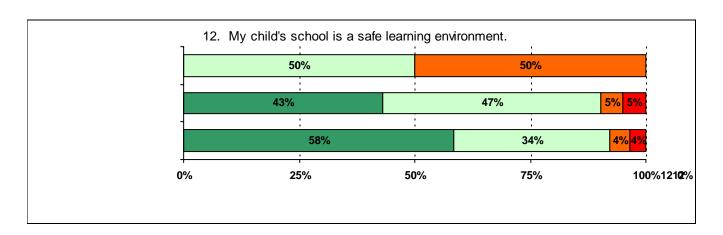


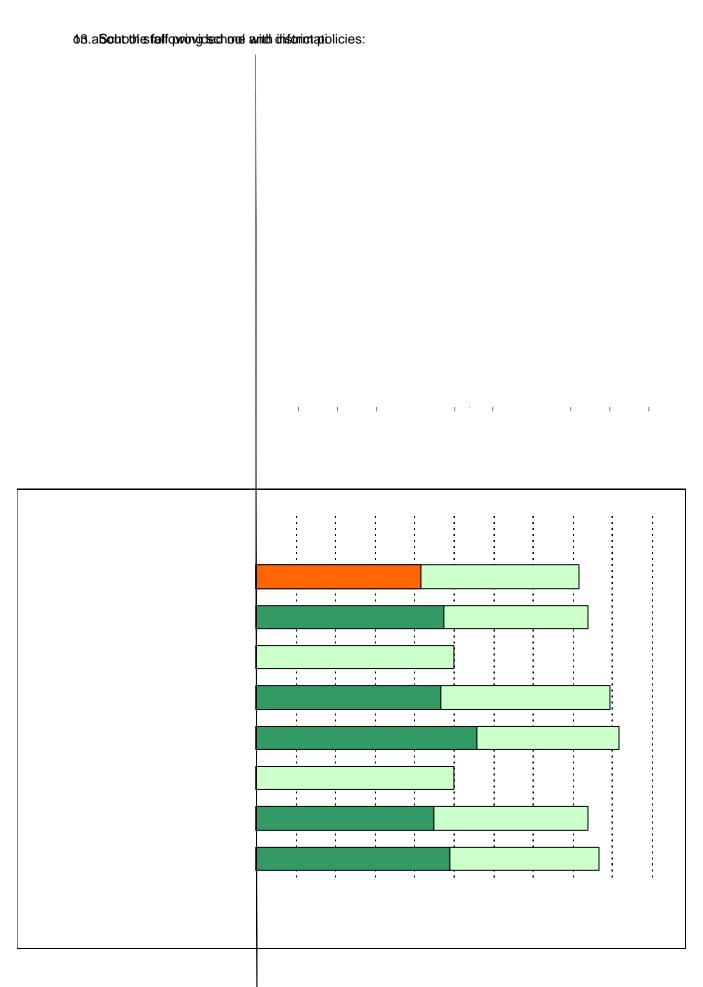


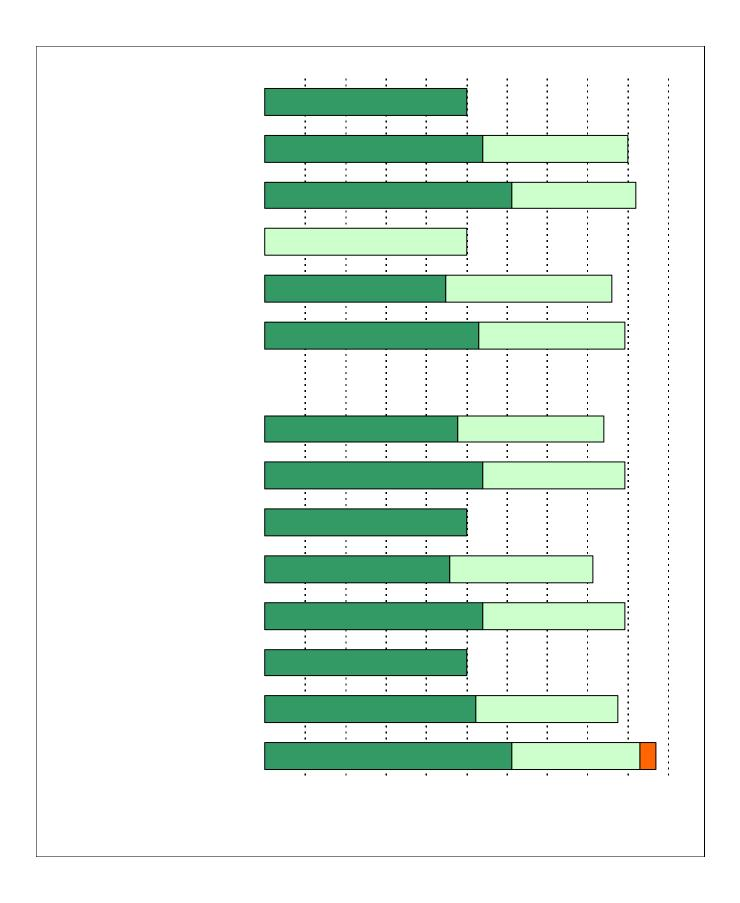


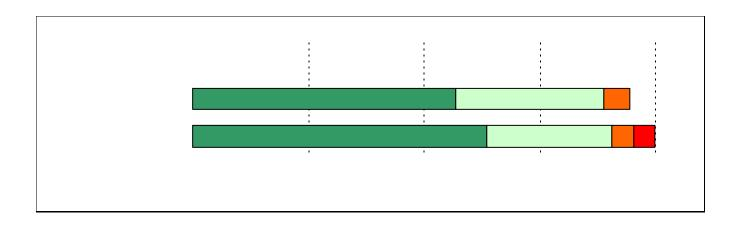


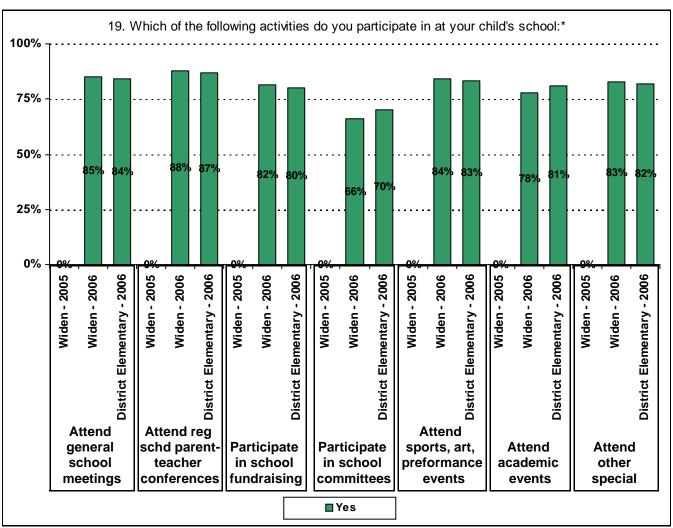




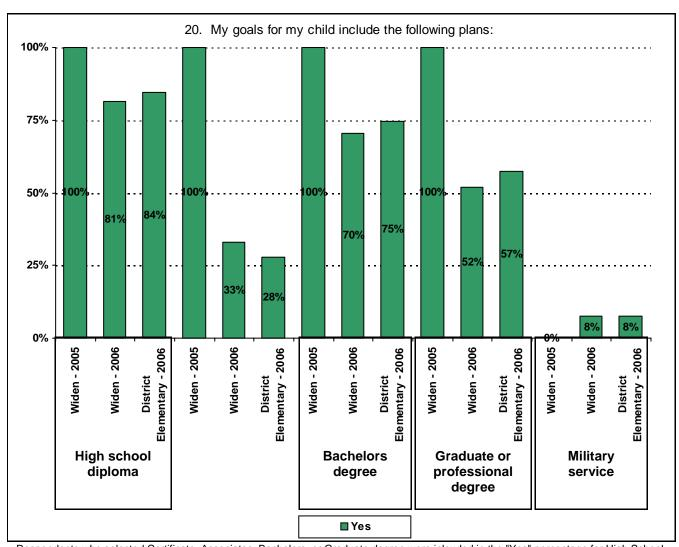








^{*} Item(s) #17, #18 _#19 added to the survey in 2006



Respondents who selected Certificate, Associates, Bachelors, or Graduate degree were inlcuded in the "Yes" percentage for High School diploma, even if they did not select the High School diploma option. Respondents who selected Graduate degree were included in the "Yes" percentage for Bachelors degree, even if they did not select the Bachelors degree option.

13a. n = 129 13b. n = 125 13c. n = 124