	Sunset Valley 04-05	Sunset Valley	Sunset Valley 06-07	All Elementary Schools 06-07
Behavioral Environment	3.03	3.15	3.52	3.33
Peer Behavior Behavioral Expectations	2.73 3.08	2.91 3.23	3.25 3.76	3.04 3.60

Scores for your campus this year should be examined relative to the scores for all schools at your level. If
Scores for your campus this year should be examined relative to the scores for all schools at your level. If
Scores for your campus this year should be examined relative to the scores for all schools at your level. If

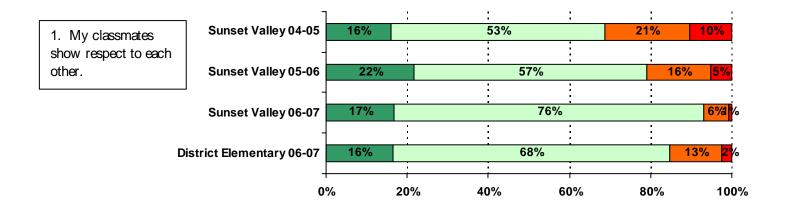
Average Response for Adult Fairness and Respect Items

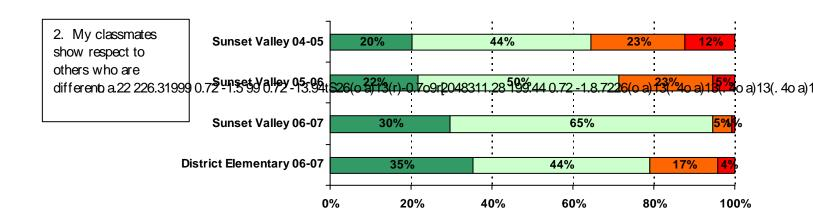
Adult Fairness and Respect Items	Sunset Valley	Sunset Valley S	unset Valley	All Elementary Schools
	04-05	05-06	06-07	06-07
4. Teachers at this school care about their students.	3.71	3.82	3.89	3.88
5. Adults at this school listen to student ideas and opinions	3.32	3.31	3.57	3.49
6. Adults at this school treat all students fairly.	3.31	3.23	3.76	3.59
7. The staff in the front office show respect to students.	3.62	3.68	3.86	3.81
10. The school rules are fair.	3.30	3.32	3.69	3.53
11. The consequences for breaking school rules are the same for everyone.	3.34	3.34	3.82	3.45
39. I get the grades I deserve on my class work.	3.41	3.42	3.62	3.63
40. My teachers are fair with students.	3.38	3.31	3.74	3.64
41. My teachers are fair to everyone.	3.49	3.46	3.75	3.65
Adult Fairness and Respect Average	3.41	3.43	3.74	3.63

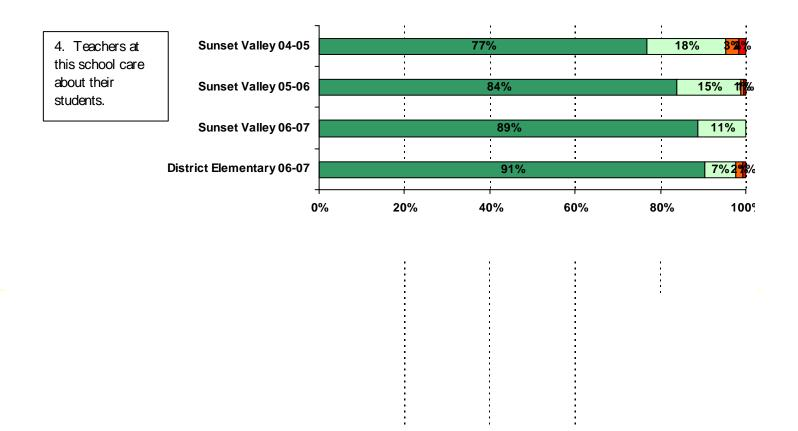
## ACADEMIC ENVIRONMENT

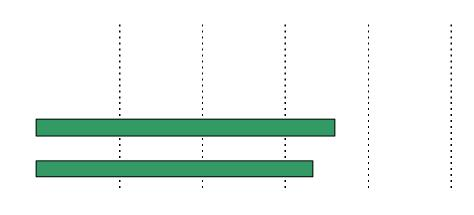
A total of fourteen items measure the rigor of academ

	Sunset Valley Sunse	et Valley Sunse	t Valley E	All lementary Schools
22. I can listen well and understand the thoughts and feelings of other students.	3.34	3.46	3.28	3.34
23. I can explain my thoughts and feelings clearly in discussions.	3.31	3.28	2.88	3.11
24. I can explain my thoughts and feelings clearly in writing.	3.25	3.37	3.10	3.20



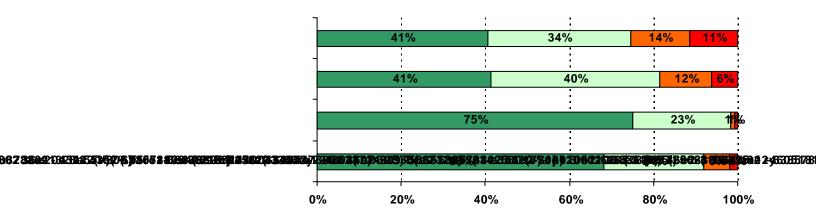






27%

23%



\_\_\_\_

