

Scores for your campus this year should be examined relative to the scores for all schools at your school's average score for a dimension or subscale is lower than the average for all schools alevel, individual item responses will help you to identify areas for targeted improvement efforts.	level. If at your

Behavioral Expectations I tems	Reilly	Reilly	Reilly	All Elementary Schools
	04-05	05-06	06-07	06-07
9. Everyone knows what the school rules are.	3.29	2.95	3.58	3.36
12. My teachers always make sure that students follow the rules.	3.22	3.34	3.80	3.82
13. My classmates know there are consequences for breaking the rules.	2.98	3.15	3.58	3.58
Behavioral Expectations Average	3.17	3.12	3.69	3.60

School Safety and Cleanliness Items	Reilly 04-05	Reilly 05-06	Reilly	All Elementary Schools 06-07
	04-05	05-00	00-07	00-07
15. I feel safe at my school.	3.47	3.42	3.49	3.53
16. This school is clean.	3.25	3.16	3.53	3.34
17. I feel safe on the school property.	3.41	3.41	3.48	3.52
School Safety and Cleanliness Average		3.31		

Teacher Support and Engagement:

This subscale consists of seven items that assess the extent to which teachers support students with academic issues and personal problems, and the level of enthusiasm that teachers display regarding their teaching. Average scores for each item and for the subscale are reflected in the table that follows.

Average Response for Teacher Support and Engagement Items

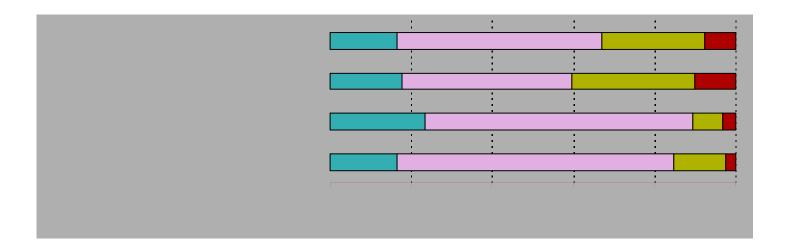
Teacher Support and Engagement Items	Reilly	Reilly	Reilly	All Elementary Schools
	04-05	05-06	06-07	06-07
18. Teachers give rewards or praise for good behavior.	3.45	3.16	3.21	3.31
31. Teachers give rewards or praise for good work.	3.38	3.21	3.12	3.27
27. My teachers are excited about what they teach.	3.64	3.22	3.23	3.55
28. My teachers like to teach.	3.61	3.40	3.79	3.79
36. Teachers give me the help I need with assignments.	3.64	3.56	3.65	3.62
37. My teachers understand when I have a personal problem.	3.52	3.49	3.49	3.44
38. Teachers help students with personal problems.	3.57	3.43	3.68	3.51
Teacher Support and Engagement Average	3.52	3.36	3.45	3.48

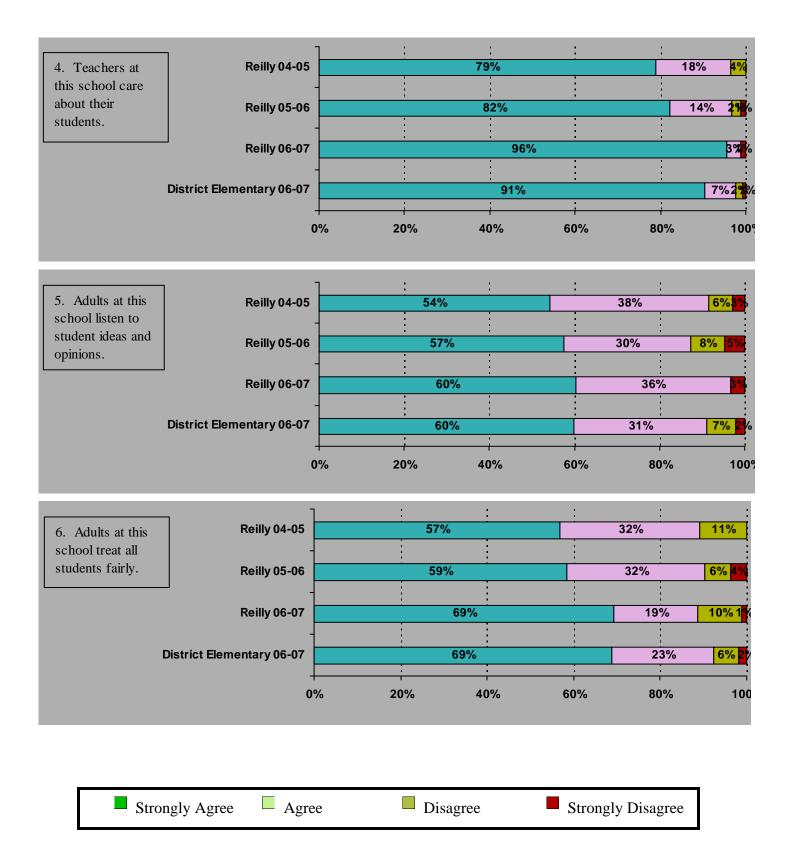
Adult Fairness and Respect:

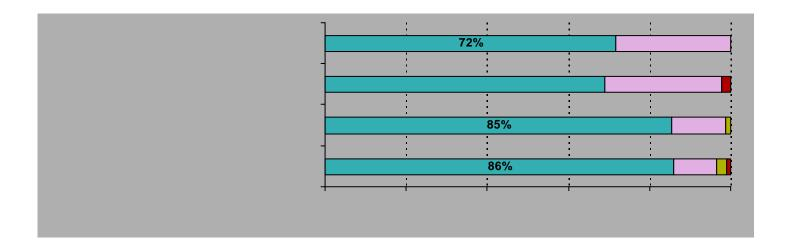
The nine items on this subscale assess the treatment of students by teachers and other adults on campus in areas such as classroom grading, punishment for brea8adulie(ge)4(g).000923 Tc 0.00,hu

	Reilly	Reilly	All Elementary Schools
3.75	3.78	3.93	3.88
	3.40	3.54	3.49
	3.45	3.57	3.59

Academic Self-Confidence I tems	Reilly	Reilly	Reilly	All Elementary Schools
	04-05	05-06	06-07	06-07
22. I can listen well and understand the thoughts and feelings of other students.	3.45	3.25	3.29	3.34
23. I can explain my thoughts and feelings clearly in discussions.	3.14	3.15	3.09	3.11
24. I can explain my thoughts and feelings clearly in writing.	3.21	3.23	3.20	3.20
32. I can reach the goals I set for myself.			3.35	3.48
	3.47	3.32	3.37	
	3.32	3.19	3.32	
	3.56	3.41	3.67	
Academic Self-Confidence Average	3.36	3.30	3.35	3.44







:		•		
:		•	:	
:	! !	•	!	•
	! !	:	:	:
:		:		:
	! !	:		
•	i	•	i	·

