

February 2009

Marshall W. Garland, M.A. Cinda Christian, Ph.D. Reetu Naik, M.A.

RESULTS OF THE 2008 STUDENT SUBSTANCE USE AND SAFETY SURVEY Reagan High School

Description of Survey

The federal Title IV Safe and Drug Free Schools and Communities grant requires annual needs assessment and evaluation of substance use and safety issues. Consequently, each year, a self-report student survey of substance use and school safety is administered to a random, representative sample of AISD students. The survey is used to track student knowledge, attitudes, and self-reported behavior over time. In the Spring of 2008 a sample of 8,436 students in grades 6-12 submitted valid responses to the district's annual survey of substance use and safety issues, yielding a response rate of 73%.⁵ Selected item results are attached. These results should be shared with your Positive Behavior Support (PBS) team, the Campus Advisory Council, and others involved in campus safety planning efforts for your school.

How should sample data be interpreted?

When it is not feasible to survey an entire population, samples are used instead. However, when a sample is used to make inferences about a population the results must be interpreted with caution. For example, although 87% of a sample may select a particular survey response, this does not necessarily mean 87% of the entire population feels the same way. To interpret the sample data cautiously, we have used the following information to construct an interval that describes the range within which the result for your campus population is likely to fall:

Population size: In this case, the number of students at your campus.

Sample size: In this case, the number of survey respondents from your campus.

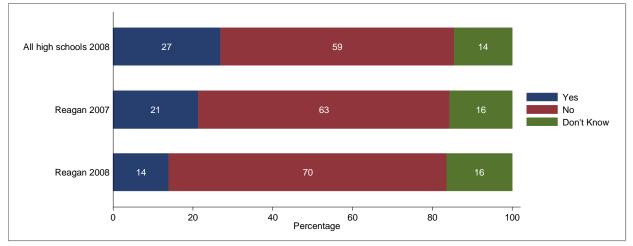
Desired level of confidence: In this case, 95%.

The 95% confidence interval is comm

RESPONDENT DEMOGRAPHICS AND ITEMS THAT ADDRESS BOTH SUBSTANCE USE AND SAFETY

Demographics								
	Ge	ender		Grade				
	Male	Female	9th	10th	11th	12th		
Reagan 2007	101	80	48	49	53	27	181	
	56%	44%	27%	28%	30%	15%		
Reagan 2008	142	166	112	91	49	59	312	
	46%	54%	36%	29%	16%	19%		
All high schools 2008	1,568	1,744	1,008	853	746	714	3,341	
	47%	53%	30%	26%	22%	22%	5,541	

Q47: Do one or both of your parents usually attend school sponsored open houses, PTA meetings or other school events?



Q51: Of the following, which do you consider to be the most serious problem on your campus?

Reagan

	Reagan 2008	Percentage point change from 2007	All high schools 2008	
Illegal drugs	10%	-3	10%	
Tobacco	7%	-5	10%	
Knives	6%	-1	8%	
Prescription drugs	5%	6	6%	
Alcohol	4%	0	5%	
Gun	2%	-1	2%	
Other weapons	5%	1	4%	
None of the above	80%	9	77%	

Q48: During this school year, have you brought any of the following items to school?

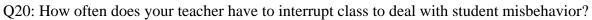
Note. Percentages may sum to more than 100% because respondents were allowed to choose multiple items. Differences between years should be interpreted with caution due to changes in the structure of the question between 2006-2007 and 2007-2008

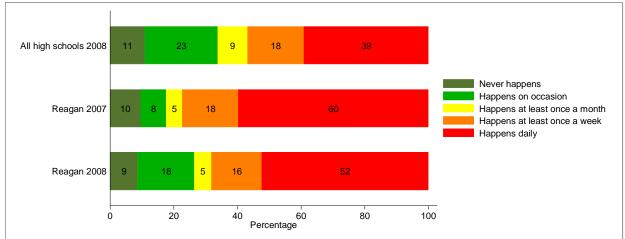
Austin ISD Student Substance Use and Safety Survey Results, 2008 Publication Number 07.87 Department of Program Evaluation Austin Independent School District

SCHOOL SAFETY ITEMS

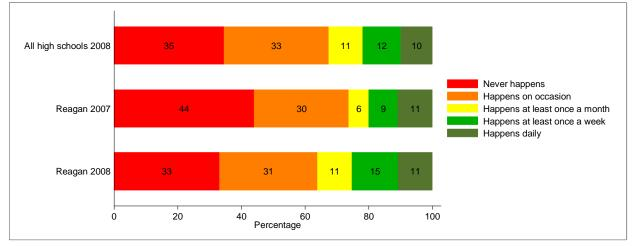
Q14: How often does racial tension occur at your school?

Q17: How often do gang activities occur at your school?

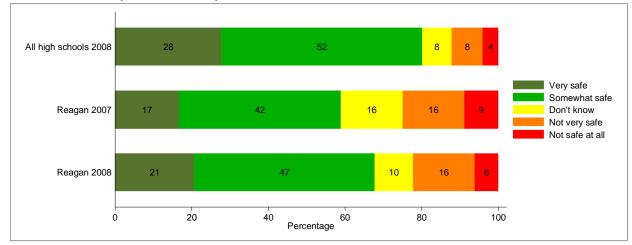




Q21: Do teachers or staff give you praise or rewards for good behavior?



Q7: How safe do you feel when you are at school?

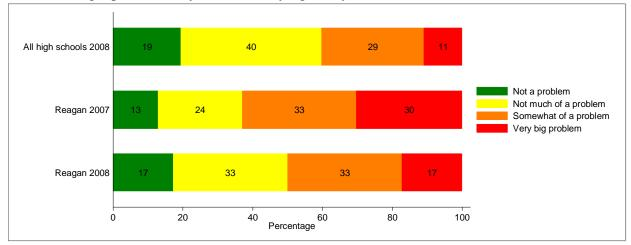


Q10: During this school year, have you experienced any of the following types of bullying at school?

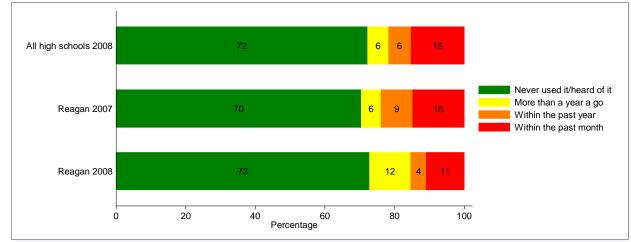
	Reagan 2008	Percentage point change from 2007	All high schools 2008
Verbal	38%	-11	28%
Social	30%	14	25%
Racial or ethnic harassment	29%	2	13%
Physical	17%	0	13%
Sexual harassment	14%	7	13%
Written	12%	8	7%
Intimidation	11%	8	9%
None	45%	1	54%

Note. Percentages may sum to more than 100% because respondents were allowed to choose multiple items. Differences between years should be interpreted with caution due to changes in the structure of the question between 2006-2007 and 2007-2008

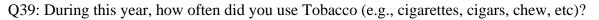
Q11: How big a problem do you think bullying is at your school?

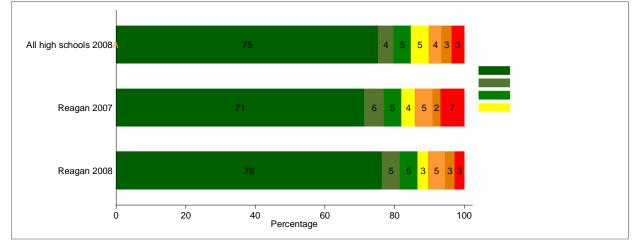


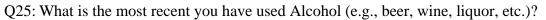
SUBSTANCE USE ITEMS

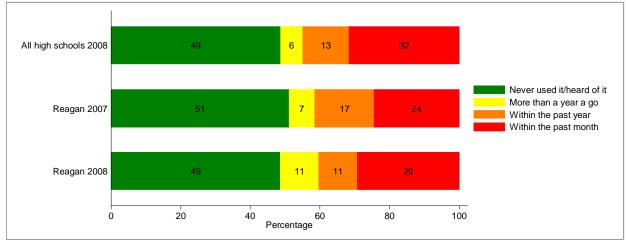


Q24: What is the most recent you have used Tobacco (e.g., cigarettes, cigars, chew, etc)?

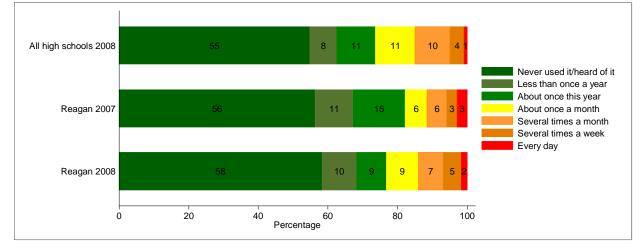







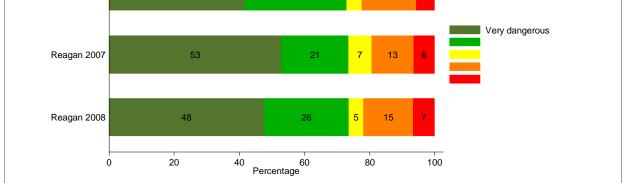


Q40: During this year, how often did you use Alcohol (e.g., beer, wine, liquor, etc.)?

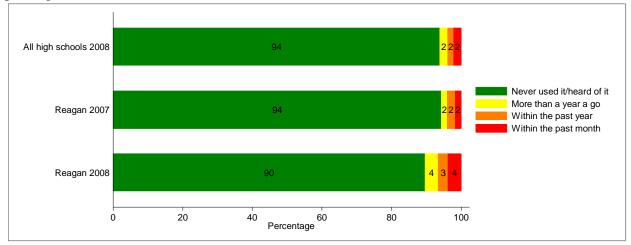




Q53: How dangerous is it for kids your age to use Alcohol (e.g., beer, wine, liquor, etc.)?

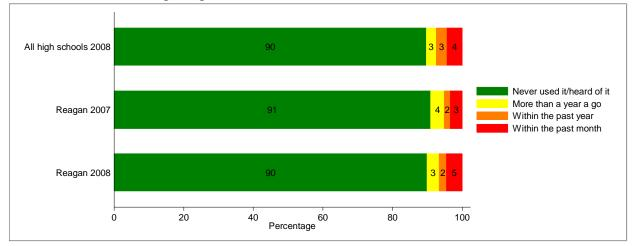


Q27: What is the most recent you have used Inhalants (things you might sniff, such as glue, paint, gasoline, white out, etc.)?



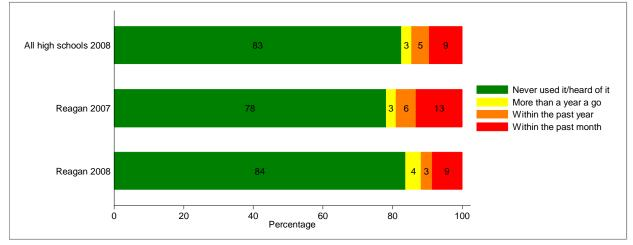
Q42: During this year, how often did you use Inhalants (things you might sniff, such as glue,

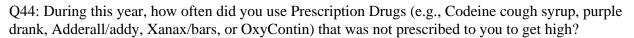
Q28: What is the most recent you have used Over the Counter Medication (e.g., triple Cs, DXM, skittles, or Coricidin) to get high?

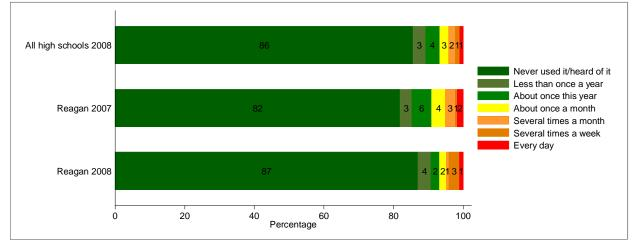


Q43: During this year, how often did you use Over the Counter Medication (e.g., triple Cs, DXM, skittles, or Coricidin) to get high?

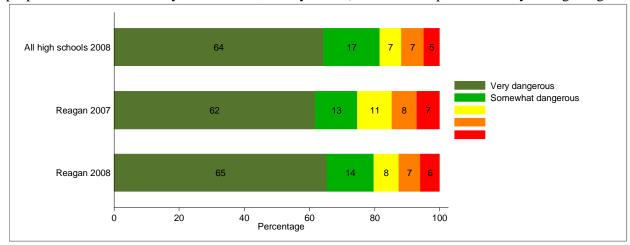
Q29: What is the most recent you have used Prescription Drugs (e.g., Codeine cough syrup, purple drank, Adderall/addy, Xanax/bars, or OxyContin) that was not prescribed to you to get high?

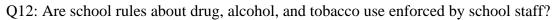


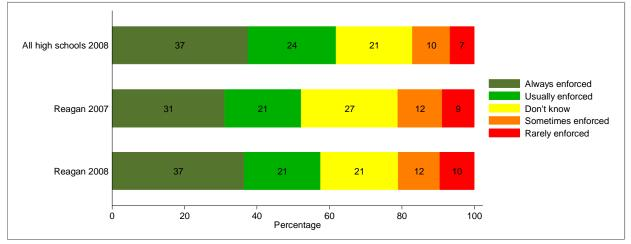




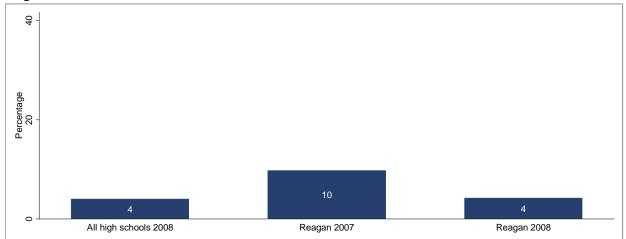
Q57: How dangerous is it for kids your age to use Prescription Drugs (e.g., Codeine cough syrup, purple drank, Adderall/addy, Xanax/bars, or OxyContin) that was not prescribed to you to get high?

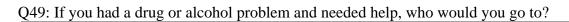






Q37: During this school year, have you gotten into trouble with the police because of tobacco, drugs, or alcohol?





AUSTIN INDEPENDENT SCHOOL DISTRICT

SUPERINTENDENT OF SCHOOLS Pascal D. Forgione, Jr., Ph.D.

OFFICE OF ACCOUNTABILITY Anne Ware, Ph.D.

DEPARTMENT OF PROGRAM EVALUATION Holly Williams, Ph.D.

> **AUTHOR** Marshall Garland, M.A. Cinda Christian, Ph.D. Reetu Naik, M.A.

NDENT SC

BOARD OF TRUSTEES

Mark Williams, President Vincent Torres, M.S., Vice President Lori Moya, Secretary Cheryl Bradley Annette LoVoi, M.A. Christine Brister Robert Schneider Karen Dulaney Smith Sam Guzman

> Publication Number 07.87 February 2009