2006-2007 AISD Parent Survey Results

Murchison Middle School


The following report contains the results of the 2006-2007 AISD Parent Survey for your campus and all AISD schools at your level. The first section of this report provides a comparison of the campus demographics and the demographics reported by parents who responded to the survey from your campus. The next section describes the percentages of parents selecting specific responses for each survey item, and the final section indicates the actual number of parents who selected each response option. Campus survey results should be examined for areas of strength and opportunities for improvement. Results for all AISD schools at your level and results for your campus from 2005-2006 are presented to provide references for comparison. Please note that due to differences in response rates by campus, ranging from 1.67% to 19.79%, district level results are more influenced by some campuses than others.

# of Parents Responding in 2005-2006		12,137	2,007	2,700
# of Students in 2005-2006		44,827	15,624	20,081
Ratio of Parent Respondents to Students, 2005-2006	6.4%	24.3%	11.5%	10.4%
# of Parents Responding in 2006-2007		11,812	1,354	1,426
# of Students in 2006-2007		45,431	15,790	20,279
Ratio of Parent Respondents to Students, 2006-2007	12.4%	26%	8.6%	7%

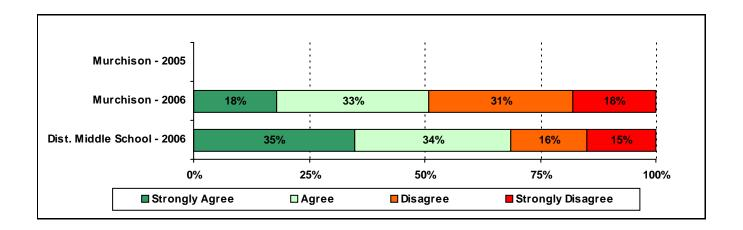
What did parents report as their child's ethnicity, and how does this compare to the ethnic distribution of the student population?

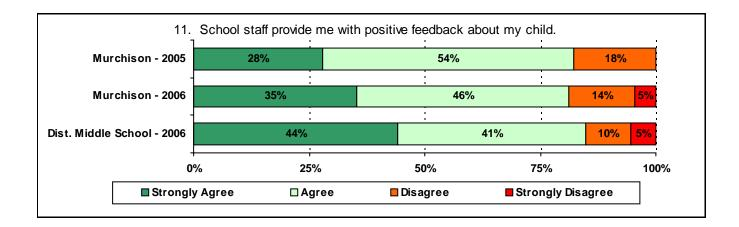
Ethnicity	% of Students, as Reported by Campus Parent Respondents	% of Students in Campus Population
African American	3.6%	7.5%
Asian	13.6%	6.7%
Hispanic	9.3%	21.4%
Native American	0.0%	0.3%
White	73.6%	64.0%

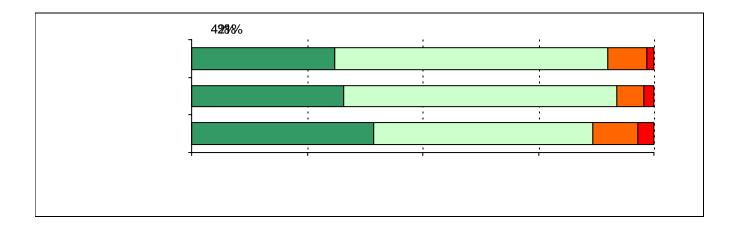


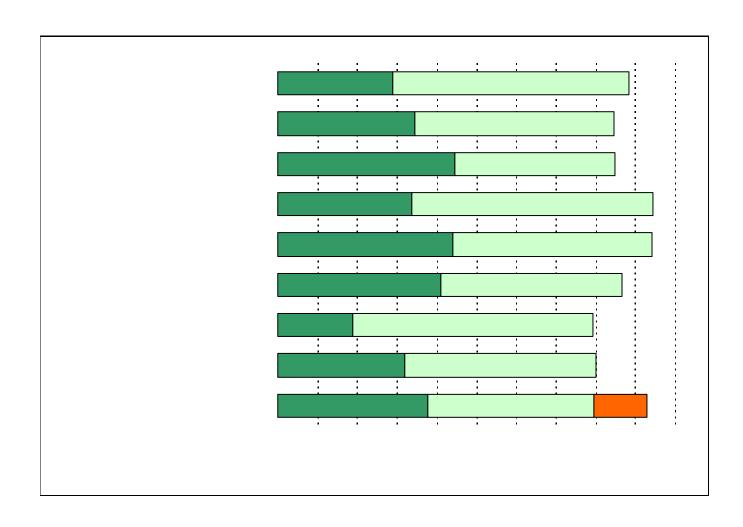



-	

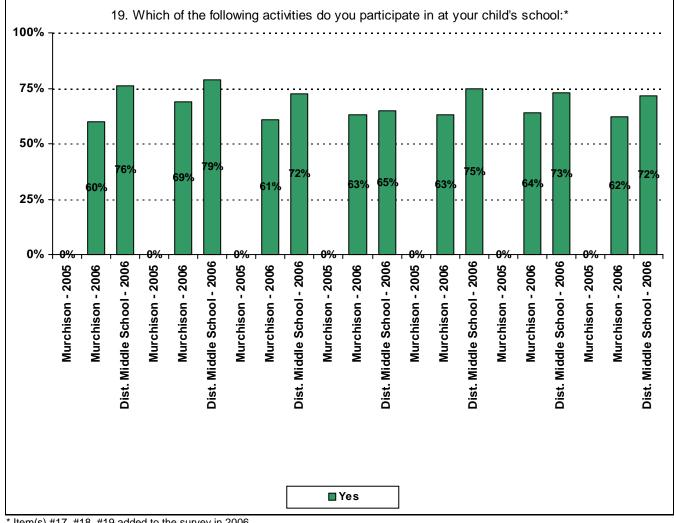




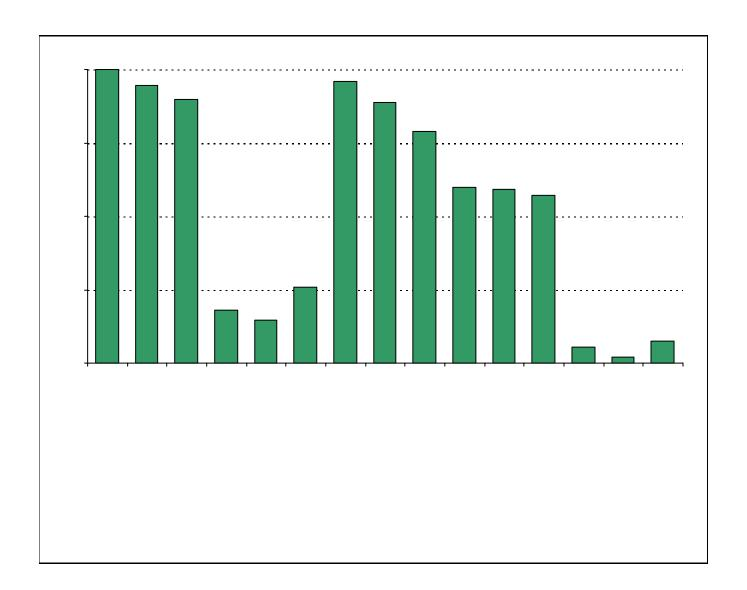








^{*} Item(s) #17, #18 _#19 added to the survey in 2006



Item Response Details

Number of Murchison Middle School Parent Responses, by Response Option

		Strongly Agree	Agree	Disagree	Strongly Disagree	Don't Know/NA
4a.	n = 145	55	52	5	4	29
4b.	n = 145	50	58	7	3	27
4c.	n = 145	52	61	5	5	22
4d.	n = 144	44	61	8	6	25
3e.	n = 149	70	61		4	7
6a.	n = 145	55	52	5	4	29
6b.	n = 145	50	58	7	3	27
6c.	n = 145	52	61	5	5	22
6d.	n = 144	44	61	8	6	25
6e.	n = 146	70	61	5	5	5
7a.	n = 143	47	42	13	3	38
7b.	n = 143	38	44	13	5	43
7c.	n = 143	41	48	14	4	36
7d.	n = 141	26	39	23	5	48
7e.	n = 145	70	46	11	5	13
8a.	n = 144	40	37	7	3	57
8b.	n = 143	40	42	6	4	51
8c.	n = 144	45	37	9	5	48
8d.	n = 142	29	28	7	3	75
8e.	n = 145	59	46	10	4	26
9a.	n = 147	65	45	6	3	28
9b.	n = 146	59	47	7	6	27
9c.	n = 146	65	47	6	6	22
9d.	n = 147	59	50	4	5	29
9e.	n = 147	73	54	7	3	10

		Strongly Agree	Agree	Disagree	Strongly Disagree	Don't Know/NA
13a. 13b. 13c.	n = 148 n = 148 n = 148	68	70	3	4	3
14a. 14b. 14c.	n = 147 n = 145 n = 145	47	68	18	3	11
15a. 15b. 15c. 15d. 15e.	n = 148 n = 147 n = 146 n = 148 n = 147	65 31 32 47 48	66 52 54 64 72	10 31 30 7 10	6 8 5 7 4	1 25 25 23 13