Austin Independent School District

Department of Program Evaluation

Publication Number 07.87 February 2009 Marshall W. Garland, M.A. Cinda Christian, Ph.D. Reetu Naik, M.A

RESULTS OF THE 2008STUDENT SUBSTANCE USE AND SAFETY SURVEY

LAMAR MIDDLE SCHOOL

Description of Survey

The federal Title IV Safe and Drug Free Sciscond Communities grant requires annual needs assessment and evaluation of substance use any isatues. Consequently, each year, a self-report student survey of substance use and school safed minimistered to a random, representative sample of AISD students. The survey is used to track stude owledge, attitudes a self-reported behavior over time. In the Spring of 2008 a sample of 8,436 behts in grades 6-12 submitted valid responses to the district's annual survey of substance use a fetstudents. campus safety planning efforts for your school.

How should sample data be interpreted?

When it is not feasible to survey an entire population are used instead by wever, when a sample is used to make inferences about a population the transmust be interpreted with caution. For example, although 87% of a sample may select a particular symmetry sponse, this does not necessarily mean 87% of

$Respondent \, Demographics \, \text{and} \, \, I \, \text{tems that} \, \, Address Both \, \, Substance \, U$

| | Percentage | | |
|---|------------|---------------------------|----------------------------|
| | Lamar 2008 | point change from 2007 | All middle schools 2008 |
| Student fighting and physical aggression | 28% | -2% | 31% |
| Marijuana use | 24% | 7% | 13% |
| Student harassment, threats, and intimidation | 19% | 3% | 13% |
| Student vandalism, criminal mischief | 4% | -2% | 3% |
| Student weapon possession | 4% | -1% | 7% |
| Prescription drug use | 3% | 0% | 4% |
| Tobacco use | 2% | -2% | 1% |
| Violence or threats toward staff | 2% | 0% | 2% |
| Alcohol use | 1% | -1% | 1% |
| None of these are serious problems on my campus | 13% | -1% | 24% |

Q51: Of the following, which do your campus?

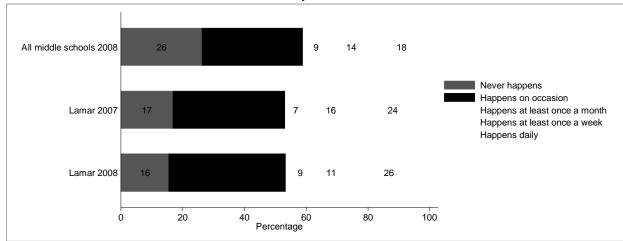
Q6. During this school year, have you receized information on drugs,

| | Lamar 2008 | Percentage point change from 2007 | All middle schools 2008 |
|--------------------|------------|-----------------------------------|----------------------------|
| Knives | 6% | 1 | 5% |
| Illegal drugs | 4% | 1 | 5% |
| Prescription drugs | 4% | 1 | 3% |
| Tobacco | 2% | -2 | 3% |
| Alcohol | 1% | -1 | 2% |
| Gun | 1% | -1 | 2% |
| Other weapons | 8% | 2 | 5% |
| None of the above | 85% | 0 | 87% |

Q48: During this school year, have youbght any of the following items to school?

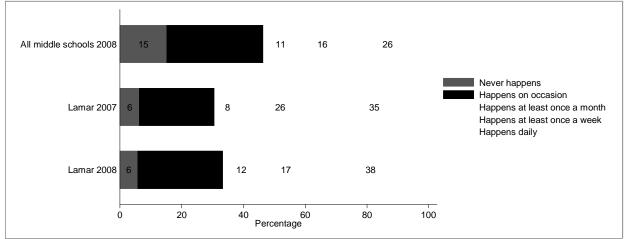
Note. Percentages may sum to more than 100% bercespoor dents were allowed to choose multiple items. Differences between years should interpreted with caution due to changes in the structure of the question between 2006-2007 and 2007-2008

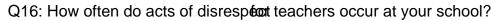
SCHOOL SAFETY ITEMS

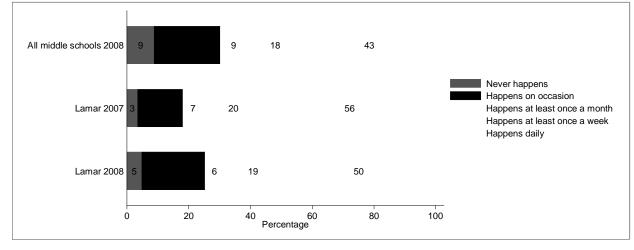


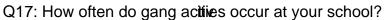
Q14: How often does racitension occur at your school?

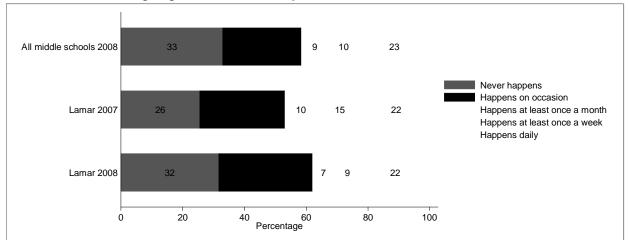












Q18: How often have you experience dy type of bullying at your school?

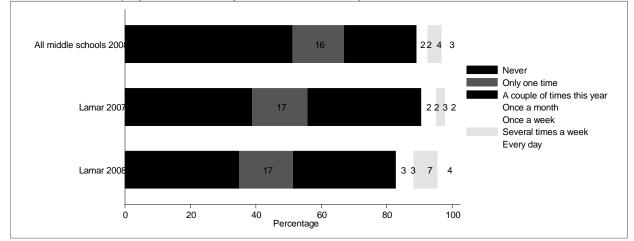


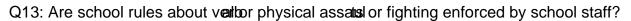
Q20: How often does your teacher have to interclass to deal with student misbehavior?

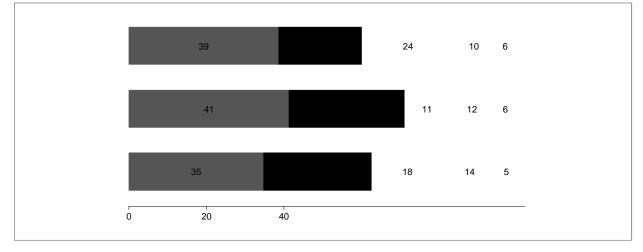
Q10: During this school year, we you experienced any of the lowing types of bullying at school?

| | Lamar 2008 | Percentage point change fron 2007 | All middle schools 2008 |
|--------------------------------|------------|-----------------------------------|-------------------------|
| Verbal | 57% | 12 | 41% |
| Social | 41% | 4 | 33% |
| Physical | 39% | 3 | 26% |
| Racial or ethnic harassment | 35% | 19 | 14% |
| Sexual harassment | 22% | 5 | 14% |
| Intimidation | 14% | 5 | 12% |
| Written | 14% | 2 | 12% |
| None | | | |

Q9: During this school year, how often have yoyour close friends been physically harmed or threatened with physical harm by other student at your school?

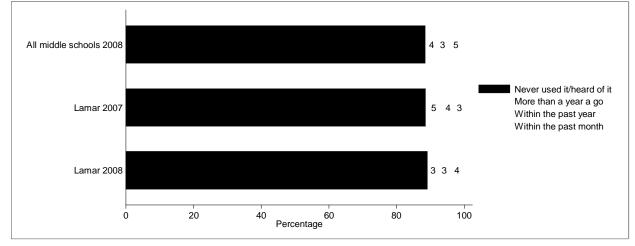


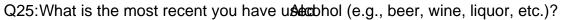


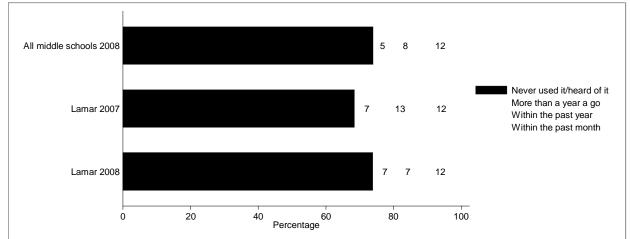


SUBSTANCE USE ITEMS

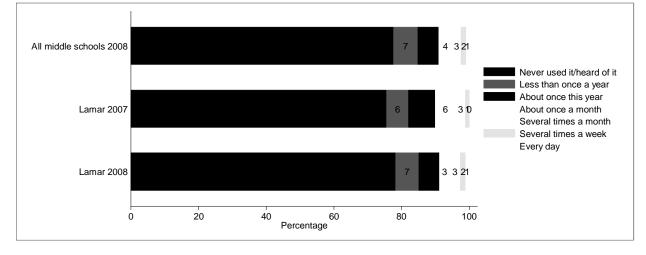




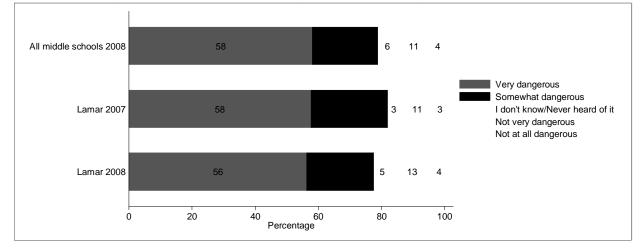


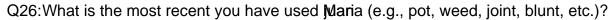


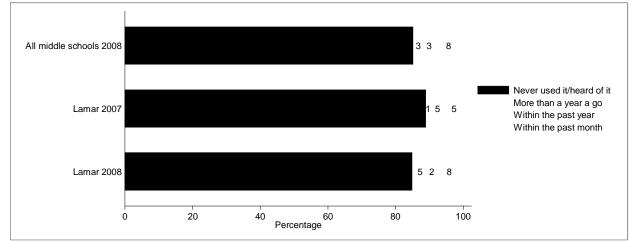
Q40: During this year, how often did youeu&lcohol (e.g., beenvine, liquor, etc.)?



Q53: How dangerous is it for kids your ageute Alcohol (e.g., beewine, liquor, etc.)?



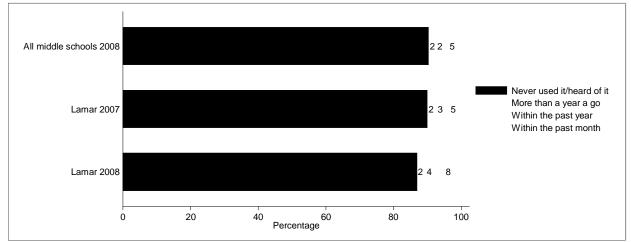





Q41: During this year, how often did you use NyLaama (e.g., pot, weed, joint, blunt, etc.)?



Q27:What is the most recent you have used Inhtal things you might iffn, such as glue, paint, gasoline, white out, etc.)?



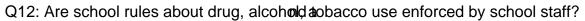
Q42: During this year, how often did you use **liaintes** (things you might sniff, such as glue, paint, gasoline, white out, etc.)?

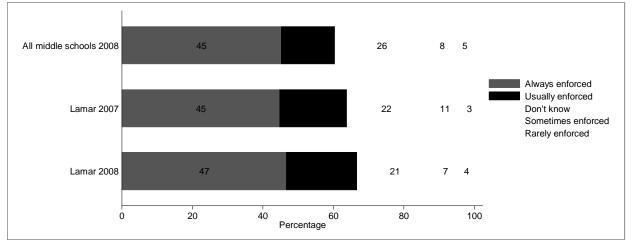


Q28:What is the most recent you have used **Onver**Counter Medicatin (e.g., triple Cs, DXM, skittles, or Coricidin) to get high?

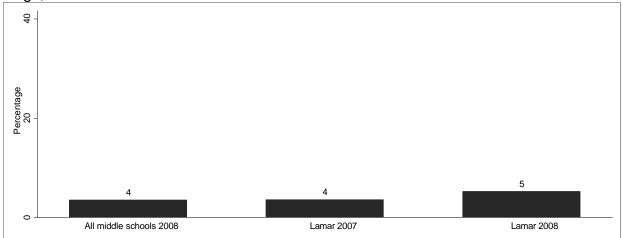


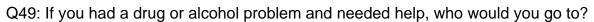
Q29:What is the most recent you have used Prescription Drugs (e.g., Codeine cough syrup, purple drank, Adderall/addy, Xanax/bars, or OxyContin) th

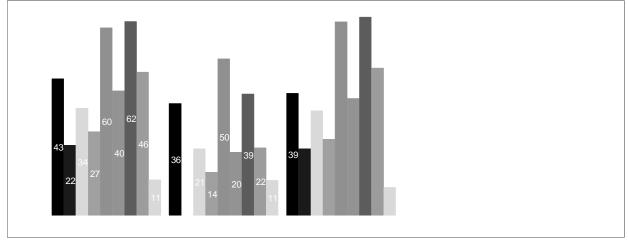




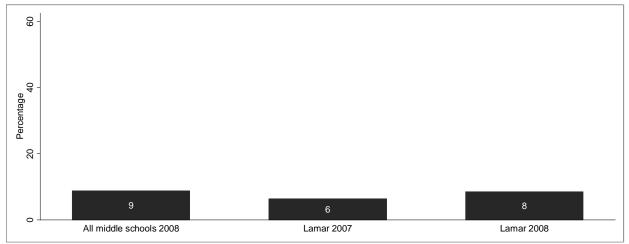
Q37: During this school year, have you gotteto inouble with the police because of tobacco, drugs, or alcohol?



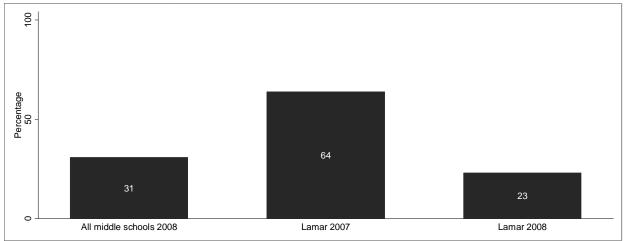




Q38: During this school year, he you attended any class while h, stoned, or drunk on any substance?



Q50: Within the past year, has your parental/rdian talked with yoabout the dangers of tobacco, alcohol, or drug use?



Note. This question was worded differently on the 2008 ey than it was on the 27 survey. Specifically, the

AUSTIN INDEPENDENT SCHOOL DISTRICT

SUPERINTENDENT OF SCHOOLS Pascal D. Forgione, Jr., Ph.D.

OFFICE OF ACCOUNTABILITY Anne Ware, Ph.D.

DEPARTMENT OF PROGRAM EVALUATION Holly Williams, Ph.D.

> AUTHOR Marshall Garland, M.A. Cinda Christian, Ph.D. Reetu Naik, M.A.

BOARD OF TRUSTEES Mark Williams, PresidenMa(r)i0V-82.14992 TD -.0002 Tc 40039 Tv

Publication Number 07.87 February 2009