# Johnston High School

How many parents responded to the survey in 2005-2006 and 2006-2007, and how does this compare to the number of students in the population each year?

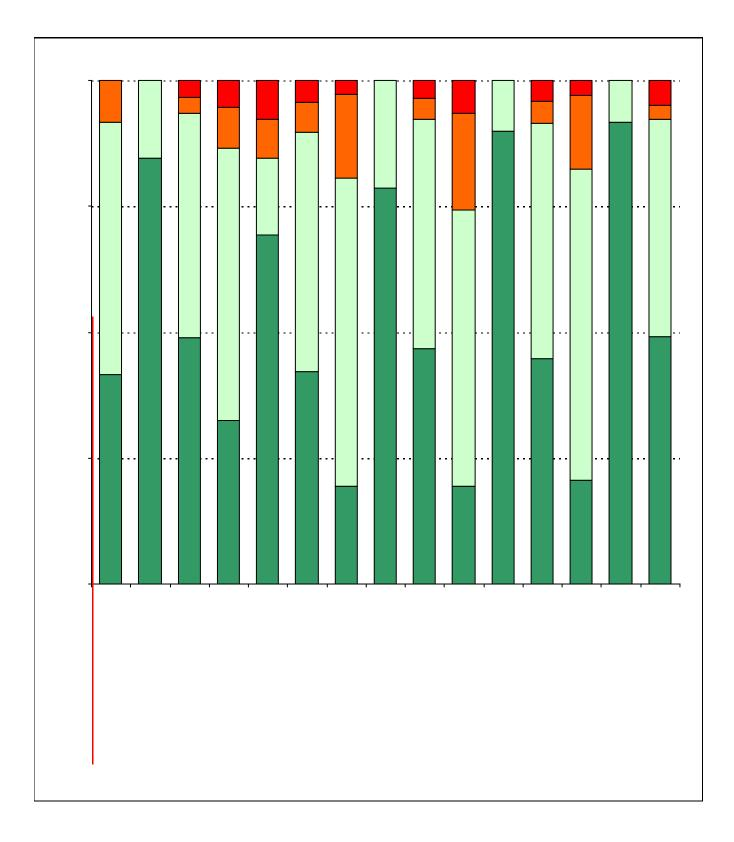
| Campus | District<br>EL | District<br>MS | District<br>HS |
|--------|----------------|----------------|----------------|
| 49     |                |                |                |
| 1,015  |                |                |                |
| 4.8%   |                |                |                |
| 14     |                |                |                |
| 713    |                |                |                |
| 2%     |                |                |                |

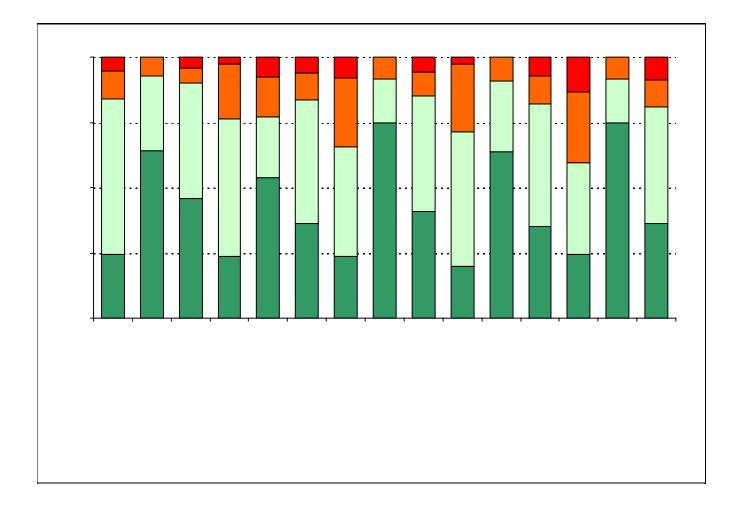
#### What did parents report as their child's ethnici

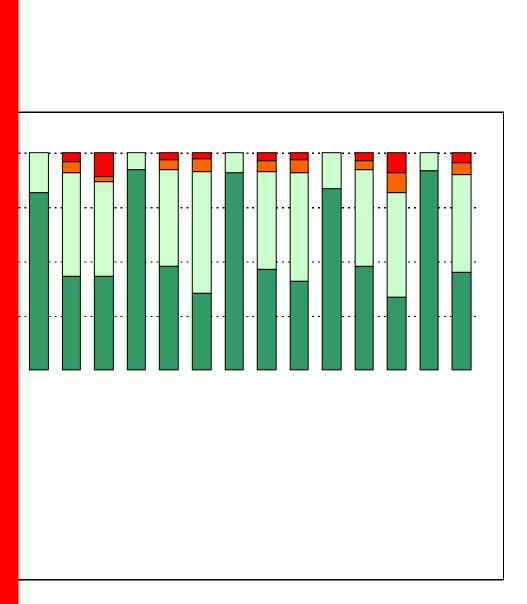
| Ethnicity       | % of Students, as<br>Reported by Campus<br>Parent Respondents | % of Students in<br>Campus Population |  |  |
|-----------------|---|---------------------------------------|--|--|
|                 | 14.3%   |                                       |  |  |
|                 | 0.0%  |                                       |  |  |
|                 | 78.6%   |                                       |  |  |
| Native American | 0.0%  | 0.0%                                  |  |  |
| White           | 7.1%  | 2.0%                                  |  |  |

| % of Students, as<br>Reported by Campus |  |  |  |  |
|---|--|--|--|--|
|   |  |  |  |  |
|   |  |  |  |  |
|   |  |  |  |  |
|   |  |  |  |  |

### USING THE RESULTS OF THE AISD PARENT SURVEY

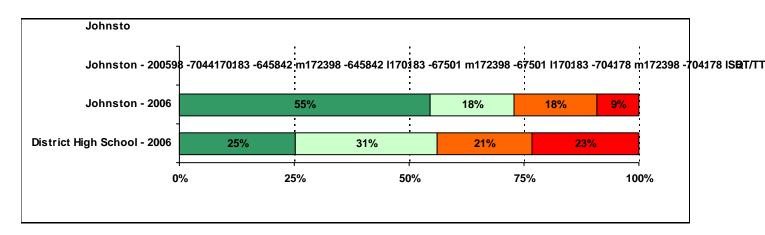


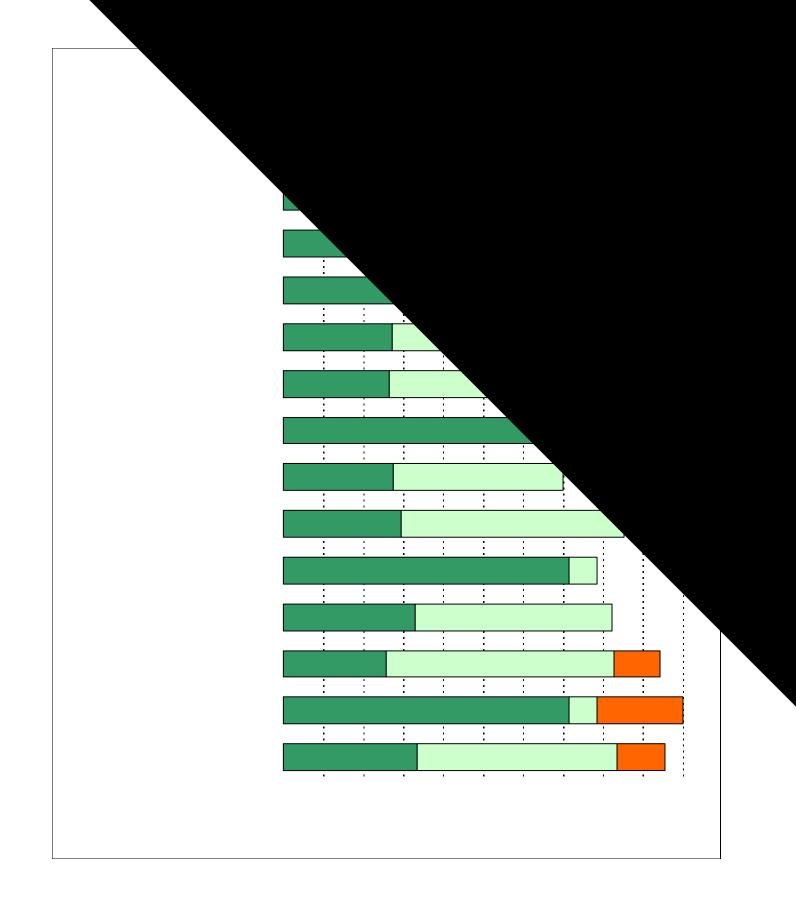




#### 29%59%13%

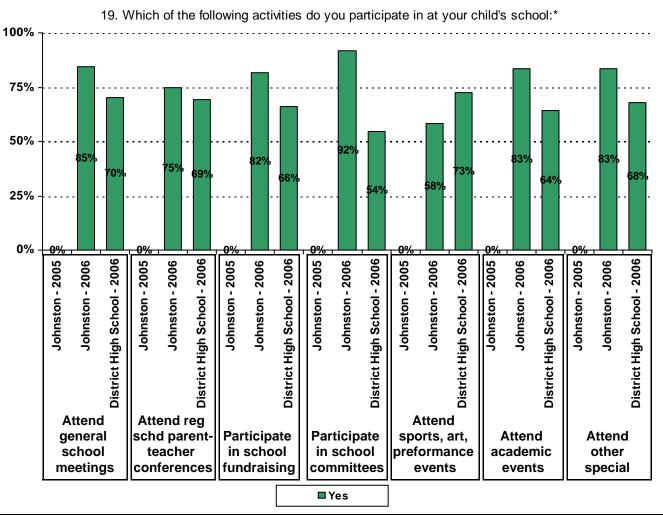
64%18%42%



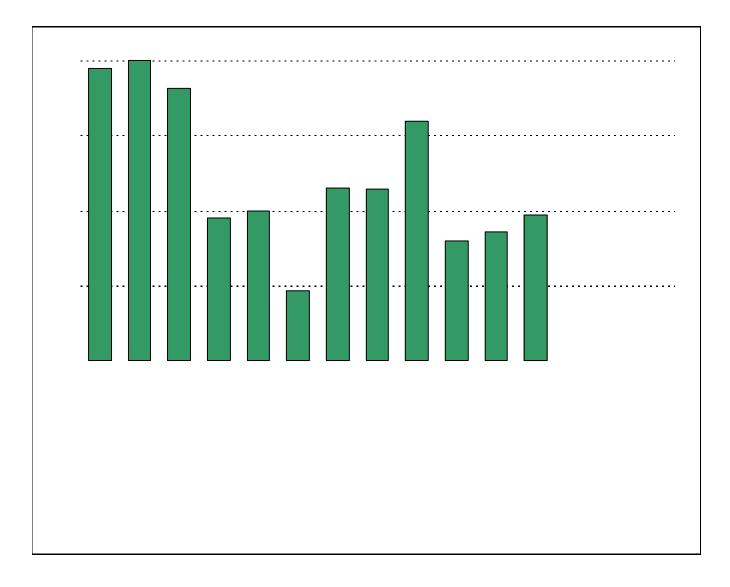


Required

| 17. S                       | School staff provide me with | h information in my ho | ome language.*             |                    |
|-----------------------------|------------------------------|------------------------|----------------------------|--------------------|
| Johnston - 2005             |                              |                        |                            |                    |
| Johnston - 2006             | 62%                          |                        | 31%                        | 8%                 |
| District High School - 2006 | 54%                          | :                      | 37%                        | <mark>5%</mark> 5% |
| +<br>09                     | /                            | 50%                    | 75%                        | 100%               |
| Strongly                    | Agree 🛛 Agree                | Disagree               | Disagree Strongly Disagree |                    |



\* Item(s) #17, #18 \_#19 added to the survey in 2006



| Strongly<br>Agree | Agree | Disagree   | Strongly<br>Disagree | Don't<br>Know/NA |
|-------------------|-------|--|----------------------|------------------|
| 11                | 1     | 0  | 0                    | 2                |
|                   | -     | , and the second s | Ŭ                    | 2                |
|                   |       |  |                      |                  |
|                   |       |  |                      |                  |
|                   |       |  |                      |                  |
|                   |       |  |                      |                  |
|                   |       |  |                      |                  |
|                   |       |  |                      |                  |
|                   |       |  |                      |                  |
|                   |       |  |                      |                  |
|                   |       |  |                      |                  |
|                   |       |  |                      |                  |
|                   |       |  |                      |                  |
|                   |       |  |                      |                  |

|               |        | Strongly<br>Agree         | Agree   | Disagree            | Strongly<br>Disagree                | Don't<br>Know/NA    |  |
|---------------|--------|---------------------------|---|---------------------|-------------------------------------|---------------------|--|
| 1 <b>3</b> a. | n = 14 | 10                        | 2   | 1                   | 1                                   | 0                   |  |
| 13b.          | n = 13 | 9                         | 2   | 1                   | 1                                   | 0                   |  |
| 13c.          | n = 13 | 9                         | 2   | 2                   | 0                                   | 0                   |  |
| 14a.          | n = 14 | 9                         | 3   | 2                   | 0                                   | 0                   |  |
| 14b.          | n = 14 | 9                         | 1   | 4                   | 0                                   | 0                   |  |
| 14c.          | n = 14 | 7                         | 2   | 3                   | 0                                   | 2                   |  |
| 15a.          | n = 14 | 11                        | 1   | 2                   | 0                                   | 0                   |  |
| 15b.          | n = 14 | 11                        | 0   | 3                   | 0                                   | 0                   |  |
| 15c.          | n = 13 | 9                         | 1   | 2                   | 1                                   | 0                   |  |
| 15d.          | n = 14 | 10                        | 1   | 2                   | 1                                   | 0                   |  |
| 15e.          | n = 14 | 10                        | 1   | 3                   | 0                                   | 0                   |  |
| 16a.          | n = 14 | 9                         | 2   | 3                   | 0                                   | 0                   |  |
| 16b.          | n = 14 | 8                         | 3   | 3                   | 0                                   | 0                   |  |
| 16c.          | n = 14 | 6                         | 4   | 3                   | 1                                   | 0                   |  |
| 16d.          | n = 14 | 8                         | 2   | 3                   | 1                                   | 0                   |  |
| 16e.          | n = 14 | 8                         | 2   | 3                   | 1                                   | 0                   |  |
| 17.           | n = 14 | 8                         | 4   | 1                   | 0                                   | 1                   |  |
| 18.           | n = 14 | 5                         | 5   | 3                   | 0                                   | 1                   |  |
|               |        | Yes                       | No  |                     |                                     |                     |  |
| 19a.          | n = 14 | 11                        | 3   |                     |                                     |                     |  |
| 19b.          | n = 14 | 9                         | 5   |                     |                                     |                     |  |
| 19c.          | n = 13 | 9                         | 4   |                     |                                     |                     |  |
| 19d.          | n = 14 | 11                        | 3   |                     |                                     |                     |  |
| 19e.          | n = 14 | 7                         | 7   |                     |                                     |                     |  |
| 19f.          | n = 14 | 10                        | 4   |                     |                                     |                     |  |
| 19g.          | n = 14 | 10                        | 4   |                     |                                     |                     |  |
| 20.           | n = 14 | the number of pa          | Item 20 did not use the "Strongly Agree" to "Strongly Disagree" scale. Numbers below reflect the number of parents selecting each goal. These numbers will not sum to the total number of item respondents because parents may select multiple goals. |                     |                                     |                     |  |
|               |        | High<br>School<br>diploma | Certificate/<br>Associates<br>degree  | Bachelors<br>degree | Graduate/<br>Professional<br>degree | Military<br>service |  |
|               |        | 14                        | 7   | 8                   | 6                                   | 0                   |  |

## Number of Johnston High School Parent Responses, by Response Option (Continued)