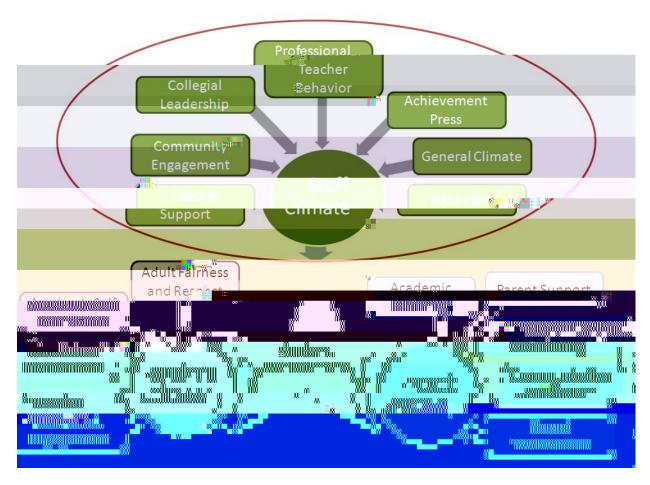


2009-2010 AISD Campus Staff Climate Survey Houston Elementary School

A healthy school climate is characterized by positive relationships among students, all campus staff, and the community. School climate is a key factor in several important outcomes including student achievement, reduced violence, higher morale, and faculty trust (Hoy, Smith, & Sweetland, 2002). More specifically, research in AISD indicates that staff climate survey results are related to student Texas Assessment of Knowledge and Skills (TAKS) performance in both math and reading (Bush-Richards, Cornetto, & Schmitt, 2008; Schmitt, 2006). The figure below represents how campus climate can facilitate student academic growth.

The image below displays factors that are known to be related to student academic growth. In this report, we focus on Staff Climate (circled in red), which has been measured with seven survey subscales: Teacher Support, Community Engagement, Collegial Leadership, Professional Teacher Behavior, Achievement Press, General Climate and Data Vision.





The graphs below depict Houston's staff climate ratings over time, as well staff climate ratings across all Elementary Schools in 2009-10. Scores over 3.0 are desirable, as indicated by the red dashed line in the graphs below. The first step in improving campus climate is to examine the score for each area (Figure 2).

For 2009-10, Houston staff rated **Collegial Leadership** the highest of all climate areas. Alternatively, Houston staff rated **Achievement Press** the lowest of all climate areas. In the appendix, you will find the individual items that make up **Collegial Leadership** and **Achievement Press**. Examine these items and consider possible areas for campus improvement. Make note of any item with an arrow, which indicates an average rating that is meaningfully higher or lower than that of the previous year. Discuss these areas of strength and challenge with staff, and note the ways in which initiatives on campus have addressed or could address these issues during the current or next school year.

Houston's highest subscale score on the 2009-10 staff climate survey was Collegial Leadership, which measures the extent to which principals treat teachers and staff with openness, egalitarianism, and friendliness and set clear expectations for performance. Collegial Leadership has been linked to student academic achievement.

Houston's lowest subscale score on the 2009-10 staff climate survey was Achievement Press, which measures the degree to which students, parents, teachers, and principals foster a climate of high academic rigor on their campuses. Achievement Press has been linked to student achievement and teacher engagement in AISD. For more research on achievement press and ways to improve your campus' ratings, please visit:

Figure 2. Campus Climate Subscales for Houston from 2007-08 through 2009-10


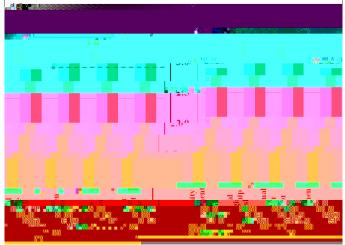


Figure 3. Campus Climate Subscales for Houston and all Elementary Schools, 2009-10



Note. The blue bars represent 2009-10 data for all Elementary Schools and the green bars represent 2009-10 data for Houston Elementary School.



APPENDIX

Community Engagement Subscale Items	Houston		All	
	2008-09	2009-10	Elementary Schools	
5. Our school makes an effort to inform the community about our goals and achievement.	3.3	3.2	3.2	
9. Our school is able to enlist community support when needed.	2.7	2.8	2.8	
20. Teachers feel pressure from the community.	2.6	2.9	3.0	
26. Select citizen groups are influential with the board.	2.2	2.6	2.6	
31. Community members attend meetings to stay informe about our school.	d 2.3	2.6	2.6	
38. Organized community groups (e.g. PTA, PTO) meet regularly to discuss school issues.	3.0	3.1	3.2	
39. School staff are responsive to the needs and concerns expressed by community members.	3.1	3.0	3.0	
Community Engagement subscale	2.8	2.9	2.9	

Note It is desirable to have a response of at least 3.0.

Collegial Leadership Subscale Items	Houston			All
	2007-08	2008-09	2009-10	Elementary Schools
2. The principal explores all sides of topics and admits that other opinions exist.	2.7	3.5	3.5	2.9
10. The principal puts suggestions made by	2.5	3.2	3.0	2.8
faculty into operation. 11. The principal treats all faculty members	2.7	3.5	3.4	2.9
as his or her equal. 16. The principal lets faculty know what is	2.9	3.7	3.6	3.3
expected of them.	2.)	3.7		
18. The principal is willing to make changes.	2.8	3.5	3.4	2.9
22. The principal maintains definite standards for performance.	2.9	3.6	3.6	3.3
35. The principal is friendly and	3.1	3.8	3.7	3.1
approachable. Collegial Leadership Subscale	2.8	3.5	3.5	3.0

Note It is desirable to have a response of at least 3.0.

APPENDIX

Achievement Press Subscale Items	2007-08	Houston 2008-09	2009-10	All Elementary Schools
3. The school sets high standards for academic performance.	3.2	3.4	3.4	3.5
6. Teachers in this school believe that their	3.2	3.4	3.3	3.4
students have the ability to achieve academically. 7. Parents exert pressure to maintain high	1.8	2.0	2.2	2.4
standards. 8. Academic achievement is recognized and	3.2	3.3	3.3	3.3
acknowledged by the school.13. Parents press for school improvement.15. Students in this school can achieve the goals	1.8 2.8	1.9 2.9	2.1 3.1	2.4
that have been set for them. 19. Students respect others who get good grades.	2.6	2.9	3.0	3.1 3.0
25. Students seek extra work so they can get good grades.		2.0	2.4	2.3
32. Students try hard to improve on previous	2.5	2.5	2.9	2.7
work. 34. The learning environment is orderly and				
serious. Achievement Press Subscale	2.9	3.0 2.8	3.1 2.9	3.1 2.9

Note It is desirable to have a response of at least 3.0.

Professional Teacher Behavior Subscale		Houston		All
Items	2007-08	2008-09	2009-10	Elementary Schools
4. Teachers help and support each other.	3.3	3.4	3.3	3.3
12. Teachers respect the professional	2.9	3.1	3.1	3.1
competence of their colleagues.				
14. The interactions between faculty	3.0	3.1	3.0	3.1
members are cooperative.				
17. Teachers in this school exercise	3.1	3.1	3.2	3.2
professional judgment.				
21. Teachers go the extra mile with their	3.3	3.3	3.5	3.4
students.				
23. Teachers provide strong social support	3.0	3.1	3.2	3.1
for colleagues.				
33. Teachers accomplish their jobs with	3.0	3.0	3.2	3.1
enthusiasm.				
36. Teachers show commitment to their	3.3	3.5	3.5	3.5
students.				
Professional Teacher Behavior Subscale	3.1	3.2	3.3	3.2

Note It is desirable to have a response of at least 3.0.

APPENDIX

General Climate Subscale Items		Houston		All Elementary
	2007-08	2008-09	2009-10	Schools
24. Campus staff are friendly to each other.	3.2	3.3	3.3	3.3
27. Campus staff exhibit pride in their affiliation with the school.	3.0	3.1	3.3	3.2
28. Campus staff are willing to go out of their way to help.	3.1	3.0	3.2	3.2
29. Campus staff accomplish their jobs with enthusiasm.	2.9	2.9	3.1	3.0
30. Campus staff are committed to their jobs.	3.2	3.3	3.2	3.3
37. The goals of my school are made clear.	3.1	3.5	3.4	3.3
General Climate Subscale	3.0	3.2	3.3	3.2

Note: It is desirable to have a response of at least 3.0.

To the best of your knowledge, how often do		Houston		All
the following events occur at your school?	2007-08	2008-09	2009-10	Elementary Schools
50. Student racial tension	1.1	0.8	0.8	0.9
51. Student bullying	1.8	1.7	1.8	1.8
52. Widespread disorder in classrooms	1.1	1.1	1.0	1.0
53. Student acts of disrespect for Teachers	1.7	1.6	1.6	1.7
54. Student acts of disrespect for Nonteaching	1.5	1.5	1.4	1.5
Professional or Administrative Staff				
55. Student acts of disrespect for Classified or	1.5	1.4	1.4	1.5
Support Staff				
56. Gang activities	1.0	0.9	0.8	0.5

Note: It is desirable to have a response of less than 2.0

How satisfied are you with the way	Hou	ston	All
your campus addresses:	2008-09	2009-10	Elementary Schools
57a. Student Behavior	3.0	3.0	3.1
57b. Classroom Management	3.2	3.2	3.3
57c. Common Area Management	3.2	3.1	3.2
Behavior Management Subscale	3.1	3.1	3.2

Note: It is desirable to have a response of at least 3.0.

REFERENCES

- Bush-Richards, A., Cornetto, K., & Schmitt, L (2008). Summary of 2005-2006 through 2007-2008 AISD staff climate survey results (Publication 07.23). Austin, TX: Austin Independent School District Department of Program Evaluation.
- Hoy, W. K., Smith, P. A., & Sweetland, S. R. (2002). The development of the organizational climate index for high schools: Its measure and relationship to faculty trust. The High School Journal, 86, 38-49.
- Schmitt, L. (2006). E-Team report: How does school climate related to academic achievement in AISD, and what can we learn from these relationships? (Publication 06.02). Austin, TX: Austin Independent School District Department of Program Evaluation.
- Schmitt, L., Cornetto, K., & Lamb, L. (2009). Austin ISD 2008-09 board level reports (No. 08.86, 08.87, 08.88). Austin, TX: Austin Independent School District
- Tschannen-Moran, M., Parish, J., & DiPaola, M. F. (2006). School climate: The interplay between interpersonal relationships and student achievement. Journal of School Leadership, 16, 386-415.

Austin Independent School District

Superintendent of Schools Meria Carstarphen, Ed.D.

Office of Accountability William Caritj, Ed.D.

Department of Program Evaluation Holly Williams, Ph.D.

Authors Lindsay M. Lamb, Ph.D. Lisa N. T. Schmitt, Ph.D.



Board of Trustees

Mark Williams, President
Vincent Torres, M.S., Vice President
Lori Moya, Secretary
Cheryl Bradley
Annette LoVoi, M.A.
Christine Brister
Robert Schneider
Karen Dulaney Smith
Sam Guzman