

RESULTS OF THE AISD HIGH SCHOOL EXIT SURVEY CLASSES OF 2003 TO 2006

CROCKETT HIGH SCHOOL

INTRODUCTION

The fourth annual Austin ISD High School Exit Survey was administered electronically to seniors in every AISD High School during the Spring of 2006. The results for the Class of 2006 are described below, along with a longitudinal summary of responses, where possible.

The district-wide response rate for the High School Exit Survey remained similar to that of previous years (Table 1). Surveys were received from 3,712 students (86.0%) in the Class of 2006.¹ The survey sample once again closely resembles the ethnic and gender distribution of the district's senior class, indicating that the results are representative of the entire senior class population.

Table 1. AISD High School Exit Survey Response Rates, Classes of 2003 to 2006

	Percentage of Enrolled Seniors Responding					
	Class of 2003	Class of 2004	Class of 2005	Class of 2006		
Crockett High School	67.4%	79.5%	76.9%	83.2%		

KEY FINDINGS FOR THE CLASS OF 2006

Postsecondary Intentions:

There was an increase of almost ten points over the previous year in the percentage of seniors who reported intentions to continue their education after high school graduation (84.0%). This is similar to results from a national study of seniors in 2004, which found that 87.3% of seniors planned to attend postsecondary schools (Ingels, Planty, & Bozick, 2005).

¹ Response rates are based on enrollment during the 6th six weeks reporting period. See Appendix A for more detail regarding survey respondents. Note: Due to enrollment of some Special Education students with severe cognitive disabilities, a 100% response rate is not expected.

The percentage of AISD students who reported planning to obtain a postsecondary degree decreased from 71.8% to 65.0%, while the percentage of students who reported planning to obtain a vocational certification increased from 11.1% to 20.6%. (Note: Students may intend to pursue both a postsecondary degree and a vocational certification.)

Over one third of all survey participants reported that their mothers had not pursued education beyond high school, compared to one quarter of 2004 seniors in a national study (Ingels et al., 2005).² More than one quarter of AISD seniors planning to attend postsecondary institutions will be the first person in their immediate family to do so. Students who did not repoOver one third of all sursa 5701 591 voca3iona.9601 Tm(32 0620 2 09 12 89

THE "ONE THING" STUDENTS WANT ADMINISTRATORS TO KNOW

Before taking the survey (Item 1), students were asked if there is "just ONE thing you'd especially want the administration of AISD to know." Themes from this open-ended comment section have been identified and summarized each year. While the comments from all four senior classes generally have been similar in content, seniors from the Class of 2006 raised a few unique issues. In addition to the common topics listed below, principals have been given comments from seniors on their campus that may contain additional themes you may use to identify opportunities for praise and areas for improvement.

Common Themes Expressed by Senior Classes Over the Years

Students continued to express a desire to be treated with respect and fairness by school staff, including administrators, office/attendance staff, hall monitors, security and parking lot personnel. Many felt that they were treated with suspicion and disrespect as a result of the behavior of other students. Students were also concerned that some rules (e.g., parking, dress code, off-campus lunch) were enforced inconsistently.

An overwhelming number of students expressed their appreciation for GEAR UP and Project ADVANCE, and many mentioned appreciation for the support of their college counselors. However, some students would have appreciated more opportunities to meet with counselors.

Students stressed the importance of learning about college requirements and the college application process earlier in their high school careers. Many students wished they had been told about the importance of good grades and rigorous coursework starting as early as middle school.

Students once again expressed dissatisfaction with the rigor of their coursework and the quality of teaching. While many students identified specific teachers who were especially helpful, comments indicate that a large number of seniors would have liked more challenging classes and better teachers overall.

Many students were unhappy with the dress co

At some schools, certain themes were very strong. For example, students at Johnston expressed frustration with the block scheduling and the lack of lockers; students at Bowie felt that the tardy table wa

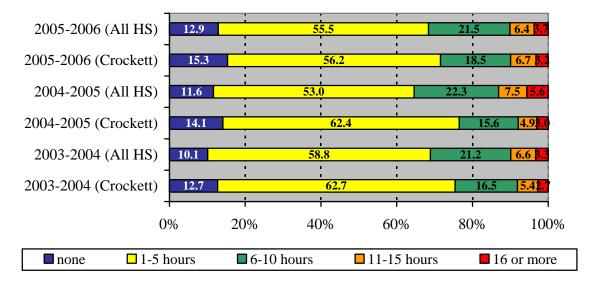
	Average Rating 2002-2003	Average Rating 2004-2005	Average Rating 2005-2006
tett HS	3.1	2.9	3.1
Schools	3.1	3.1	3.1
onses can range	from 1 (strongly disagree) to 4	(strongly agree).	

Item 5f. I have learned how to evaluate my own work and keep track of my progress.

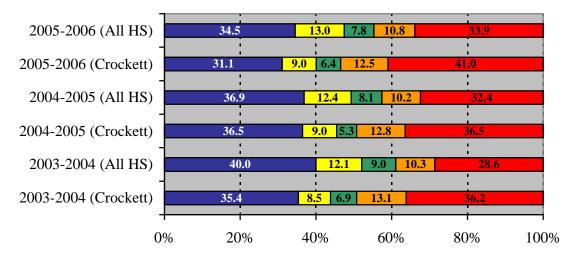
Item 5k. I received extra help early in the school year so that I could graduate on time.

<u>Item SK. Treetrea extra help early in the sen</u>	iooi yeur so mai i coula gi	addate on time.
Average Rating	Average Rating	Average Rating
2002-200		

Item 8. On average, during your senior year, approximately how many hours per week did you spend studying, doing research, or completing homework assignments OUTSIDE of class?



Item 9. During your senior year, approximately how many hours per week have you been employed?



Item 10a. How well did your high school help you to further develop knowledge and skills in the following areas?



Item 12. How often do you use a computer
--

Location or Activity	% Selecte	d "No Computer"	_ Avg. Scaled Response		
	All HS	Crockett	All HS	Crockett	
At home?	10.7%	12.1%	3.6	3.5	
At school?					

	2002-2003		2004	2004-2005		-2006
	All HS	Crockett	All HS	Crockett	All HS	Crockett
GEAR UP Staff	N/A		N/A		41.5%	46.5%
School Counselors	N/A		N/A		50.1%	48.4%
ADVANCE facilitators	N/A		N/A		40.4%	26.1%
AVID staff	N/A		N/A		4.2%	3.5%
Teachers	N/A		N/A		46.8%	54.8%
College recruiters	N/A		N/A		17.3%	17.5%
Parents & Family	N/A		N/A		60.0%	51.9%
Friends	N/A		N/A		43.4%	42.0%
Own research	N/	'A	N	/A	54.1%	56.7%

Item 14. Which of the following people helped you to prepare for the postsecondary application process?

Item 15. Who helped you tWho helped you tWho helped you tWho hec OTw tST in u **\$**arp7/GOOL%

	2003-2004		2004-2005		2005-2006	
	All HS	Crockett	All HS	Crockett	All HS	Crockett
GEAR UP Staff	N/A	0.0%	N/A	0.0%	25.9%	28.3%
School Counselors	16.1%	15.5%	15.8%	15.8%	8.9%	10.2%
ADVANCE facilitators	29.2%	33.7%	37.5%	35.7%	21.5%	15.9%
AVID staff	N/A	0.0%	N/A	0.0%	1.2%	1.0%
Teachers	4.7%	4.0%	4.2%	6.7%	4.2%	9.2%
College recruiters	5.9%	2.0%	4.6%	3.5%	3.0%	2.9%
Parents & Family	23.2%	21.4%		21.6%	16.5%	14.0%
Friends	3.6%	_				

Item 17. Who helped you the MOST in obtaining information about financial aid for postsecondary education (whether or not you applied)?

Item 18., 20., 22. How helpful were your Project ADVANCE Facilitator / College Advisor, GEAR UP staff, and school counselor in group meetings outside of class?



Item 19., 21. How helpful was your Project AD

Item 24. To what extent did your parents / family encourage you to participate in postsecondary education?

1	•	•	•	•	
		i			
	:		1	:	
		69.8			
-					
		72.8			
	1	L.	l.	•	
Т	1	1	1	1	

Item 28. How far in school did your mother go?	' Indicate your mother's highest level of
education.	

Education Level	All HS	Crockett
	2005-2006	2005-2006
Did not finish high school	16.7%	17.8%
Graduated from high school or earned a GED	20.2%	33.8%
Attended a 2-yr community/junior college or vocational/technical	7.9%	13.4%
school, but did not complete a degree	1.270	13.470
Graduated from a 2-yr community/junior college or	4.4%	4.5%
vocational/technical school		4.570
Attended a 4-yr college, but did not complete a degree	7.3%	6.1%
Graduated from college	19.3%	11.1%
Completed a Master's degree or equivalent	10.3%	3.8%
Completed a Ph.D., M.D., or other advanced professional degree	3.3%	1.6%
Don't Know or Does Not Apply	9.3%	8.0%

Item 29. Thinking back, at what time in your life did you start thinking about college as a possibility after high school?

Time	All HS 2005-2006	Crockett 2005-2006
As long as I can remember	39.6%	32.3%
When I was a child	13.0%	15.3%
In middle/junior high school	23.7%	24.6%
In high school	20.9%	25.6%
I've never thought about college as an option after high school.	2.9%	2.2%

Item 30-32. To which of the following have you submitted applications for post secondary education? (Check all that apply)

Submitted to	2003-04		2004-05		2005-06
	All HS	Crockett	All HS	Crockett	

Item 36.

Plans	In 7	Texas	Out o	f State
The second s	All HS	Crockett	All HS	Crockett
2-yr college	40.9%	47.5%	2.1%	2.6%
4-yr college	61.2%	62.3%	16.9%	10.6%
Business/technical/vocational school	14.9%	17.7%	2.5%	3.4%

Item 39. Which type of postsecondary institution are you planning to attend within the next year?

Note: Percentages are based on <u>all</u> students who plan to attend postsecondary institutions. Percentages will not sum to 100% due to multiple selections.

Item 40.	Will you or your	r family be borrowing	g a(001913.0 45511. 4 Tm 5(001(014815043 20707.6541.4 Tm 5 0
		<i>J</i>	

Item 42. If you are not planning to pursue postsecondary education at this time, do you intend to pursue it at a later time?

APPENDIX A: RESPONSE RATE AND RESPONDENT DEMOGRAPHICS

Response Rates and Demographics of 2005-2006 AISD High School Exit Survey Participants

	# of		Response	Ethnici	ty of Respo	ndents	Gender of Respondents
Campus	Seniors	Number	Rate	African			
	Enrolled*			Am.	Hispanic	White	

APPENDIX B: RELEVANCE TO AISD HIGH SCHOOL REDESIGN INITIATIVE

Relevancy

For the first time, students were asked to rate the relevance of their high school coursework to their life. Responses indicate that students felt slightly more positive than neutral about the relevance of their high school coursework. Ratings for high school preparation for college and career goals, postsecondary application process, and obtaining financial aid remained equal to those reported by the previous class. Open-ended comments include many expressions of appreciation to school staff for the amount and quality of assistance provided. However, many students expressed a desire for less traditional teaching strategies.

Results

Exit Survey responses indicate that a higher percentage of seniors from the Class of 2006 intend to pursue postsecondary education than ever before. More students report application and acceptance to all types of postsecondary institutions. Many students (20.9%) report that they did not think about college as a possibility until they were already in high school. This underscores the need to enhance college preparation and information dissemination at the elementary and middle school levels.

About one quarter of seniors reported that GEAR UP staff helped them the most in preparing for the postsecondary application and financial aid processes. ADVANCE staff also were helpful to students during the financial aid process. Still, over 14% of seniors report that it was difficult or very difficult for them and their parents to understand the process of financial aid.

Open-ended comments suggest that students would like to receive information and assistance with the college application process earlier in their high school or middle school careers.

APPENDIX C: 2005-2006 HIGH SCHOOL EXIT SURVEY


Survey A	Authentication
Student ID:	
DOB:	
Submit	

A Items marked with a star are required items. Students must provide a response to these items.



We want to know abo							uwing <mark>quest</mark> Salata Sistem	
							CREAT OF ST	
rac yausiahan i a	SCHARA SCHARA		64713141)	2,2 64	energi (134	erwer linger o	ar ete galireñez	ar n
	6	elect One		-				
	4) How	many	lifferer	t high	schools ha	ve you atter	nded?	
	-					•		
E) Diagon indicate whethe		aa wish				n contain abr	ut the fellowin	
Please indicate whether statements.	r you agi	ee with,	aisag	ree wit	n, or are u	ncertain abo	but the following	ng
		C+-	onaly			Strongly	Don't	
			ongly gree	Agree	Disagree	Disagree	Know/Not Applicable	
This school is a safe pl	lace to lea	irn.	c	o	0	¢	0	
The students at this so along with each other.			o	o	с	c	c	
The rules of this school implemented fairly.	ol are		c	O	с	с	c	
The adults at this cobo	ne opiniou	n Is of Stud	ents.	····	- Second	e	<u> </u>	-
			·	-	- Pry Solitions	නෙ පැවැදිවර හා (r 化乙基 计优势	- 6
				-	ierstand.		<u> </u>	
work and keep track of my ess.	Ċ	C	C		C	C		
achers kept me informed t how I was doing in my es.	¢	0	¢		0	0		
achers expected me to do quality work.	c	o	c		0	¢		
		allenging			1913	ovees were n	idetant sile	
<u>,</u>		y high scl		ursewor	k has	6	c c	
O		en releva				C	0 0	
<u>^</u>	_L.	hevisse	ovte <u>s</u> ,bi	elo ead	.in the			. :
graduate on time.						ardian vaar	sentes and	

e are some activities you participate in at school and others that you We know ther
outside of school. Please tell us more about your activities. participate in
t affiliated with your
nt affiliated with your
A
🗆 Spores
Speech/Debate
Other
managina
year the and the and the and the second s
Contantized sports activities (not related to school)
Arts/Music/Performance activities (not related to school)
The sector in the sector in the sector is th
Environmental projects/activities (e.g., recycling, clean-up campaigns, tree planting)
argaeisations; □ Helping my family by providing routine care for family members
ສະຫະພາກເຮັດໄພຊາດ <u>000 ສະ</u> ນະມະຫາສຳຮຽກງານເປັນຮູ້ກ່າວເພື່ອງເຮັດພາກຄາວ <u>ສະຫະມີສະຫະມານສະຫະ</u> ພາກສານ ແລະ ແລະ ແລະ ສຳຮະດີ ສະແລງ ເຫັນ ເປັນເປັນ ເຫັນ ເຫັນ ເຫັນ ເຫັນ ເຫັນ ເຫັນ ເຫັນ ເຫ
aves? sucying, deling research, or contriving horsework axagements Guildelan of
O None. I never worked on schoolwork outside of class.
C 1-5 hours per week
C 6-10 hours per week C 11-15 hours per week
Uli-ib nours per week
Automaty reside rectanges ware to have a submer a submer support concertion of the provident of the submer of the
Gillere, I have not been employed
ି None. I have not been employed.
G 6-10 hours per week
C 11-15 hours per week
Class to the second to the sec



12) How often do you use a computer...

1			est totale	Less than . News no	Once or			
at home?		0	0	с	C	c		
at school?		Ő	¢	C	0	C		
earches)?	C	C	0	o	o			
t a friend's house?	Ő	Ċ.	0	0	o			
t another place?	Ö	Ó	0	C	o			
0 0			comn	teopotent nunities (blo ls, etc.)?	ogs, discussion	Ō	C	
			to che	<u>ckyour.e.</u>	mail.cessunt2		<u></u>	
Previous Page	Next Pag	1					7.3	

<u>. S. Harden and Anne</u>	an landar	Res Cor	testisa®21		o de Taxones de La consta	<u></u>	
					Very well	Somewhat well	Not well
How well did.	.vour.couns	elor(s) adv	ise voulin ni	lanning vour -2:x11	58.7408067.08757		v. P
meet your	0	0		How	well did your h ଜୁଟାଙ୍କର careera	igh school stai 308/s?	ff prepare you to
1230 Service and an	3 ·	3	3 ·		applica	Crośwszawaw/ Lomprocess?	ienthe assissme
t obtaisistgalimansiallaid for rot-yaut.applicatj.4	ອ່	9	Ð				e/were=you=abou fon (twkether or
l you to prepare for the po	ostseconda	ar <u>y a</u> pplica	ation		14) Which of process?	the following) people helped
					GEAR	-UP staff	
Advisor						staff	acilitator/College
					Colle	ge Recruiters	
						its/Family/Rela	atives
					E Frien		
						wn independer	it research
and the manufacture of the	(systeece)	YA YABB	CERTIFICATION & CO		<u></u>	<u> </u>	ल्लाहरूच प्रत्य सत्त
					~		EAD UD stoff
						School Counse	
llege Advisor							ICE Facilitator/Co
						C Teachers	
							iliege Recruiters
latives							arents/Family/Re
						\odot Fr	riends
nt research						ОМ	y own independe
16) Which of the follo		le helned	<u>xou obtain</u>				
					1587 US 20	0.00 20000 00	10 10 10 10 10 10 10 10 10 10 10 10 10 1
				_			
					SEAR UP and School Counse	ors	
							College Advisor
					AVID staff		conege Advisor
					Teachers		
College Decruit			rege neces .	e s			
			water Espeith	Mysikale taas			
			Friends				

My own independent research

லாலியில் கரியில் எரியில் என்னிலி இ<u>ருக்குகள் குறைக்கும் குறைக்கும்</u> இன்று குறையில் இருக்குகள் குறுக்குகள் குறுக்குக பிடியாக கலைக்கு பிருக்குகள் கூலை குறைக்கு குறைக்கு குறுக்குகள் காண்டியில் காண்டு காண்டின் குறுக்கு நிறைகள் குறுக பிடியாக கலைக்கு பிருக்குகள் கூலை குறைக்கு குறைக்கு காண்டியாக கலைக்குகள் குறைக்குகள் குறையில் பிருக்குகள் குறுக்க

O GEAR UP staff

C School Counselors

			33 ⁰⁴ 5 4		'वदी (आतंत्र्यः)	Regencia	2. P		
			AVID staf	1					
			C Teachers C College R	ocruitore					
	or is;≊eono i		O Darente/E		lative				
© Friends	6. 1 și mont								
O My gwo in	denendent-/	ses easch							
-							_		
	িজনে বিজ্ঞান	Contraction of	100.000	+h#12.26				0.444.0.2	520226
	extings?		and a film over the			and the spin state			
			ार्ष <i>ः २</i> . जित		೧೮೯೪	ិនភាពនេះមិន		<u>८ २०</u> व छ ्या	- kies
			maaaliin	un el	nevi přita) :	ital pitak	· m	នាល់ចាត់	ha
	insBsist	usday	3		ø	3	-	÷	-
	in s-an	an antakk	~		~	~			
<u></u>	ni dava		0			0		0	<u></u>
	ð	0	0			101,5382			3
					103-1				
Facilitator/Colle	ge Advisor	with the top	lowing			low helpf csses?=	ui was-ye	ar eroje	et Al
Trans Sa									N/A:
	9997	ana ang tang tang tang tang tang tang ta	- Neteral	nerat.	i 58	oritti≕ i	ne orini		
College							_		
Search/Selection Process		O	Ô	Ó		3	C		
PIOCESS				-					
	6	0	0	Ó	(3	C		
Admissions Process	2								
Admissions Process Financial Aid Proces	-	0	0	o		3	C		
	ss	0	0	0		5 5	0		

D) How helpful was your GEAR UP staff in the following types of meetings?

	N/A - did not meet like this	Very helpful	Somewhat helpful	Not very helpful	Not at all helpful	
		inciv:céa:iy				
e' Gass		In a group out	side.	in s		
In class	æ	9	9	٢	۲	

2

21) How helpful was your GEAR UP staff with the following processes?

		ı	N/A - did not meet about this	Very helpful	Somewhat helpful	Not very helpful	Not at all helpful	
· . .	College					<u> </u>		e
0	c	с		Proces	sions Process	(0	0
0	C	c			ial Aid Process	(0	0
ol couns	selor in the foll	owing types		-	<u></u>			ns your scho
۱ - did nr	nt Verv	Somewhat	Not verv	Not at al				N/7

ante in posterondari	24) To v
CAM DATA PATT	
O A great de	
O Not very O Not very O Not at all	-
s involved in the following sch	ool=related thi
~~~ <u>~~</u>	<u></u>
	G Somewha G Not-very G Not at all

to understand the process of financial aid

0 0 0 0

TERMERATION IN A MARKADOM & AND INFO (S.

26) How easy it has it been for you and your parents

Attending school activities or meetings

O Very easy

C Easy

0

- C Somewhat easy, somewhat difficult
- O Difficult

C Very difficult

#### 27) Did your parents/family attend a college or financial aid event on your campus?

O Yes

C No

O I don't know

# 29) Thinking back, at what time in your life did you start thinking about college as a possibility after high school?

- C As long as I can remember
- O When I was a child
- C In middle/junior high school
- In high school

٦

П Пля <u>minimites แต่สงส่งราชการสู่จรายสารสุดชาติสงส์สุดชาติสงส์สุดชาติสงส์สุดชาติสงส์สารสารสุด เป็นสุดชาติสงส์สุดชาติสงส์สุดชาติสงส์สุดชาติสงส์สุดชาติสงส์สุดชาติสงส์สุดชาติสงส์สารสารสุดชาติสงส์สุดชาติสงส์สุด</u>

<i>want to know about your postsecondary planning process. The following stions will help us to understand how you prepared for college.</i>	We v

☆

☆

☆

 $\hfill\square$  Ordered and submitted a transcript to a postsecondary institution

#### We know you may be waiting to hear from some schools, but please answer the best you can.

-s hnetth ก	school or college for a business , tash
incation.	certificate/cert
llege or university for a postsecondary degree.	C Attend a co
	O Other.
TOCHERSE - MARCE - MARCE - MARCE	62%

### If you selected "Other" for item 37 above, skip to item 41 on the next page.

## Austin ISD High School Exit Survey

38) Are you the first person in your immediate family to attend college?

⊙ Yes ⊙ No

39) Which twos of postagendary institution are neurolagoing to attend within the part year?

	In Texas Out of State.
in a service of file space age	
zr millene	4-
Business, technical (trade), or vocational scho	<u>al</u>
40) Will you or your family be borrowing any m	oney for your postsecondary education?
C Yes, Definitely	
O Yes, Probably	
C Maybe	
O Probably not	
C-D-fabric ast	o in-Francini
	S Dent-Knew
	- Desvious/Desser

If yoskintend to attend postsecondary education within the next year (you did NOT select "Other" on item 37), skip to item 43.

_

J ,

41) If you are not planning to pursue postsecond	arv education at this time, what are your primary
and the second of the second s	
	ing the second
	🗖 සිංචිමානයා ලංකාය මොට්ට්රාන
	🔲 Discert Hilder was sourced and participated
	🗕 Stanicerficent scores-scenic digin ensugla
336349 WHEEKO	Ebrillion animity prepared to p
	🔲 (Klasare), fingenera, sko, ustrateaans, ingeneral?
2 17 1 (12) 12 (2) (2) (2) (2) (2) (2) (2) (2) (2) (2	🗖 kampi in see seen in lan taataa sataa ayilgayyyaa a

Everyone should answer number 43 below.

A31 Haxe VO	<u>u.turned 18 ye</u>	12	The survey of the second se		· · · ·
	-	-			⊖Yes ⊖No
		N	ios, nego	29%	Dimer's see 2

If y

© Yes			
C No			
	Laurent Street Lauren		

_

46) Have you voted in any school board, city, county, state, or national election?

Everyone should answer items 47 and 48 below. Comments for item 47 may be written on the back of th

APPENDIX D: 2005-2006 HIGH SCHOOL EXIT SURVEY RANKINGS