			All
	3.27	3.38	3.33
	3.01	3.11	3.04
	3.29	3.58	3.60

If the average score for your campus has increased in a particular area, please consider campus policies and practices that may be responsible for these improvement

Scores for your campus this year should be examined relative to the scores for all schools at your level. If your school's average score for a dimension or subscale is lower than the average for all schools at your level, individual item responses will help you to identify areas for targeted improvement efforts. Alternatively, if your school's average score for this year is higher than the average for all schools at your level, individual item responses will provide more detailed information regarding specific areas of strength to help you identify successful strategies.

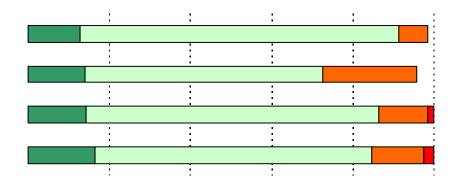
Behavioral Expectations I tems	S Brentwood Brent		Brentwood	All Elementary Schools
	04-05	05-06	06-07	06-07
9. Everyone knows what the school rules are.	3.23	3.17	3.30	3.36
12. My teachers always make sure that students follow the rules.	3.37	3.35	3.79	3.82
13. My classmates know there are consequences for breaking the rules.	3.27	3.31	3.59	3.58
Behavioral Expectations Average	3.28	3.29	3.58	3.60

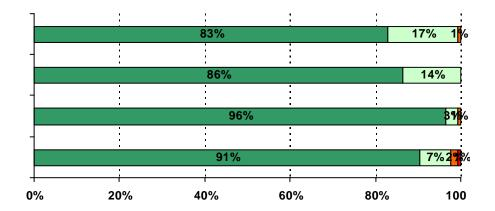
School Safety and Cleanliness Items	Safety and Cleanliness Items Brentwood Brentwood			
	04-05	05-06	06-07	06-07
15. I feel safe at my school.	3.60	3.72	3.69	3.53
16. This school is clean.	3.33	3.36	3.33	3.34
17. I feel safe on the school property.	3.46	3.61	3.71	3.52
School Safety and Cleanliness Average	3.43	3.56	3.54	3.46

		All 482.1
3.4	19 3.2	27 3.31
3.5	53 3.2	26 3.27
3.6	67 3.6	68 3.55

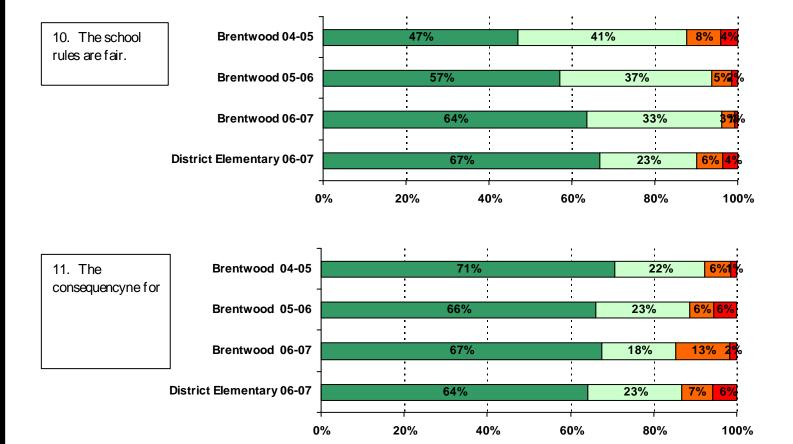
Adult Fairness and Respect Items	Brentwood	Brentwood	Brentwood	All Elementary Schools
	04-05	05-06	06-07	06-07
4. Teachers at this school care about their students.	3.82	3.86	3.96	3.88
5. Adults at this school listen to student ideas and opinions	3.37	3.44	3.67	3.49
6. Adults at this school treat all students fairly.	3.50	3.50	3.76	3.59
7. The staff in the front office show respect to students.	3.59	3.70	3.85	3.81
10. The school rules are fair.	3.31	3.49	3.59	3.53
11. The consequences for breaking school rules are the same for everyone.	3.62	3.49	3.51	3.45
39. I get the grades I deserve on my class work.	3.57	3.59	3.77	
Adult Fairness and Respect Average	3.55	3.59	3.72	3.63

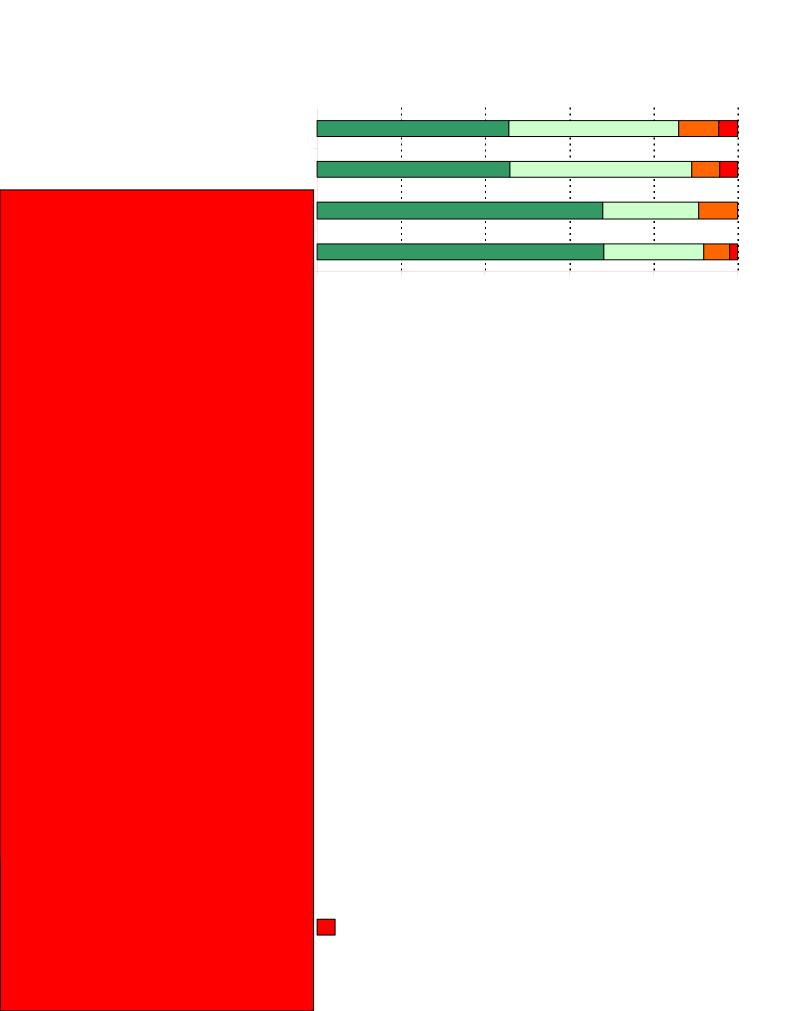
Academic Self-Confidence I tems	Brentwood Brentwood		Brentwood	All Elementary Schools
	04-05	05-06	06-07	06-07
22. I can listen well and understand the thoughts and feelings of other students.	3.39	3.51	3.38	3.34
23. I can explain my thoughts and feelings clearly in discussions.	3.43	3.49	3.28	3.11
24. I can explain my thoughts and feelings clearly in writing.	3.39	3.58	3.34	3.20
32. I can reach the goals I set for myself.			3.47	3.48
33. I can work well in groups.	3.46	3.49	3.40	3.43
25. I feel/felt well prepared for TAKS.	3.51	3.61	3.65	3.57
30. My teachers show me how to know if my work is good.	3.54	3.53	3.80	3.64
Academic Self-Confidence Average	3.43	3.54	3.54	3.44




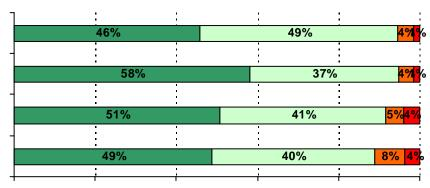


<u> </u>			 ! !
	62%		
4			! i !
1			<u> </u>
1	•		
† :			! i
		87%	
:	•		
!			
		86%	11%
-			i i

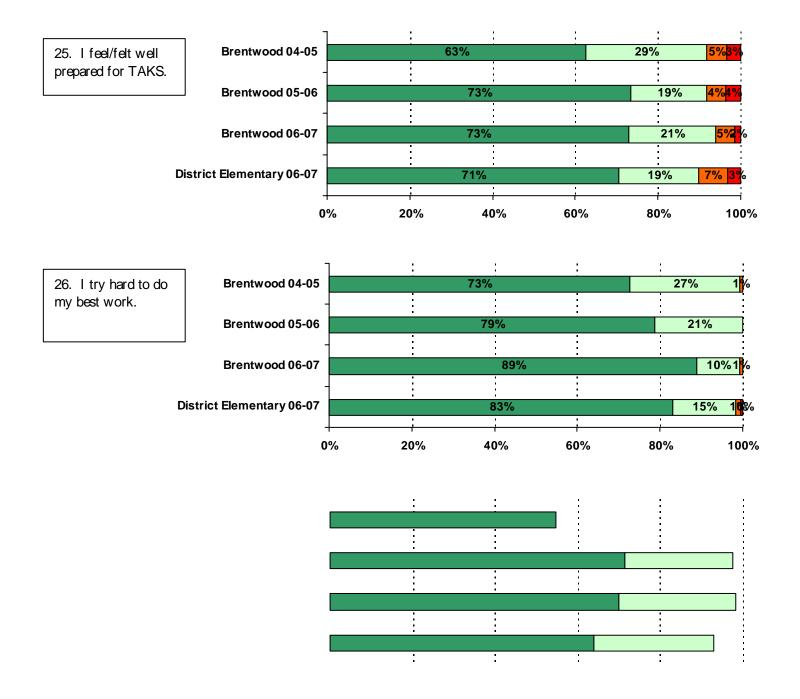


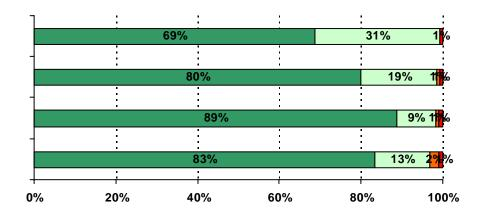






2%





	55%	:	<u> </u>	35%	5%	5%
-		1 1 1		! ! !		
	60%			34%		4% <mark>4</mark> %
+	:	:	•	:		į
	46%		38%		12%	4%
-	:	! !	:	:		:
	47%		39%		10%	
	i		;	-		

