
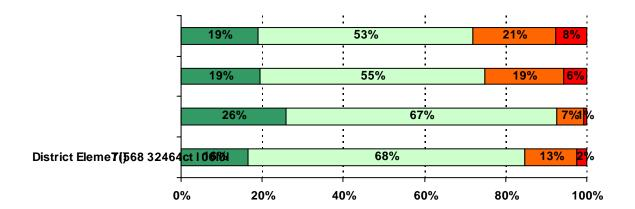
Subscale	Blanton	Blanton	Blanton	All Elementary Schools
	04-05	05-06	06-07	06-07
Behavioral Environment	3.18	3.14	3.49	3.33
Peer Behavior	2.88	2.92	3.22	3.04
Behavioral Expectations	3.27	3.19	3.71	3.60
School Safety and Cleanliness	3.42	3.35	3.66	3.46
Adult/Student Interactions	3.47	3.47	3.72	3.57
Teacher Support and Engagement	3.47	3.51	3.73	3.48
Adult Fairness and Respect	3.46	3.44	3.73	3.63
		3.48	3.65	3.52
Academic Standards				



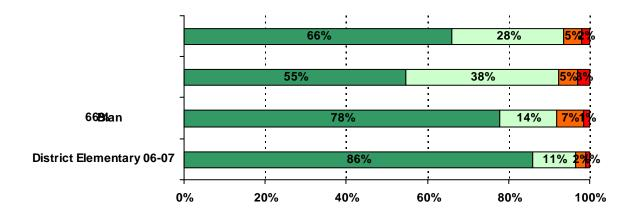
	Blanton	Blanton	Blanton	All Elementary Schools
	3.22	3.29	3.44	3.36
12. My teachers always make sure that students follow the rules.	3.37	3.24	3.89	3.82
	3.27	3.01	3.73	3.58

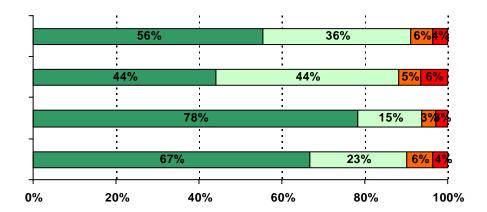
			All Elementary
	3.54	3.55	3.31
	3.43	3.59	3.27
	3.53	3.81	3.55

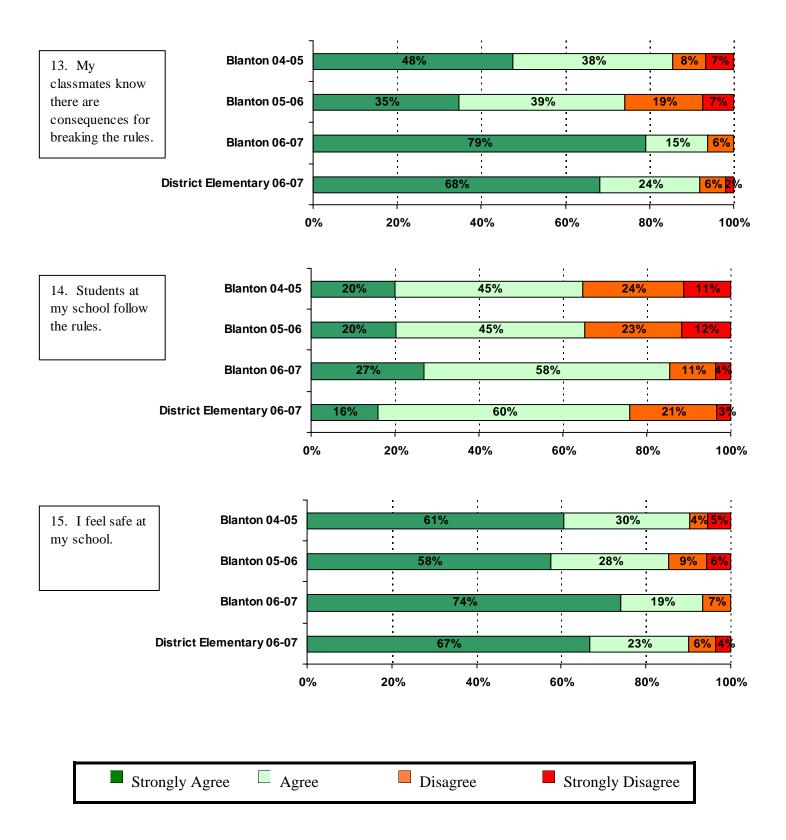
Academic Self-Confidence Items	Blanton	Blanton	Blanton	All Elementary Schools
	04-05	05-06	06-07	06-07
22. I can listen well and understand the thoughts and feelings of other students.	3.55	3.50	3.34	3.34
23. I can explain my thoughts and feelings clearly in discussions.	3.36	3.32	3.31	3.11
24. I can explain my thoughts and feelings clearly in writing.	3.37	3.34	3.33	3.20
32. I can reach the goals I set for myself.			3.71	3.48
33. I can work well in groups.	3.49	3.42	3.57	3.43
25. I feel/felt well prepared for TAKS.	3.57	3.48	3.67	3.57
30. My teachers show me how to know if my work is good.	3.48	3.54	3.80	3.64
34. I can tell if my work is good.	3.25	3.21	3.47	3.36
35. I know how I'm doing in school.	3.44	3.42	3.59	3.46
26. I try hard to do my best work.	3.72	3.64	3.91	3.81
29. I feel successful in my schoolwork.	3.52	3.48		
Academic Self-Confidence Average	3.46	3.42	3.59	3.44



٦	1 1	! !	• •	! !	:
	80	)%		19%	076
4	1 1 1	1 1 1	1 1	! ! !	<del></del> :
	78'	%	•	18%	2%
	;	<del>/0</del> :		1070	<del>1 40/</del> 0
1	! !	! !		ı I	
		93%	•		7%1%
-				! !	
	·	91%	<del>-</del>		7%2 <mark>%</mark>
	!		i		







٦	1 1	1 1	•		1	
	55%					
4	· · ·	! ! !	:	,		
-	i i	1 1 1				1 1
	66%		-			
-	1 1 1	1 1 1	•	,		
	51%		•	36%		
1		i i	i			

