2005-2006 AISD Parent Survey Results



Blackshear Elementary School

The following report contains the results of the 2005-2006 AISD Parent Survey for your campus and all AISD schools at your level. The first section of this report provides a comparison of the campus demographics and the demographics reported by parents who responded to the survey from your campus. The next section describes the percentages of parents selecting specific responses for each survey item, and the final section indicates the actual number of parents who selected each response option. Campus survey results should be examined for areas of strength and opportunities for improvement. Results for all AISD schools at your level and results for your campus from 2004-2005 are presented to provide a reference for comparison.

How many parents responded to the survey in 2004-2005 and 2005-2006, and how does this compare to the number of students in the population each year?

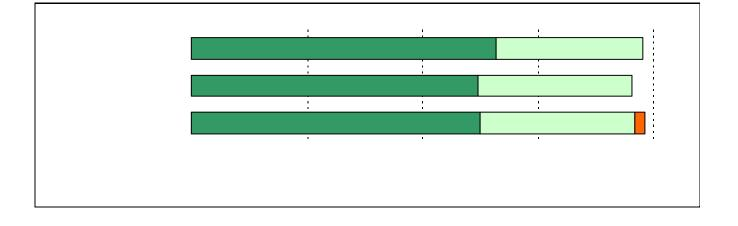
-		•		
	Campus	District EL	District MS	District HS
# of Parents Responding in 2004-2005	45	12,137	2,007	2,700
# of Students in 2004-2005	309	43,566	15,705	19,976
Ratio of Parent Respondents to Students, 2004-2005	14.6%	27.8%	12.8%	13.5%
# of Parents Responding in 2005-2006	76	10,900	1,801	2,085
# of Students in 2005-2006	301	44,827	15,624	20,081
Ratio of Parent Respondents to Students, 2005-2006	25.2%	24.3%	11.5%	10.4%


Note: The ratio of parent respondents to students is listed above as a percentage for ease of interpretation; however, it is the number of parents who responded per 100 students enrolled.

What did parents report as their child's ethnicity, and how does this compare to the ethnic distribution of the student population?

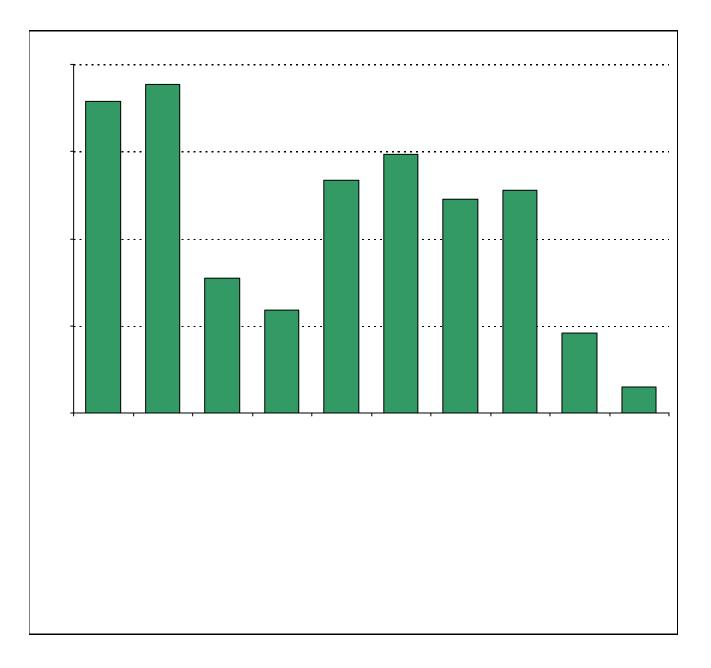
Ethnicity	% of Students, as Reported by Campus Parent Respondents	% of Students in Campus Population		
African American	19.0%	28.2%		
Asian	0.0%	0.0%		
Hispanic	77.8%	71.8%		
Native American	1.6%	0.0%		
White	1.6%	0.0%		

USING THE RESULTS OF THE AISD P





Required



Item Response Details

		Strongly Agree	Agree	Disagree	Strongly Disagree	Don't Know/NA
3a.	n = 71	38	27	0	3	3
3b.	n = 66	29	26	1	4	6
3c.	n = 66	29	27	0	3	7
3d.	n = 67	40	18	2	0	7
3e.	n = 71	45	20	1	2	3
5a.	n = 67	27	28	1	4	7
5b.	n = 64	24	26	1	2	11
5c.	n = 66	23	25	3	2	13
5d.	n = 68	32	22	3	1	10

Number of Blackshear Elementary School Parent Responses, by Response Option

11a.	n = 65	34	24	1	5	1
11b.	n = 66	35	23	2	5	1
11c.	n = 66	32	27	1	5	1
11d.	n = 64	28	26	1	6	3
11e.	n = 62	27	28	1	4	2
11f.	n = 64	30	28	1	5	0
11i.	n = 53	26	18	1	3	5
12a.	n = 65	31	25	1	2	6
12b.	n = 62	27	24	2	3	6
12c.	n = 62	27	25	2	4	4
12d.	n = 65	35	23	0	3	4
13a.	n = 67	36	22	2	5	2
13b.	n = 63	29	19	2	6	7
13c.	n = 63	30	19	2	9	3
13d.	n = 60	28	23	2	5	2
13e.	n = 65	38	21	1	4	1