Dimension and Subscale	Becker	Becker	Becker	All Elementary Schools	
	03-04	04-05	05-06	05-06	
Behavioral Environment	3.18	2.99	3.17	3.04	
Peer Behavior	2.90	2.49	2.83	2.79	
Behavioral Expectations	3.26	3.30	3.42	3.13	
School Safety and Cleanliness	3.42	3.33	3.37	3.27	
Adult/Student Interactions					

First, examine your campus scores for changes over time. Green upward-facing arrows indicate a statistically meaningful increase in average score from the previous year, red downward-facing arrows indicate a statistically meaningful decrease from the previous year. It is particularly important to examine the individual item responses on the following pages for any subscales with meaningful changes from year to year. If you do not see any arrows, changes in your school's dimension or subscale scores may not represent meaningful differences from year.

If the average score for your campus has increased in a particular area, please consider campus policies and practices that may be responsible for these improvements. Conversely, if the average score has decreased, please examine any changes on your campus that may account for these declines and consider possible strategies for improvement. Page 6 contains more information about ways to improve school climate.

Scores for your campus this year should be examined relative to the scores for all schools at your level. If your school's average score for a dimension or subscale is lower than the average for all schools at your level, individual item responses will help you to identify areas for targeted improvement efforts. Alternatively, if your school's average score for this year is higher than the average for all schools at your level, individual item responses will provide more detailed information regarding specific areas of strength to help you identify successful strategies.

The following pages contain response averages for each survey item, grouped by subscale. More detailed information regarding the percentage of students selecting each response option may be found in the Appendix at the end of this report.

	Becker	Becker	Becker	All Elementary Schools
	2.82	2.34	2.71	2.74
2. Students at my school respect other students who are different than they are.	2.95	2.46	2.89	2.87
3. I am happy with the way students treat me at	3.11	2.68	3.05	2.98
	2.69	2.31	2.72	2.54

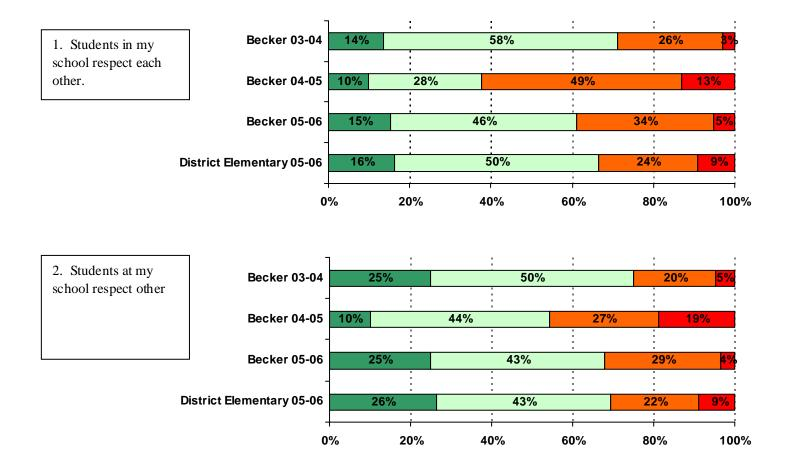
Behavioral Expectations Items	Becker	Becker	Becker	All Elementary Schools
	03-04	04-05	05-06	05-06
9. Everyone knows what the school rules are.	3.28	3.25	3.34	3.11
12. The school rules are strictly enforced.	3.17	3.40	3.47	3.24
13. If a school rule is broken, students know what kind of punishment will follow.	3.40	3.36	3.40	3.08
Behavioral Expectations Average	3.26	3.30	3.42	3.13

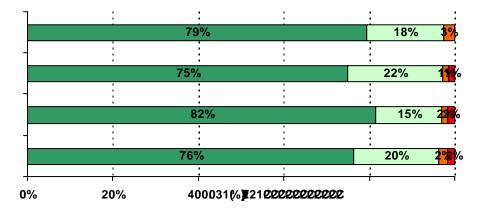
School Safety and Cleanliness Items	Becker 03-04	Becker 04-05	Becker 05-06	All Elementary Schools 05-06
15. I feel safe at my school.	3.45	3.33	3.54	3.38
16. This school is clean.	3.43	3.40	3.20	3.13
17. I feel safe on the school property.	3.51	3.30	3.38	3.35
School Safety and Cleanliness Average	3.42			

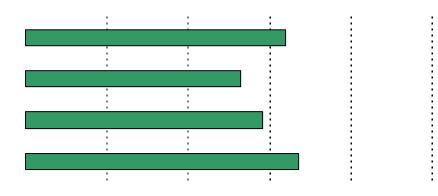
	Becker	Becker	Becker	All Elementary Schools
18. Teachers give rewards or prais2(h)-714hf70w prai	s2(h)- 37.5% hf70	w3he2 ßh4-1 714he	4171)31,65 4h4;	54(p25323)76gsr7g(4hr.009
31. Teachers give rewards or praise for good work.	3.61	3.46	3.54	3.33
27. My teachers are excited about what they teach.	3.71	3.62	3.73	3.41

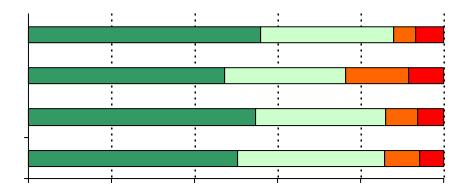
	Becker	Becker	Becker	All Elementary Schools
	3.77	3.71	3.77	3.71
5. Adults at this school listen to student ideas and	3.44	3.45	3.44	3.31
	3.29	3.28	3.35	3.28

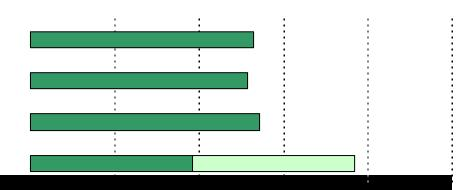
Academic Self-Confidence Items	Becker	Becker	Becker	All Elementary Schools
	03-04	04-05	05-06	05-06
22. I have learned how to listen better so I can understand the ideas of other students.	3.56	3.52	3.48	3.41
23. I have learned how to explain my ideas more clearly to others in discussions.	3.48	3.36	3.44	3.29
24. I have learned how to explain my ideas in writing more clearly.	3.55	3.46	3.44	3.34
32. I have learned to reach the goals I set for myself.			3.61	3.43
	3.64	3.36	3.49	
	3.63		3.56	
	3.63		3.66	
Academic Self-Confidence Average	3.57	3.48	B.5 1	3.39

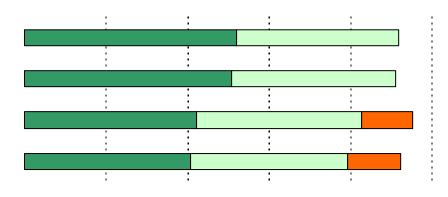












٦					
_					
	· · · · ·		•		
_					
	•	91%	<u>.</u>	1	
_					
	8	2%			
1					

