

Department of Program Evaluation

Publication Number 07.87 February 2009 Marshall W. Garland, M.A. Cinda Christian, Ph.D. Reetu Naik, M.A.

RESULTS OF THE 2008 STUDENT SUBSTANCE USE AND SAFETY SURVEY AKINS HIGH SCHOOL

Description of Survey

The federal Title IV Safe and Drug Free Schools and Communities grant requires annual needs assessment and evaluation of substance use and safety issues. Consequently, each year, a self-report student survey of substance use and school safety is administered to a random, representative sample of AISD students. The survey is used to track student knowledge, attitudes, and self-reported behavior over time. In the Spring of 2008 a sample of 8,436 students in grades 6-12 submitted valid responses to the district's annual survey of substance use and safety issues, yielding a response rate of 73%. Selected item results are attached. These results should be shared with your Positive Behavior Support (PBS) team, the Campus Advisory Council, and others involved in campus safety planning efforts for your school.

How should sample data be interpreted?

When it is not feasible to survey an entire population, samples are used instead. However, when a sample is used to make inferences about a population the results must be interpreted with caution. For example, although 87% of a sample may select a particular survey response, this does not necessarily mean 87% of the entire population feels the same way. To interpret the sample data cautiously, we have used the following information to construct an interval that describes the range within which the result for your campus population is likely to fall:

Population size: In this case, the number of students at your campus.

Sample size: In this case, the number of survey respondents from your campus.

Desired level of confidence: In this case, 95%.

The 95% confidence interval is comm

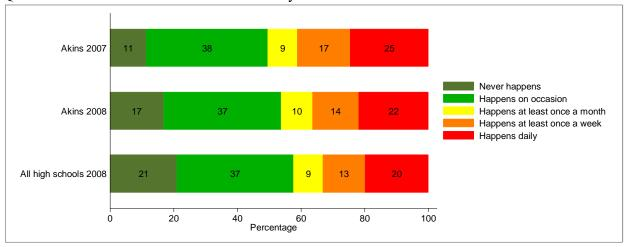
Austin ISD Student Substance Use and Safety Survey Result

Q48: During this school year, have you brought any of the following items to school?

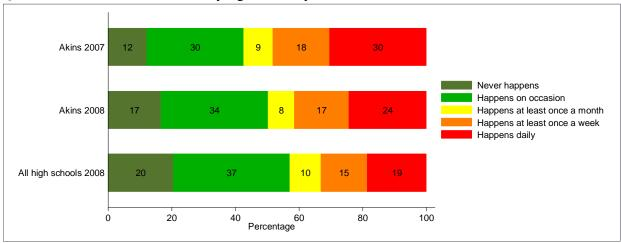
Akins 2008 Percentage point change from 2007

SCHOOL SAFETY ITEMS

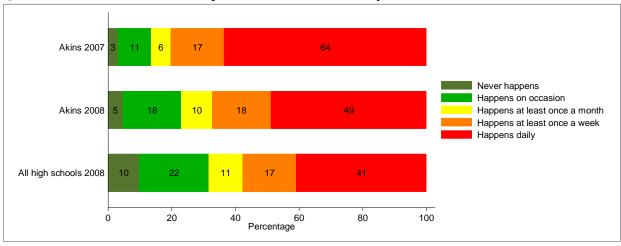
Q14: How often does racial tension occur at your school?



Q15: How often does student bullying occur at your school?



Q16: How often do acts of disrespect for teachers occur at your school?



Q17: How often do gang activities occur at your school?



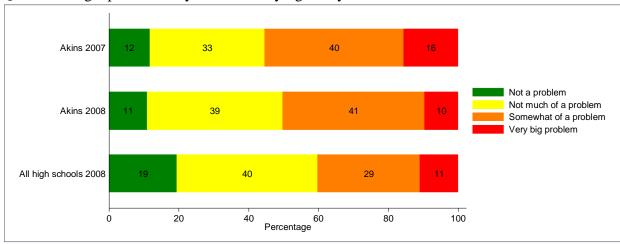
220: How often does your teacher have to interrupt class to deal with student misbehavior?					
	n does your teach	n does your teacher have to intern	n does your teacher have to interrupt class to deal	n does your teacher have to interrupt class to deal with student mi	

Q10: During this school year, have you experienced any of the following types of bullying at school?

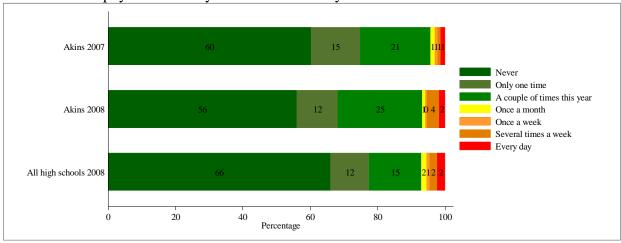
	Akins 2008	Percentage point change from 2007	All high schools 2008
Verbal	36%	-9	28%
Social	32%	7	25%
Racial or ethnic harassment	27%	10	13%
Physical	20%	8	13%
Sexual harassment	16%	6	13%
Intimidation	13%	7	9%
Written	9%	3	7%
None	46%	0	54%

Note. Percentages may sum to more than 100% because respondents were allowed to choose multiple items. Differences between years should be interpreted with caution due to changes in the structure of the question between 2006-2007 and 2007-2008

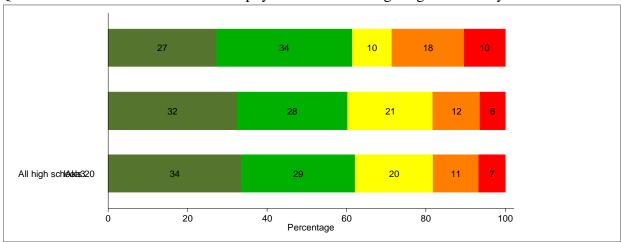
Q11: How big a problem do you think bullying is at your school?



Q9: During this school year, how often have you or your close friends been physically harmed or threatened with physical harm by another student at your school?

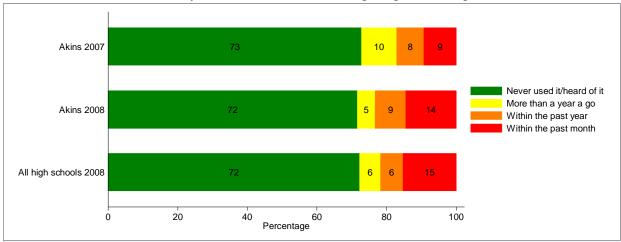


Q13: Are school rules about verbal or physical assaults or fighting enforced by school staff?

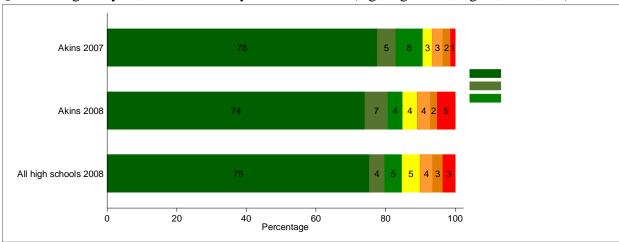


SUBSTANCE USE ITEMS

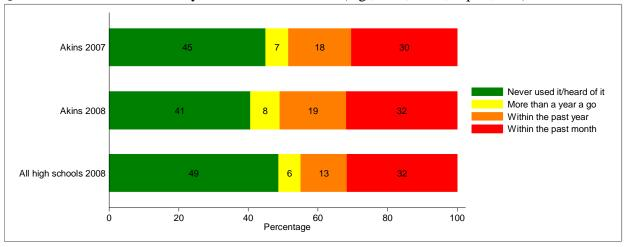
Q24: What is the most recent you have used Tobacco (e.g., cigarettes, cigars, chew, etc)?



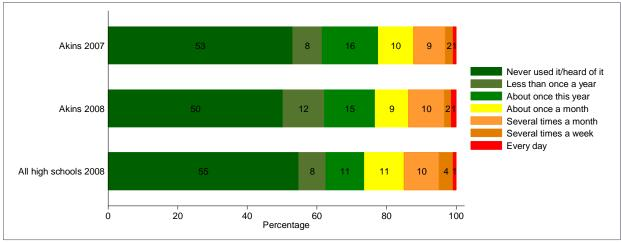
Q39: During this year, how often did you use Tobacco (e.g., cigarettes, cigars, chew, etc)?



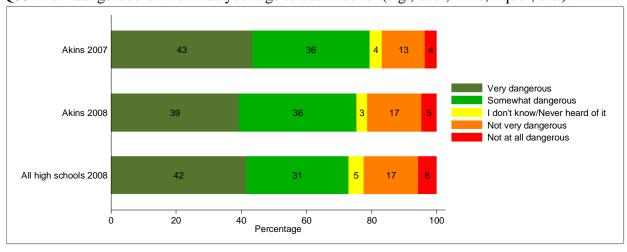
Q25: What is the most recent you have used Alcohol (e.g., beer, wine, liquor, etc.)?



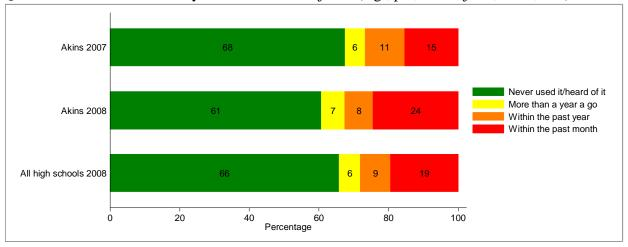
Q40: During this year, how often did you use Alcohol (e.g., beer, wine, liquor, etc.)?



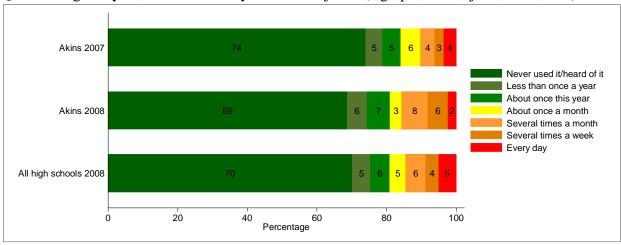
Q53: How dangerous is it for kids your age to use Alcohol (e.g., beer, wine, liquor, etc.)?



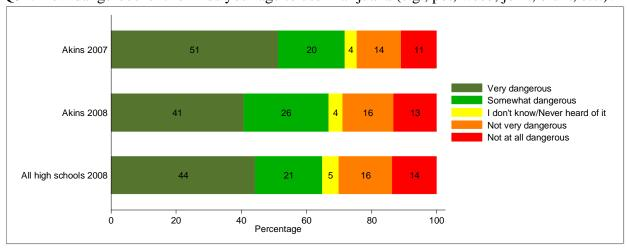
Q26: What is the most recent you have used Marijuana (e.g., pot, weed, joint, blunt, etc.)?



Q41: During this year, how often did you use Marijuana (e.g., pot, weed, joint, blunt, etc.)?



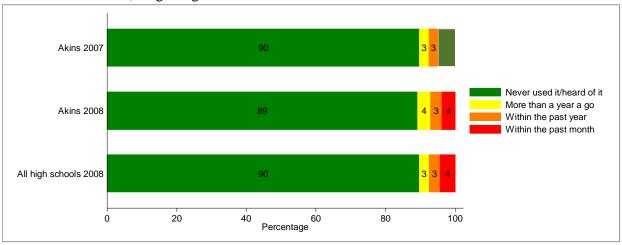
Q54: How dangerous is it for kids your age to use Marijuana (e.g., pot, weed, joint, blunt, etc.)?




Department of Program Evaluation Austin Independent School District

Q27: What is the most recent you have used Inhalants (things you might sniff, such as glue, paint, gasoline, white out, etc.)?

Q28: What is the most recent you have used Over the Counter Medication (e.g., triple Cs, DXM, skittles, or Coricidin) to get high?



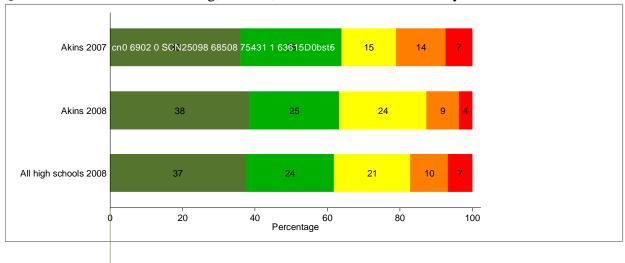
Q43: During this year, how often did you use Over the Counter Medication (e.g., triple Cs, DXM, skittles, or Coricidin) to get high?



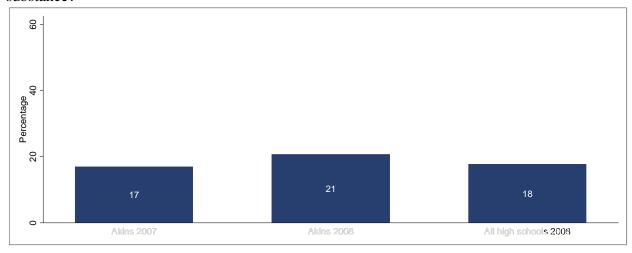
Department of Program Evaluation Austin Independent School District

Q29: What is the most recent you have used Prescription Drugs (e.g., Codeine cough syrup, purple

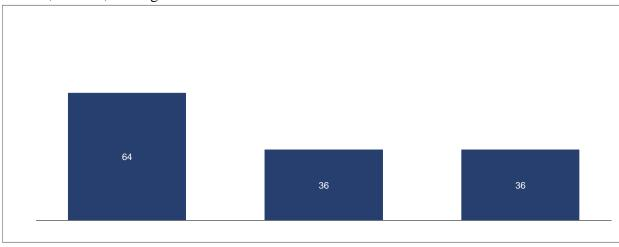
Q12: Are school rules about drug, alcohol, and tobacco use enforced by school staff?



Q38: During this school year, have you attended any class while high, stoned, or drunk on any substance?



Q50: Within the past year, has your parent/guardian talked with you about the dangers of tobacco, alcohol, or drug use?



AUSTIN INDEPENDENT SCHOOL DISTRICT

SUPERINTENDENT OF SCHOOLS

Pascal D. Forgione, Jr., Ph.D.

OFFICE OF ACCOUNTABILITY

Anne Ware, Ph.D.

DEPARTMENT OF PROGRAM EVALUATION

Holly Williams, Ph.D.

AUTHOR

Marshall Garland, M.A. Cinda Christian, Ph.D. Reetu Naik, M.A.



BOARD OF TRUSTEES

Mark Williams, President
Vincent Torres, M.S., Vice President
Lori Moya, Secretary
Cheryl Bradley
Annette LoVoi, M.A.
Christine Brister
Robert Schneider
Karen Dulaney Smith
Sam Guzman

Publication Number 07.87 February 2009