
2022-23 Texas Academic Performance Report (TAPR)

District Name: AUSTIN ISD

Campus Name: GUERRERO THOMPSON

Campus Number: 227901186

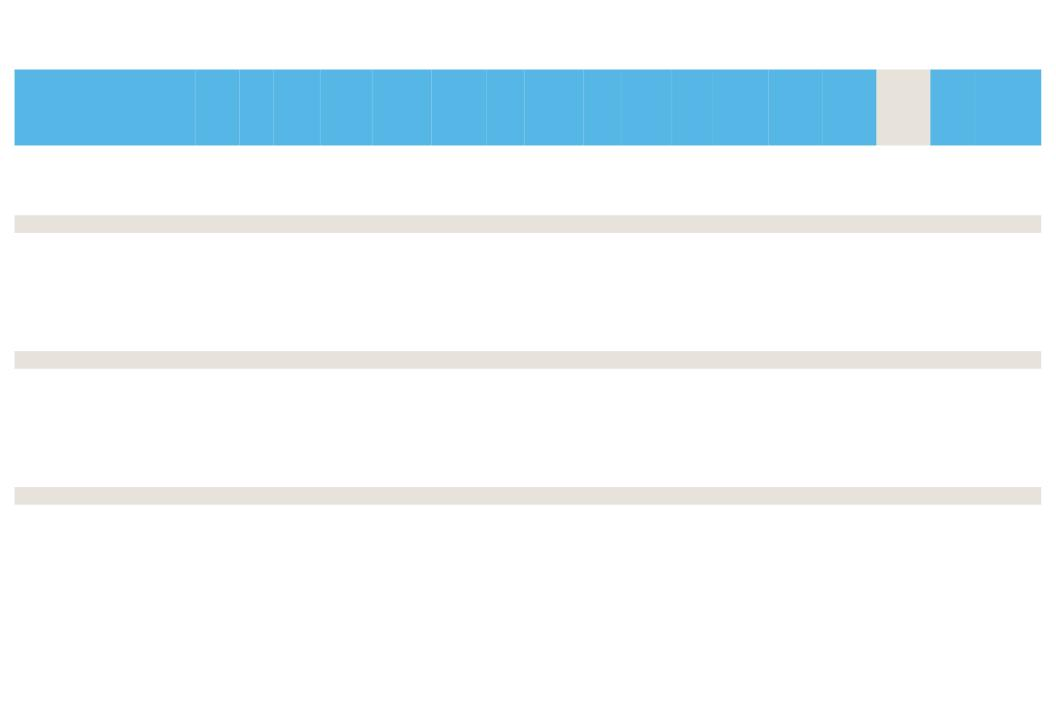


Texas Education Agency 2022-23 STAAR Performance (TAPR) GUERRERO THOMPSON (227901186) - AUSTIN ISD - TRAVIS COUNTY

GUERRERO I HOMPSON (22/90/100) - AUSTIN ISD - TRAVIS COUNTY	
School Year State District Campus American Hispanic White	

Texas Education Agency 2022-23 STAAR Performance (TAPR) GUERRERO THOMPSON (227901186) - AUSTIN ISD - TRAVIS COUNTY

	School Year		District	Campus	African American	Hispanic		American Indian		Pacific Islander		Ed	Ed	Continu- ously Enrolled	ously	Econ	EB €EL (Current & Monitored)
At Approaches Grade Level or Above	2023	81%	81%	85%	*	87%	*	-	*	-	*	73%	*				



Texas Education Agency 2022-23 Progress (TAPR) GUERRERO THOMPSON (227901186) - AUSTIN ISD - TRAVIS COUNTY



Texas Education Agency
2022-23 Bilingual Education/English as a Second Language (Current EB Students/EL) (TAPR)
GUERRERO THOMPSON (227901186) - AUSTIN ISD - TRAVIS COUNTY

S	School Year	State	District							

Texas Education Agency

2022-23 STAAR Participation (TAPR) 0.R940 3 0528-486.0 48 589 8 6014 anti-BriDAge of by 0 d GUERRERO THOMPSON (227901186) - AUSTIN ISD - TRAVIS COUNTY

					`										
	State D	District (Campus	African American	Hispanic	White	American Indian	A s ian	Pacific Islander	Two or More Races	Special Ed (Current)	Special Ed (Former)	Continu- ously Enrolled	Non- Continu- ously Enrolled	

Texas Education Agency 2022-23 STAAR Participation (TAPR) GUERRERO THOMPSON (227901186) - AUSTIN ISD - TRAVIS COUNTY

	State	District	Campus	African American	Hispanic	White	American Indian		Pacific Islander			Ed	ously	Non- Continu- ously Enrolled	Econ	EB €EL (Current & Monitored)
Not Included in Accountability: Other Exclusions	1%	1%	5%	*	5%	*	-	*	-	-	0%	-	0%	13%	5%	5%
Not Tested	2%	4%	2%	*	2%	*	-	*	-	-	0%	-	0%	4%	2%	2%
Absent	1%	4%	2%	*	2%	*	-	*	-	-	0%	-	0%	4%	2%	2%
Other	0%	0%	0%	*	0%	*	-	*	-	-	0%	-	0%	0%	0%	0%

^{*} Indicates results are masked due to small numbers to protect student confidentiality.

⁻ Indicates there are no students in the group.

Texas Education Agency 2022-23 Graduation Profile (TAPR) GUERRERO THOMPSON (227901186) - AUSTIN ISD - TRAVIS COUNTY

Count Percent Count Count Graduates€(2021-22 Annual Graduates) Total Graduates 4 605 368 686		Count	Campus	District	State
,	Grad		reicent	Count	Count
	Total Graduates	datest(2021-22 Affidat Graduates)		4 605	368 686

Texas Education Agency 2022-23 College, Career, and Military Readiness (CCMR) (TAPR) GUERRERO THOMPSON (227901186) - AUSTIN ISD - TRAVIS COUNTY

There is no data for this campus.

Texas Education Agency 2022-23 CCMR-Related Indicators (TAPR) GUERRERO THOMPSON (227901186) - AUSTIN ISD - TRAVIS COUNTY

There is no data for this campus.


Texas Education Agency 2022-23 Other Postsecondary Indicators (TAPR) GUERRERO THOMPSON (227901186) - AUSTIN ISD - TRAVIS COUNTY

There is no data for this campus.

Texas Education Agency 2022-23 Student Information (TAPR) GUERRERO THOMPSON (227901186) - AUSTIN ISD - TRAVIS COUNTY

		Membership				Enrollment			
		Car	npus			Car	npus		
	Student Information	Count	Percent	District	State	Count	Percent	District	State
Grade 12					Grade	e 12			
	Total Students	560	100.0%	73,198	5,504,150	562	100.0%	73,384	5,518,432
	Students by Grade:								
	Early Childhood Education	3	0.5%	0.3%	0.3%	3	0.5%	0.3%	0.5%
	Pre-Kindergarten	104	18.6%	5.6%	4.4%	104	18.5%	5.7%	4.4%
	Pre-Kindergarten: 3-year Old	35	6.3%	1.3%	0.7%	35	6.2%	1.4%	0.7%
	Pre-Kindergarten: 4-year Old	69	12.3%	4.3%	3.7%	69	12.3%	4.4%	3.7%
	Kindergarten	87	15.5%	7.2%	6.7%	88	15.7%	7.2%	6.7%
	Grade 1	70	12.5%	7.7%	7.2%	71	12.6%	7.7%	7.2%
	Grade 2	86	15.4%	7.8%	7.2%	86	15.3%	7.8%	7.2%
	Grade 3	77	13.8%	7.4%	7.2%	77	13.7%	7.4%	7.1%
	Grade 4	66	11.8%	7.3%	7.2%	66	11.7%	7.2%	7.1%
	Grade 5	67	12.0%	7.2%	7.2%	67	11.9%	7.1%	7.2%
	Grade 6	0	0.0%	6.8%	7.3%	0	0.0%	6.8%	7.2%
	Grade 7	0	0.0%	6.7%	7.4%	0	0.0%	6.7%	7.4%
	Grade 8	0	0.0%	7.0%	7.7%	0	0.0%	6.9%	7.7%
	Grade 9	0	0.0%	7.9%	8.7%	0	0.0%	7.9%	8.7%
	Grade 10	0	0.0%	7.8%	7.9%	0	0.0%	7.8%	7.9%
	Grade 11	0	0.0%	6.9%	7.0%	0	0.0%	6.9%	7.0%
Gradedt2tade 12Grad@ade	12 Grade 12 de 12	0	0.0%	6.5%	6.6%	0.			

Texas Education Agency 2022-23 Student Information (TAPR) GUERRERO THOMPSON (227901186) - AUSTIN ISD - TRAVIS COUNTY



Texas Education Agency 2022-23 Staff Information (TAPR) GUERRERO THOMPSON (227901186) - AUSTIN ISD - TRAVIS COUNTY

	Campus	
Staff Information	Count/Average Percent District Sta	ate
Number of Students per Teacher	17.6 n/a 16.5	14.8

Staff Information	Campus	District	State	
Experience of Campus Leadership:				.411 1 j []0 d 0 J 0 j 141.98 427.82 (d 11 1 j []0 d 0 J 0 j 141.98 427.82 4:56:7206:1 8:08:56:08:94rg;08: 1 8:0
Average Years Experience of Principals	4.0	440.641pa1J.64 5 p4a	ls wit7.1 j0 d 1 49t9	044563420631B085550894rg080B(
Average Years Experience of Principals wit7.1 j0 d 1 49t94.56	4206.1			

Texas Education Agency 2022-23 Staff Information (TAPR) GUERRERO THOMPSON (227901186) - AUSTIN ISD - TRAVIS COUNTY

- Indicates there is no data for the item.
- * Indicates results are masked due to small numbers.
- ** When only one student disability or assessment group is masked, then the second smallest student disability or assessment group is masked regardless of size.

 n/a Indicates data reporting is not applicable for this group.
- ? Indicates that the data for this item were statistically improbable or were reported outside a reasonable range.

Link to: PEIMS Financial Standard Reports 2021-22 Financial Actual Report (To open link in a new window, press the "Ctrl" key and click on the link.)