2022-23 Texas Academic Performance Report (TAPR)


District Name: AUSTIN ISD

Campus Name: DAVIS EL

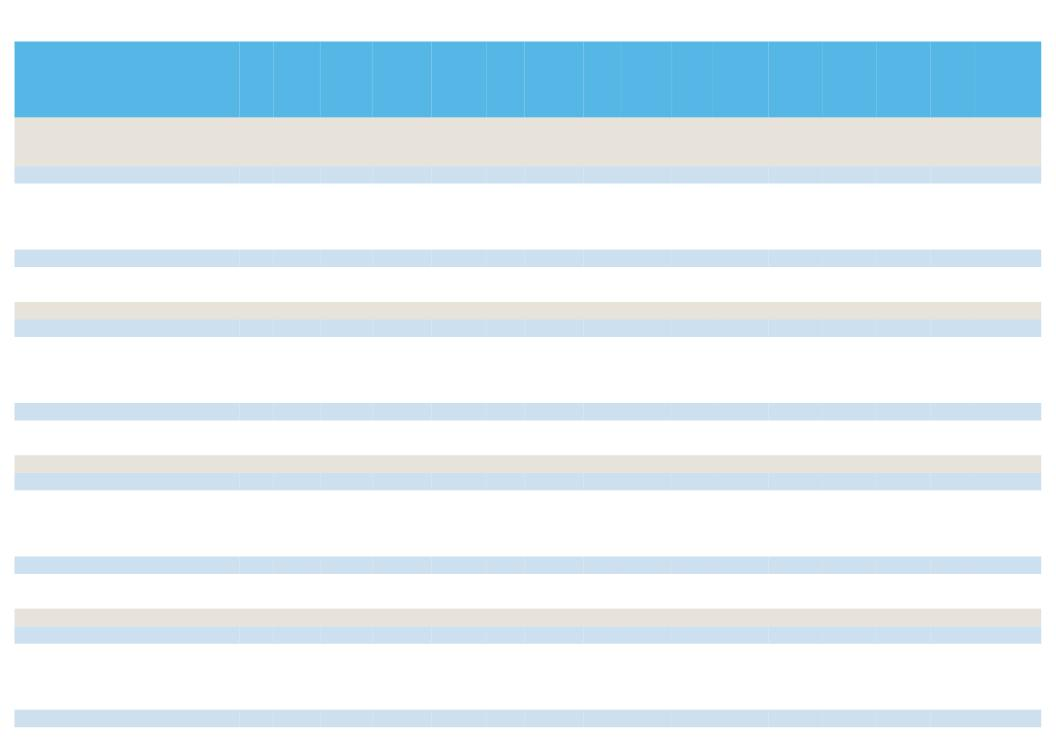
Campus Number: 227901179



Texas Education Agency



Texas Education Agency





Texas Education Agency 2022-23 STAAR Participation (TAPR) DAVIS EL (227901179) - AUSTIN ISD - TRAVIS COUNTY

	State	District	Campus	African American	Hispanic	White	American Indian		Pacific Islander	Ed	Ed	ously	Non- Continu- ously Enrolled	Econ	EB €EL (Current & Monitored)
Not Included in Accountability: Other Exclusions	1%	1%	0%	*	0%	0%	-	0%	-						

Texas Education Agency 2022-23 Graduation Profile (TAPR) DAVIS EL (227901179) - AUSTIN ISD - TRAVIS COUNTY

	Campus Count	Campus Percent		State Count
Graduates€(2021-22 Annual Gradu			000	334.11
Total Graduates	-	-	4,605	368,686
By Ethnicity:				
African American	-	-	306	45,227
Hispanic	-	-	2,336	191,125
White	-	-	1,567	103,171
American Indian	-	-	7	1,159
Asian	-	-	228	18,794
Pacific Islander	-	-	5	569
Two or More Races	-	-	156	8,641
By Graduation Type:				
Minimum H.S. Program	-	-	1	433
Recommended H.S. Program/Distinguished Achievement Program	-	-	1	134
Foundation H.S. Program (No Endorsement)	-	-	475	51,023
Foundation H.S. Program (Endorsement)	-	-	84	14,179
Foundation H.S. Program (DLA)	-	-	4,044	302,917
Special Education Graduates	-	-	471	32,447
Economically Disadvantaged Graduates	-	-	1,881	194,571
Emergent Bilingual (EB)/English Learner (EL) Graduates	-	-	644	40,398
At-Risk Graduates	-	-	1,743	

Texas Education Agency 2022-23 College, Career, and Military Readiness (CCMR) (TAPR) DAVIS EL (227901179) - AUSTIN ISD - TRAVIS COUNTY

There is no data for this campus.

Texas Education Agency 2022-23 CCMR-Related Indicators (TAPR) DAVIS EL (227901179) - AUSTIN ISD - TRAVIS COUNTY

There is no data for this campus.

Texas Education Agency 2022-23 Other Postsecondary Indicators (TAPR) DAVIS EL (227901179) - AUSTIN ISD - TRAVIS COUNTY


There is no data for this campus.

Texas Education Agency 2022-23 Student Information (TAPR) DAVIS EL (227901179) - AUSTIN ISD - TRAVIS COUNTY

		Mem	bership)	Enrollment			
	Car	npus			Car	Campus		
Student Information	Count	Percent	District	State	Count	Percent	District	State
Total Students	650	100.0%	73 108	5,504,150	651	100.0%	73 384	5,518,432
Students by Grade:	030	100.076	75,190	3,304,130	031	100.076	75,504	3,310,432
Early Childhood Education	8	1.2%	0.3%	0.3%	8	1.2%	0.3%	0.5%
Pre-Kindergarten	51	7.8%	5.6%	4.4%	-	8.0%	5.7%	4.4%
Pre-Kindergarten: 3-year Old	0	0.0%	1.3%	0.7%		0.0%	1.4%	0.7%
Pre-Kindergarten: 4-year Old	51	7.8%	4.3%	3.7%		8.0%	4.4%	3.7%
Kindergarten	108	16.6%	7.2%	6.7%	108	16.6%	7.2%	6.7%
Grade 1	103	15.8%	7.7%	7.2%	103	15.8%	7.7%	7.2%
Grade 2	93	14.3%	7.8%	7.2%	93	14.3%	7.8%	7.2%
Grade 3	106	16.3%	7.4%	7.2%	106	16.3%	7.4%	7.1%
Grade 4	96	14.8%	7.3%	7.2%	96	14.7%	7.2%	7.1%
Grade 5	85	13.1%	7.2%	7.2%	85	13.1%	7.1%	7.2%
Grade 6	0	0.0%	6.8%	7.3%	0	0.0%	6.8%	7.2%
Grade 7	0	0.0%	6.7%	7.4%	0	0.0%	6.7%	7.4%
Grade 8	0	0.0%	7.0%	7.7%	0	0.0%	6.9%	7.7%
Grade 9	0	0.0%	7.9%	8.7%	0	0.0%	7.9%	8.7%
Grade 10	0	0.0%	7.8%	7.9%	0	0.0%	7.8%	7.9%
Grade 11	0	0.0%	6.9%	7.0%	0	0.0%	6.9%	7.0%
Grade 12	0	0.0%	6.5%	6.6%	0	0.0%	6.5%	6.6%
Ethnic Distribution:								
African American	41	6.3%	6.1%	12.8%	41	6.3%	6.1%	12.8%
Hispanic	161	24.8%	54.1%	53.0%				

Texas Education Agency 2022-23 Student Information (TAPR)

DAVIS EL (227901179) - AUSTIN ISD - TRAVIS COUNTY



Texas Education Agency 2022-23 Staff Information (TAPR) DAVIS EL (227901179) - AUSTIN ISD - TRAVIS COUNTY

	Campus			
Staff Information	Count/Average	Percent	District	State
Total Staff	57.0	100.0%	100.0%	100.0%
Professional Staff:	43.0	75.4%	61.5%	64.1%
Teachers	39.0	68.4%	48.3%	48.7%
Professional Support	2.0	3.5%	9.4%	10.9%
Campus Administration (School Leadership)	2.0	3.5%	3.3%	3.3%
Educational Aides:	14.0	24.6%	11.3%	11.3%
Librarians and Counselors (Headcount):				
Full-time Librarians	1.0	n/a	76.0	4,258.0
Part-time Librarians	0.0	n/a	26.0	646.0
Full-time Counselors	1.0	n/a	184.0	13,815.0
Part-time Counselors	0.0	n/a	7.0	1,240.0
Total Minority Staff:	10.0	17.5%	60.0%	53.2%
Teachers by Ethnicity:				
African American	0.0	0.0%		

Texas Education Agency 2022-23 Staff Information (TAPR) DAVIS EL (227901179) - AUSTIN ISD - TRAVIS COUNTY

	Campus			
Staff Information	Count/Average	Percent	District	State
Number of Students per Teacher	16.7	n/a	16.5	14.8

Staff Information	Campus	District	State					
Experience of Campus Leadership:								
Average Years Experience of Principals	11.0	5.4	6.1					
Average Years Experience of Principals with District	11.0	5.1	5.3					
Average Years Experience of Assistant Principals	2.0	5.0	5.2					
Average Years Experience of Assistant Principals with District	2.0	4.4	4.4					
Average Years Experience of Teachers:	11.6	10.8	11.0					
Average Years Experience of Teachers with District:	9.0	8.4	6.9					
Average Teacher Salary by Years of Experience (regular duties only):								
Beginning Teachers	\$52,277	\$52,804	\$53,300					
1-5 Years Experience	\$54,807	\$55,611	\$56,516					
6-10 Years Experience	\$58,179	\$58,286	\$59,732					
11-20 Years Experience	\$58,605	\$59,544	\$63,389					
21-30 Years Experience	\$61,005	\$63,581	\$67,876					
Over 30 Years Experience	\$77,357	\$72,794	\$72,560					
Average Actual Salaries (regular duties only):								
Teachers	\$58,004	\$58,510	\$60,717					
Professional Support	\$60,644	\$75,879	\$72,022					
Campus Administration (School Leadership)	\$89,803	\$90,917	\$85,167					
Instructional Staff Percent:	n/a	61.6%	65.1%					
Contracted Instructional Staff (not incl. above):	0.0	0.0	2,105.4					

	Campus					
Program Information	Count	Percent	District	State		
Teachers by Program (population served):						
Bilingual/ESL Education	0.0	0.0%	21.1%	5.9%		
Career and Technical Education	0.0	0.0%	4.3%	5.4%		
Compensatory Education	0.0	0.0%	0.2%	3.2%		
Gifted and Talented Education	0.0	0.0%	0.0%	1.7%		
Regular Education	38.0	97.4%	54.6%	70.6%		
Special Education	1.0	2.6%	10.4%	9.7%		
Other	0.0	0.0%	9.5%	3.5%		

Texas Education Agency 2022-23 Staff Information (TAPR) DAVIS EL (227901179) - AUSTIN ISD - TRAVIS COUNTY

- Indicates there is no data for the item.
- * Indicates results are masked due to small numbers.
- ** When only one student disability or assessment group is masked, then the second smallest student disability or assessment group is masked regardless of size.

 n/a Indicates data reporting is not applicable for this group.
- ? Indicates that the data for this item were statistically improbable or were reported outside a reasonable range.

Link to: PEIMS Financial Standard Reports 2021-22 Financial Actual Report (To open link in a new window, press the "Ctrl" key and click on the link.)