2022-23 Texas Academic Performance Report (TAPR)


District Name: AUSTIN ISD

Campus Name: WIDEN EL

Campus Number: 227901175



Texas Education Agency 2022-23 STAAR Performance (TAPR) WIDEN EL (227901175) - AUSTIN ISD - TRAVIS COUNTY




Texas Education Agency 2022-23 Bilingual Education/English as a Second Language (Current EB Students/EL) (TAPR) WIDEN EL (227901175) - AUSTIN ISD - TRAVIS COUNTY

															EB/EL			Monitored
					Total	BE-Trans				ALP		ESL		ALP	with		Total	&
	School		51		Bilingual					Bilingual					Parental		EB/EL	Former
	Year	State	District	Campus	Education	Exit	Late Exit	Two-Way	One-Way	(Exception)	ESL	Based	Pull-Out	(Waiver)	Denial	EB/EL	(Current)	EB/EL
All Grades ELA/Reading	2023	35%	28%	22%	24%	-	-	-	24%	-	*	*	-	-	-	24%	21%	-
All Grades Mathematics	2023	40%	34%	7%	19%	-	-	-	19%	-	*	*	-	-	-	0%	16%	-

^{*} Indicates results are masked due to small numbers to protect student confidentiality.

⁻ Indicates there are no students in the group.

Blank cell indicates there are no data available in the group.



Texas Education Ag 2022-23 STAAR Participat WIDEN EL (227901175) - AUSTIN ISD -


APR)
COUNTY

	State	District	Campus	African American	Hispanic	White	American Indian		More	Ed	Ed	ously	Non- Continu- ously Enrolled	Econ	EB EL (Current & Monitored)
Not Included in Accountability: Other Exclusions	1%	1%	2%	0%	2%	*	***								

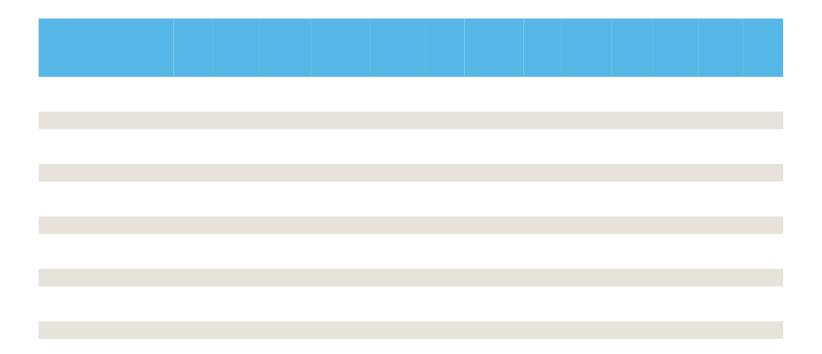
Texas Education Agency 2022-23 Attendance, Graduation, and Dropout Rates (TAPR) WIDEN EL (227901175) - AUSTIN ISD - TRAVIS COUNTY

										Two			
	State	District	Campus	African American	Hispanic		American Indian		Pacific Islander		Special Ed	Econ Disadv	EB/EL
Attendance Rate													
2021-22	92.2%	90.6%	90.6%	90.9%	90.5%	*	-	-	-	*	90.2%	90.3%	92.1%
2020-21	95.0%	95.2%	90.2%	90.6%	90.6%	73.8%	-	-	-	91.5%	84.7%	90.3%	94.5%
Chronic Absenteeism													
2021-22	25.7%	29.8%	36.0%	33.3%	36.9%	50.0%	-	-	-	0.0%	38.0%	37.6%	26.7%
2020-21	15.0%	14.9%	35.4%	42.9%	33.8%	71.4%	-	-	-	33.3%	50.8%	35.3%	22.0%
Annual Dropout Rate (Gr 7-8)												
2021-22	0.7%	1.0%	-	-	-	-	-	-	-	-	-	-	-
2020-21	0.9%	1.0%	-	-	-	-	-	-	-	-	-	-	-
Annual Dropout Rate (Gr 9-12)												
2021-22	2.2%	1.7%	-	-	-	-	-	-	-	-	-	-	-
2020-21	2.4%	1.2%	-	-	-	-	-	-	-	-	-	-	-
4-Year Longitudinal Ra	ite (Gr 9	9-12)											
Class of 2022													
Graduated	89.7%	95.6%	-	-	-	-	-	-	-	-	-	-	-
Received TxCHSE	0.3%	0.2%	-	-	-	-	-	-	-	-	-	-	-
Continued HS		0.9%	-	-		-	-	-	-	-	-	-	_
Dropped Out													

Texas Education Agency



Texas Education Agency



Texas Education Agency 2022-23 Graduation Profile (TAPR) WIDEN EL (227901175) - AUSTIN ISD - TRAVIS COUNTY

			Campus Percent		
Graduates (2	2021-22 Annual Gradu	uates)			
Total Graduates		-	-	4,605	368,686
By Ethnicity:					
African American		-	-	306	45,227
Hispanic		-	-	2,336	191,125
White					

Texas Education Agency 2022-23 College, Career, and Military Readiness (CCMR) (TAPR) WIDEN EL (227901175) - AUSTIN ISD - TRAVIS COUNTY

There is no data for this campus.

Texas Education Agency 2022-23 CCMR-Related Indicators (TAPR) WIDEN EL (227901175) - AUSTIN ISD - TRAVIS COUNTY

There is no data for this campus.

Texas Education Agency 2022-23 Other Postsecondary Indicators (TAPR) WIDEN EL (227901175) - AUSTIN ISD - TRAVIS COUNTY

There is no data for this campus.

Texas Education Agency 2022-23 Staff Information (TAPR) WIDEN EL (227901175) - AUSTIN ISD - TRAVIS COUNTY

- Indicates there is no data for the item.
- * Indicates results are masked due to small numbers.
- ** When only one student disability or assessment group is masked, then the second smallest student disability or assessment group is masked regardless of size.

 n/a Indicates data reporting is not applicable for this group.
- ? Indicates that the data for this item were statistically improbable or were reported outside a reasonable range.

Link to: PEIMS Financial Standard Reports 2021-22 Financial Actual Report

(To open link in a new window, press the "Ctrl" key and click on the link.)