# 2022-23 Texas Academic Performance Report (TAPR)

District Name: AUSTIN ISD

Campus Name: LEE EL

Campus Number: 227901121



# Texas Education Agency 2022-23 STAAR Performance (TAPR) FF FL (227901121) - AUSTIN ISD - TRAVIS COUNTY

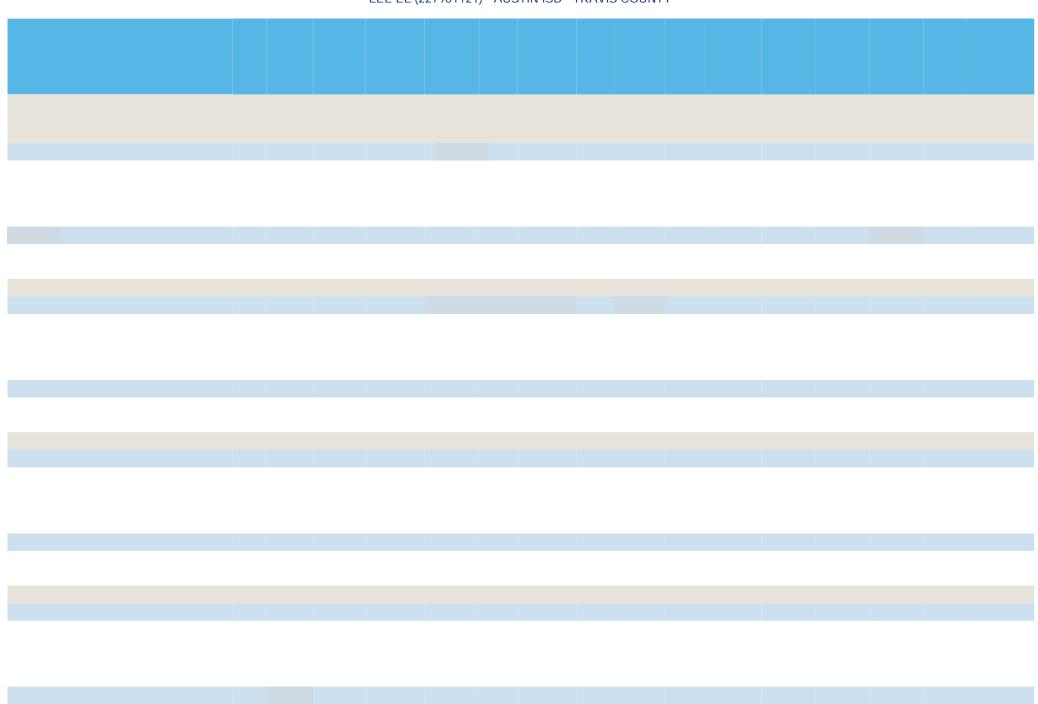
LEE EL (227901121) - AUSTIN ISD - TRAVIS COUNTY
School African American Year State District Campus American Hispanic White


#### Texas Education Agency 2022-23 Bilingual Education/English as a Second Language (Current EB Students/EL) (TAPR) LEE EL (227901121) - AUSTIN ISD - TRAVIS COUNTY

School Year					

#### Texas Education Agency 2022-23 Bilingual Education/English as a Second Language (Current EB Students/EL) (TAPR) LEE EL (227901121) - AUSTIN ISD - TRAVIS COUNTY

#### Texas Education Agency 2022-23 STAAR Participation (TAPR) LEE EL (227901121) - AUSTIN ISD - TRAVIS COUNTY





#### Texas Education Agency 2022-23 STAAR Participation (TAPR) LEE EL (227901121) - AUSTIN ISD - TRAVIS COUNTY


	State	District	Campus	African American	Hispanic	White	American Indian		Pacific Islander		Special Ed (Current)	Ed	ously	Non- Continu- ously Enrolled	Econ Disadv	EB EL (Current & Monitored)
Not Included in Accountability: Other Exclusions	1%	1%	0%	*	0%	0%	*	0%	-	0%	0%	*	0%	0%	0%	0%
Not Tested	2%	4%	6%	*	0%	2%	*	57%	-	0%	0%	*	0%	28%	26%	67%
Absent	1%	4%	1%	*	0%	2%										

#### Texas Education Agency 2022-23 Attendance, Graduation, and Dropout Rates (TAPR) LEE EL (227901121) - AUSTIN ISD - TRAVIS COUNTY

	State	District	Campus	African American	Hispanic		American Indian		Pacific Islander			Econ Disadv	EB/EL
Attendance Rate													
2021-22	92.2%	90.6%	94.5%	93.6%	93.3%	95.1%	*	95.9%	-	90.2%	92.4%	90.7%	94.5%
2020-21	95.0%	95.2%	98.1%	98.5%	97.5%	98.8%	*	96.4%	-	96.3%	96.9%	94.9%	93.1%

Chron 499.39 44.2 0.14 re B\* [4 w ] d 1 Ji ] ] d 0 D j 236.01 472.89 34.41 0.28 re B\* ] d 1 Ji ] ] d 0 D j 230.808 0.855 0.894 RG 0.14 w ] d 1 Ji ] ] d 0 D j 270.86

## Texas Education Agency



#### Texas Education Agency 2022-23 Attendance, Graduation, and Dropout Rates (TAPR) LEE EL (227901121) - AUSTIN ISD - TRAVIS COUNTY

State District	African Campus Americar	า			

#### Texas Education Agency 2022-23 Graduation Profile (TAPR) LEE EL (227901121) - AUSTIN ISD - TRAVIS COUNTY

		Campus		
Graduates€(2021-22 Annual Gradu		Percent	Count	Count
Total Graduates			A POF	368,585
By Ethnicity:dTj ET 0.808 0.855 0.894 rg 0.808 0.855 0.894 RG 0.	14 var 360	2 i 4 w 10		
African American	-	-	_	45,227
Hispanic	-	-		191,125
White	-	-		103,171
American Indian	-	-	7	1,559
<b>Asian</b> [ET 0.808 0.855 0.894 rg 0.808 0.855 0.894 RG 0.14 w 5 0.8	d 1 J1 j <b>p</b> -	d O JO j 44	6.11 427.	.82 38.59




#### Texas Education Agency 2022-23 CCMR-Related Indicators (TAPR) LEE EL (227901121) - AUSTIN ISD - TRAVIS COUNTY

There is no data for this campus.

#### Texas Education Agency 2022-23 Student Information (TAPR) LEE EL (227901121) - AUSTIN ISD - TRAVIS COUNTY

## Texas Education Agency



#### Texas Education Agency 2022-23 Student Information (TAPR) LEE EL (227901121) - AUSTIN ISD - TRAVIS COUNTY

		n-Specia tion Rate		Special Education Rates				
Student Information	Campus	District	State	Campus	District	State		

#### Texas Education Agency 2022-23 Staff Information (TAPR) LEE EL (227901121) - AUSTIN ISD - TRAVIS COUNTY

	Campus			
Staff Information	Count/Average	Percent	District	State
Total Staff	38.4	100.0%	100.0%	100.0%
Professional Staff:	35.4	92.2%	61.5%	64.1%
Teachers	31.4	81.8%	48.3%	48.7%
Professional Support	2.0	5.2%	9.4%	10.9%
Campus Administration (School Leadership)	2.0	5.2%	3.3%	3.3%
Educational Aides:	3.0	7.8%	11.3%	11.3%
Librarians and Counselors (Headcount):				
Full-time Librarians	1.0	n/a	76.0	4,258.0
Part-time Librarians	0.0	n/a	26.0	646.0
Full-time Counselors	1.0	n/a	184.0	13,815.0

#### Texas Education Agency 2022-23 Staff Information (TAPR) LEE EL (227901121) - AUSTIN ISD - TRAVIS COUNTY

	Campus			
Staff Information	Count/Average	Percent	District	State
Number of Students per Teacher	14.6	n/a	16.5	14.8

Campus	District	State
1.0	5.4	6.1
1.0	5.1	5.3
1.0	5.0	5.2
1.0	4.4	4.4
14.8	10.8	11.0
12.9	8.4	6.9
uties only):		
\$52,191	\$52,804	\$53,300
\$54,365	\$55,611	\$56,516
\$57,108	\$58,286	\$59,732
\$60,407	\$59,544	\$63,389
\$65,727	\$63,581	\$67,876
\$71,017	\$72,794	\$72,560
\$60,699	\$58,510	\$60,717
\$56,463	\$75,879	\$72,022
	1.0 1.0 1.0 1.0 1.0 14.8 12.9 luties only): \$52,191 \$54,365 \$57,108 \$60,407 \$65,727 \$71,017	1.0 5.4 1.0 5.1 1.0 5.0 1.0 4.4  14.8 10.8 12.9 8.4  luties only):  \$52,191 \$52,804 \$54,365 \$55,611 \$57,108 \$58,286 \$60,407 \$59,544 \$65,727 \$63,581 \$71,017 \$72,794

Campus Administration (School Leadership 260 D d 0 j 394.99 244.08 77.32 .97 2 244.08 77.32 .97 2 244.08 77.32 .97 2 244.08 77.32 .97 2 244.08 77.32 .97