2022-23 Texas Academic Performance Report (TAPR)

District Name: AUSTIN ISD

Campus Name: LASA H S

Campus Number: 227901018



Texas Education Agency 2022-23 STAAR Performance (TAPR) LASA H S (227901018) - AUSTIN ISD - TRAVIS COUNTY

		L/-	13A 11 3 (2	22770101	6) - AU	- עכו אווי כ	IKAVI	IS COUN	1 1						
School Year Sta	ate District C	Campus A	African Imerican I	Hispanic	White	American Indian	Asian	Pacific Islander	Two or More Races	Special Ed (Current)	Special Ed (Former)	Continu- ously Enrolled	Non- Continu- ously Enrolled	Econ Disadv	EB €EL (Current & Monitored)
	STA	AR Perfo	rmance R	Rates by											

Texas Education Agency 2022-23 Progress (TAPR) LASA H S (227901018) - AUSTIN ISD - TRAVIS COUNTY

School African American Pacific More Ed Ed Year State District Campus American Hispanic White Indian Asian Islander Races (Current) [Former]
--

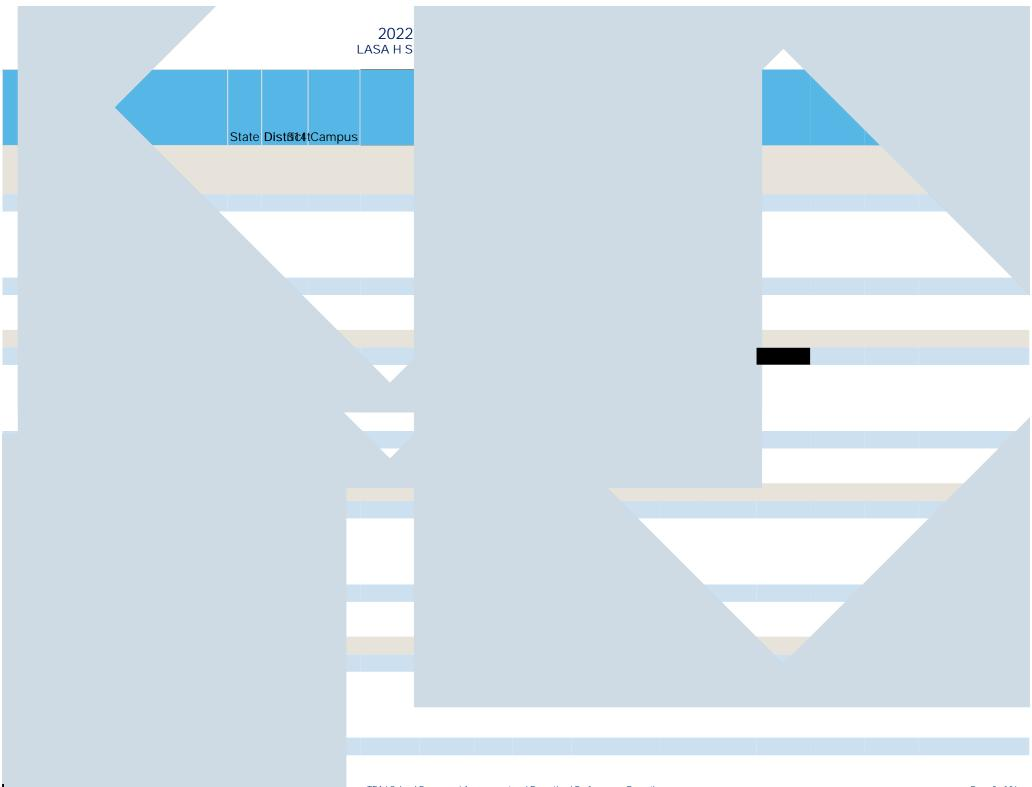
Texas Education Agency 2022-23 Bilingual Education/English as a Second Language (Current EB Students/EL) (TAPR) LASA H S (227901018) - AUSTIN ISD - TRAVIS COUNTY

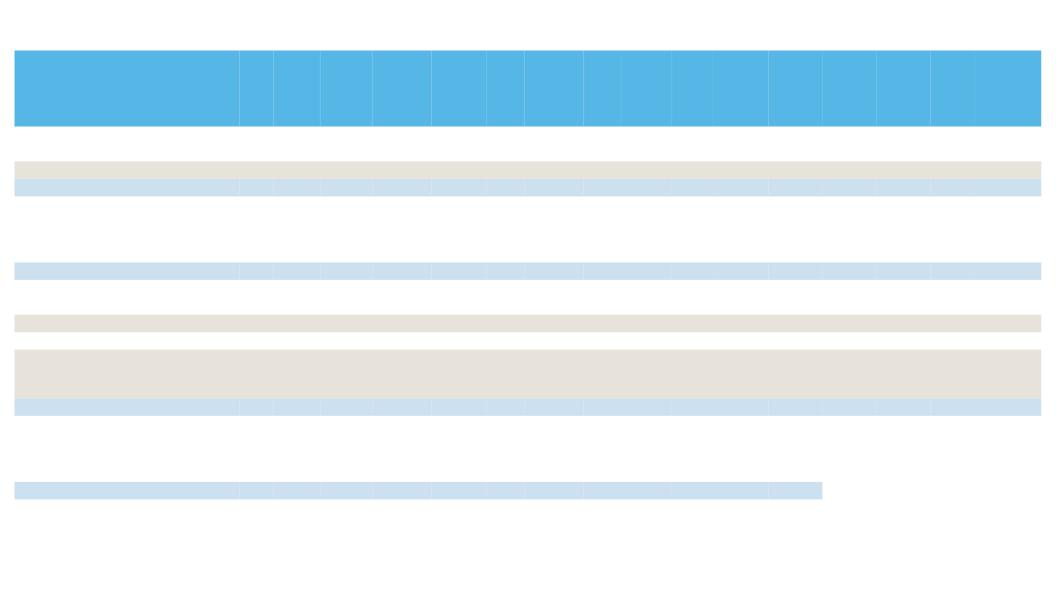
	School Year		District	Campus	Total Bilingual Education	BE-Trans Early Exit	BE-Trans	BE-Dual Two-Way		ALP Bilingual (Exception)		ESL Content- Based	ESL Pull-Out		EB/EL with Parental Denial		Total EB/EL (Current)	Monitored & Former EB/EL
At Masters Grade Level	2023	27%	35%	90%	-	-	-	-	-	-	38%	-	38%	-	-	95%	38%	68%
	2022	30%	35%	90%	-	-	-	-	-	-	*	-	*	-	-	92%	*	77%
School Progress - Annual Growth																		
All Grades Both Subjects	2023	64%	64%	86%	-	-	-	-	-	-	67%	-	67%	-	-	87%	67%	84%
All Grades ELA/Reading	2023	63%	63%	86%	-	-	-	-	-	-	67%	-	67%	-	-	88%	67%	85%
All Grades Mathematics	2023	66%	64%	79%	-	-	-	-	-	-	*	-	*	-	-	84%	*	*
						Schoo	l Progress	- Accelera	ated Learn	ing								
All Grades Both Subjects	2023	38%	31%	*	-	-	-	-	-	-	-	-	-	-	-	*	-	-
All Grades ELA/Reading	2023	35%	28%	*	-	-	-	-	-	-	-	-	-	-	-	*	-	-
All Grades Mathematics	2023	40%	34%	*	-	-	-	-	-	-	-	-	-	-	-	*	-	-

^{*} Indicates results are masked due to small numbers to protect student confidentiality.

⁻ Indicates there are no students in the group.

Blank cell indicates there are no data available in the group.





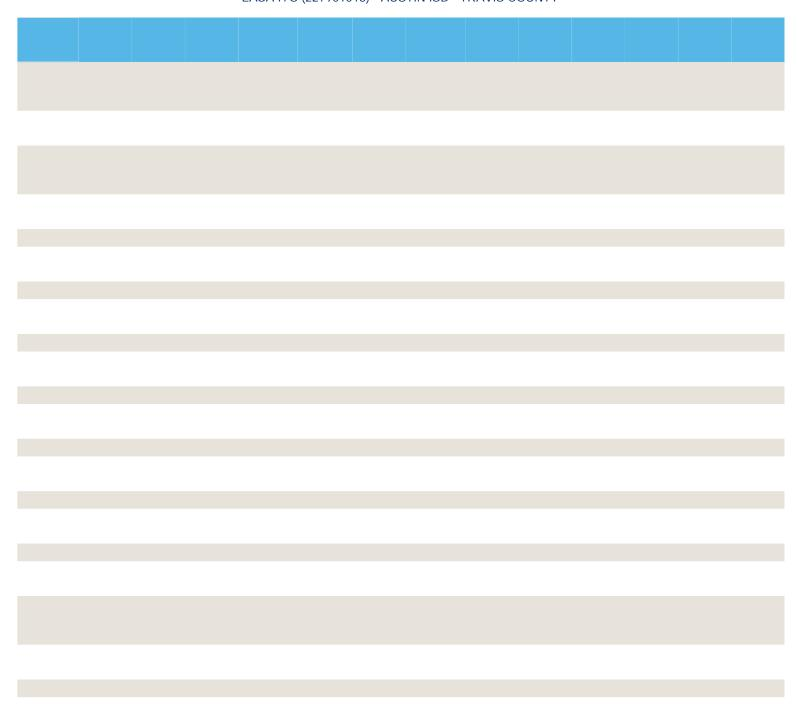
Texas Education Agency 2022-23 Attendance, Graduation, and Dropout Rates (TAPR) LASA H S (227901018) - AUSTIN ISD - TRAVIS COUNTY

	State	District	Campus	African American	Hispanic		American Indian		Pacific Islander	Two or More Races	Special	Econ Disadv	EB/EL
Class of 2022	88.0%	92.2%	100.0%	100.0%	100.0%	100.0%	-	100.0%	*	100.0%	*	100.0%	*
Class of 2021	85.7%	92.0%											


Texas Education Agency 2022-23 Graduation Profile (TAPR) LASA H S (227901018) - AUSTIN ISD - TRAVIS COUNTY

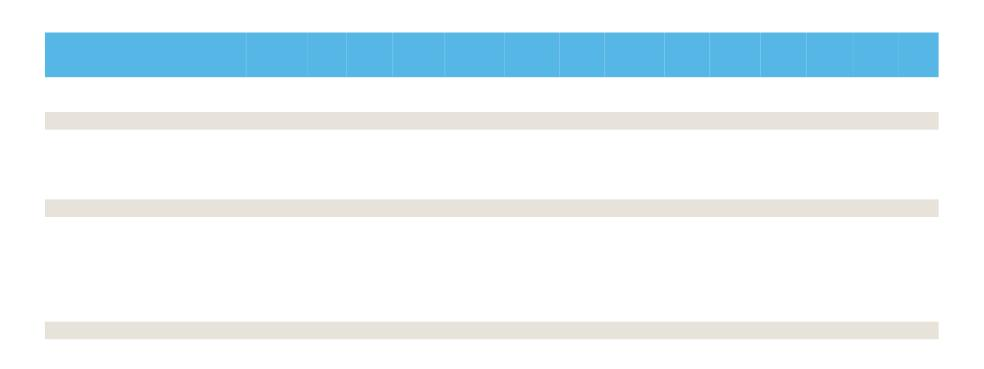
		Campus Percent		State Count
Graduates€(2021-22 Annual Gradu	uates)			
Total Graduates	293	100.0%	4,605	368,686
By Ethnicity:				
African American	6	2.0%	306	45,227
Hispanic	53	18.1%	2,336	191,125
White	136	46.4%	1,567	103,171
American Indian	0	0.0%	7	1,159
Asian	79	27.0%	228	18,794
Pacific Islander	1	0.3%	5	569
Two or More Races	18	6.1%	156	8,641
By Graduation Type:				
Minimum H.S. Program	0	0.0%	1	433
Recommended H.S. Program/Distinguished Achievement Program	0	0.0%	1	134
Foundation H.S. Program (No Endorsement)	0	0.0%	475	51,023
Foundation H.S. Program (Endorsement)	0	0.0%	84	14,179
Foundation H.S. Program (DLA)	293	100.0%	4,044	302,917
Special Education Graduates	3	1.0%	471	32,447
Economically Disadvantaged Graduates	34	11.6%	1,881	194,571

Texas Education Agency 2022-23 College, Career, and Military Readiness (CCMR) (TAPR) LASA H S (227901018) - AUSTIN ISD - TRAVIS COUNTY



Texas Education Agency





Texas Education Agency 2022-23 Staff Information (TAPR) LASA H S (227901018) - AUSTIN ISD - TRAVIS COUNTY

	Campus			
Staff Information	Count/Average	Percent	District	State
Total Staff	92.6	100.0%	100.0%	100.0%
Professional Staff:	92.6	100.0%	61.5%	64.1%
Teachers	80.1	86.5%	48.3%	48.7%
Professional Support	8.5	9.2%	9.4%	10.9%
Campus Administration (School Leadership)	4.0	4.3%	3.3%	3.3%
Educational Aides:	0.0	0.0%	11.3%	11.3%
Librarians and Counselors (Headcount):				
Full-time Librarians	1.0	n/a	76.0	4,258.0
Part-time Librarians	0.0	n/a	26.0	646.0
Full-time Counselors	4.0	n/a	184.0	13,815.0
Part-time Counselors	0.0	n/a	7.0	1,240.0
Total Minority Staff:	32.9	35.5%	60.0%	53.2%
Teachers by Ethnicity:				
African American	4.9	6.1%	6.1%	11.8%
Hispanic	17.5	21.9%	34.9%	29.6%
White	21.9			

Texas Education Agency 2022-23 Staff Information (TAPR) LASA H S (227901018) - AUSTIN ISD - TRAVIS COUNTY

	Campus			
Staff Information	Count/Average Percent		District	State
Number of Students per Teacher	17.9	n/a	16.5	14.8

Staff Information	Campus	District	State
Experience of Campus Leadership:			
Average Years Experience of Principals	15.0	5.4	6.1
Average Years Experience of Principals with District	15.0	5.1	5.3
Average Years Experience of Assistant Principals	12.0	5.0	5.2
Average Years Experience of Assistant Principals with District	6.7	4.4	4.4
Average Years Experience of Teachers:	10.3	10.8	11.0
Average Years Experience of Teachers with District:	7.8	8.4	6.9

Average Teacher Salary by Years of Experience (regular duties only3s0 d 1 24 RG 0.14 w D d 1 Jl j D d 0 J0 j 142.27 466.99 485.56 0.14 re B* D d 1 Jl

Texas Education Agency 2022-23 Staff Information (TAPR) LASA H S (227901018) - AUSTIN ISD - TRAVIS COUNTY

- Indicates there is no data for the item.
- * Indicates results are masked due to small numbers.
- ** When only one student disability or assessment group is masked, then the second smallest student disability or assessment group is masked regardless of size.

 n/a Indicates data reporting is not applicable for this group.
- ? Indicates that the data for this item were statistically improbable or were reported outside a reasonable range.

Link to: PEIMS Financial Standard Reports 2021-22 Financial Actual Report

(To open link in a new window, press the "Ctrl" key and click on the link.)