
2022-23 Texas Academic Performance Report (TAPR)

District Name: AUSTIN ISD

Campus Name: NORTHEAST EARLY COLLEGE H S

Campus Number: 227901006



Texas Education Agency 2022-23 STAAR Performance (TAPR) NORTHEAST EARLY COLLEGE H S (227901006) - AUSTIN ISD - TRAVIS COUNTY

	ool ar	State	District	Campus	African American	Hispanic	White	American Indian		Pacific Islander		Ed	Ed	Continu- ously Enrolled	ously	Econ Disadv	EB €EL (Current & Monitored)
			ST	AAR Perf	ormance F	Rates by T	ested	Grade, Sul	oject, a	nd Perfo	rmance	Level					
		====		2201	0704								2001		0.107	2221	0.101
	23	72%	69%	39%	37%	40%	19%	-	40%	-	*	21%	33%	41%	34%	39%	36%
	22	65%	67%	40%	49%	39%	46%	-	60%	*	*	25%	*	45%	32%	38%	30%
	23	52%	54%	23%	11%	25%	19%		0%	-	*	15%	0%		16%	22%	21%
	22	47%	53%	25%	29%	25%	23%	-	20%	*	*	14%	*	27%	21%	23%	17%
	23	13%	21%	3%	3%	3%	0%	-	0%	-	*	7%	0%	4%	1%	3%	3%
	22	11%	15%	4%	9%	3%	15%	-	0%	*	*	4%	*	5%	2%	3%	2%
	23	74%	71%	48%	48%	48%	31%	*	*	*	*	23%	17%	51%	42%	48%	37%
	22	72%	73%	46%	36%	47%	56%	*	44%	-	*	31%	*	50%	37%	45%	41%
	23	54%	55%	27%	26%	27%	31%	*	*	*	*	11%	0%	29%	24%	26%	15%
	22	55%	59%	30%	18%	33%	33%	*	11%	-	*	20%	*	34%	23%	28%	26%
	23	9%	14%	4%	4%	3%	8%		*	*	*	5%	0%		3%	3%	1%
	22	9%	14%	2%	0%	2%	0%	*	0%	-	*	8%	*	3%	0%	2%	1%
	23	79%	72%	46%	44%	46%	44%	-	*	-	*	36%	0%	47%	46%	46%	45%
	22	76%	70%	41%	42%	41%	38%	-	40%	*	*	29%	*	39%	45%	38%	39%
	23	43%	39%	7%	8%	7%	6%	-	*	-	*	10%	0%	5%	12%	7%	9%
	22	43%	38%	9%	12%	8%	8%	-	0%	*	*	14%	*	10%	7%	8%	8%
	23	23%	23%	1%	0%	1%	6%		*	-	*	5%	0%		1%	1%	2%
	22	27%	24%	2%	5%	1%	8%	-	0%	*	*	3%	*	2%	2%	2%	2%
ology					-									-	-		
de Level or	2023	88%	85%	66%	66%	66%	56%	-	60%	-	*	46%	*	67%	63%	65%	64%
	2022	83%															

Texas Education Agency 2022-23 STAAR Performance (TAPR) NORTHEAST EARLY COLLEGE H S (227901006) - AUSTIN ISD - TRAVIS COUNTY

	School Year	State	District	Campus	African American	Hispanic	American Indian	Asian	Pacific Islander	More	Ed	ously	ously	Econ	EB {EL (Current & Monitored)

Texas Education Agency 2022-23 Bilingual Education/English as a Second Language (Current EB Students/EL) (TAPR) NORTHEAST EARLY COLLEGE H S (227901006) - AUSTIN ISD - TRAVIS COUNTY

															EB/EL			Monitored
	School Year		District	Campus	Total Bilingual Education	BE-Trans Early Exit	BE-Trans			ALP Bilingual (Exception)		ESL Content- Based	ESL Pull-Out		with Parental		Total EB/EL (Current)	& Former EB/EL
At Masters Grade Level	2023	27%	35%	12%	-	-	-	-	-	-	8%	-	9%	3%	*	19%	8%	14%
	2022	30%	35%	16%	-	-	-	-	-	-	5%	*	4%	8%	*	14%	6%	38%
School Progress - Annual Growth																		
All Grades Both Subjects	2023	64%	64%	50%	-	-	-	-	-	-	44%	-	44%	43%	-	56%	44%	69%
All Grades ELA/Reading	2023	63%	63%	46%	-	-	-	-	-	-	35%	-	37%	20%	-	55%	36%	72%
All Grades Mathematics	2023	66%	64%	62%	-	-	-	-	-	-	65%	-	64%	69%	-	57%	65%	50%
						Schoo	l Progress	- Accelera	ted Learni	ng								
All Grades Both Subjects	2023	38%	31%	23%	-	-	-	-	-	-	21%	-	21%	17%	-	32%	20%	44%
All Grades ELA/Reading	2023	35%	28%	15%	-	-	-	-	-	-	12%	-	14%	0%	-	28%	12%	20%
All Grades Mathematics	2023	40%	34%	40%	-	-	-	-	-	-	39%	-	39%	41%	-	39%	39%	*

^{*} Indicates results are masked due to small numbers to protect student confidentiality.


⁻ Indicates there are no students in the group.

Blank cell indicates there are no data available in the group.

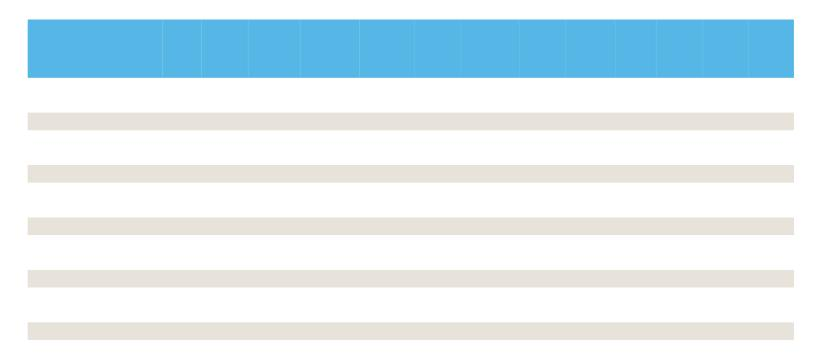
Texas Education Agency 2022-23 STAAR Participation (TAPR) NORTHEAST EARLY COLLEGE H S (227901006) - AUSTIN ISD - TRAVIS COUNTY

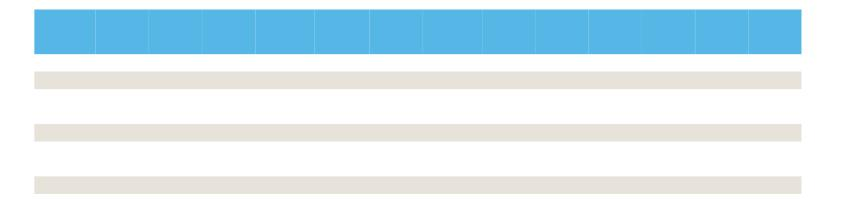
State District Campus			

Texas Education Agency



Texas Education Agency 2022-23 Attendance, Graduation, and Dropout Rates (TAPR)

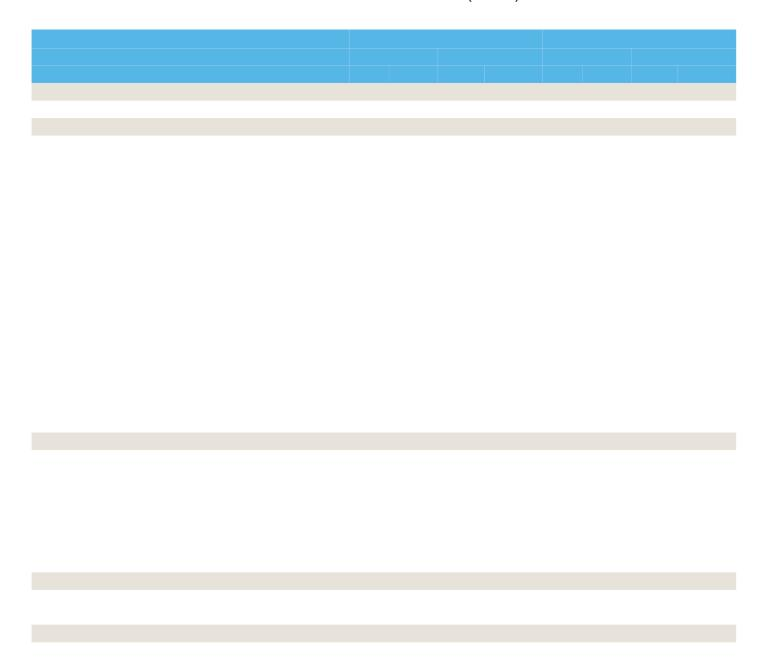




Texas Education Agency 2022-23 Other Postsecondary Indicators (TAPR) NORTHEAST EARLY COLLEGE H S (227901006) - AUSTIN ISD - TRAVIS COUNTY

								Two or			
Academic Year State	District Campus	African	Jispanie		American Indian		Pacific Islander		Special Ed	Econ	
Teal State	District Campus	American	порапіс	vviille	mulan	ASIAIT	isiariuei	Races	Lu		

Texas Education Agency 2022-23 Student Information (TAPR)



Texas Education Agency 2022-23 Staff Information (TAPR) NORTHEAST EARLY COLLEGE H S (227901006) - AUSTIN ISD - TRAVIS COUNTY

	Campus
Staff Information	Count/Average Percent District State
Number of Students per Teacher	16.7 n/a 16.5 14

Staff Information	Campus	District	State
Experience of Campus Leadership:			
Average Years Experience of Principals	1.0	5.4	6.1
Average Years Experience of Principals with District	1.0	5.1	5.3
Average Years Experience of Assistant Principals	4.3	5.0	5.2
Average Years Experience of Assistant Principals with District	4.3	4.4	4.4
Average Years Experience of Teachers:	8.2	10.8	11.0
Average Years Experience of Teachers with District:	6.4	8.4	6.9
Average Teacher Salary by Years of Experience (regular d	uties only):		
Beginning Teachers	\$52,685	\$52,804	\$53,300
1-5 Years Experience	\$57,507	\$55,611	\$56,516
6-10 Years Experience	\$62,810	\$58,286	\$59,732
11-20 Years Experience	\$62,964	\$59,544	\$63,389
21-30 Years Experience	\$70,479	\$63,581	\$67,876
Over 30 Years Experience	-	\$72,794	\$72,560
Average Actual Salaries (regular duties only):			
Teachers	\$60,034	\$58,510	\$60,717
Professional Support	\$69,747	\$75,879	\$72,022
Campus Administration (School Leadership)	\$102,325	\$90,917	\$85,167
Instructional Staff Percent:	n/a	61.6%	65.1%
Contracted Instructional Staff (not incl. above):	0.0	0.0	2,105.4

	Cam	npus					
Program Information	Count	Percent	District	State			
Teachers by Program (population served):							
Bilingual/ESL Education	0.7	1.2%	21.1%	5.9%			
Career and Technical Education	8.5	13.9%	4.3%	5.4%			
Compensatory Education	0.0	0.0%	0.2%	3.2%			
Gifted and Talented Education	0.0	0.0%	0.0%	1.7%			
Regular Education	39.5	64.8%	54.6%	70.6%			
Special Education	7.6	12.4%	10.4%	9.7%			
Other	4.7						

Texas Education Agency 2022-23 Staff Information (TAPR) NORTHEAST EARLY COLLEGE H S (227901006) - AUSTIN ISD - TRAVIS COUNTY

- Indicates there is no data for the item.
- * Indicates results are masked due to small numbers.
- ** When only one student disability or assessment group is masked, then the second smallest student disability or assessment group is masked regardless of size.

 n/a Indicates data reporting is not applicable for this group.
- ? Indicates that the data for this item were statistically improbable or were reported outside a reasonable range.

Link to: PEIMS Financial Standard Reports 2021-22 Financial Actual Report

(To open link in a new window, press the "Ctrl" key and click on the link.)