2021-22 Texas Academic Performance Report (TAPR)

District Name: AUSTIN ISD

This page is intentionally blank.


Texas Education Agency 2021-22 STAAR Performance (TAPR) GALINDO EL (227901176) - AUSTIN ISD - TRAVIS COUNTY

	,			
Cahaal	African	Amariaan	Two or	
School Year State District Campus	American Hispanic Wh	nite Indian Asian	Islander	

Texas Education Agency 2021-22 Progress (TAPR) GALINDO EL (227901176) - AUSTIN ISD - TRAVIS COUNTY

Due to the cancellation of spring 2020 STAAR, 2022 and 2019 progress data are shown.

	School Year		District	Campus	African American		White	American Indian	Asian	Pacific Islander	Two or More Races	Special					
--	----------------	--	----------	--------	---------------------	--	-------	--------------------	-------	---------------------	----------------------------	---------	--	--	--	--	--



Texas Education Agency 2021-22 Bilingual Education/English as a Second Language (Current EB Students/EL) (TAPR) GALINDO EL (227901176) - AUSTIN ISD - TRAVIS COUNTY


Due to the cancellation of spring 2020 STAAR, 2022 and 2019 School progress and STAAR progress measure data are shown.

															ED/EL			Monitored
					Total	BE-Trans				ALP		ESL		ALP	EB/EL with		Total	&
	School				Bilingual	Early	BE-Trans	BE-Dual	BE-Dual	Bilingual	Total	Content-	ESL	ESL	Parental	Never	EB/EL	Former
	Year	State	District	Campus	Education	Exit	Late Exit	Two-Way	One-Way	(Exception)	ESL	Based	Pull-Out	(Waiver)	Denial	EB/EL	(Current)	EB/EL
All Grades ELA/Reading	2022	78%	78%	82%	54%	-	-	-	54%	-	100%	100%	-	-	-	98%	66%	-
	2019	68%	68%	52%	54%	-	71%	-	41%		73%	73%	-		-		59%	
All Grades Mathematics	2022	69%	73%	84%	81%	-	-	-	81%	-	92%	92%	-	-	-	86%	83%	-
	2019	70%	68%	57%	59%	-	70%	-	50%		63%	63%	-		-		60%	

^{*} Indicates results are masked due to small numbers to protect student confidentiality.

Indicates there are no students in the group.
 Blank cell indicates there are no data available in the group.

Texas Education Agency 2021-22 STAAR Participation (TAPR) 2021-22 STAAR Participation (TAPR)



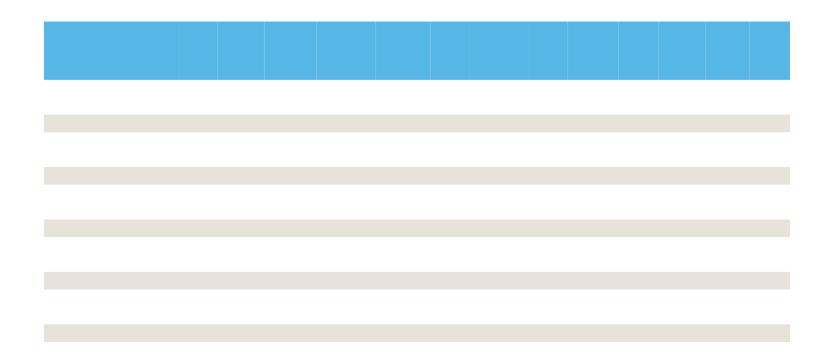
Texas Education Agency 2021-22 STAAR Participation (TAPR) GALINDO EL (227901176) - AUSTIN ISD - TRAVIS COUNTY

										Two or	Special			
				African			American		Pacific	More				
S	State	District	Campus	American	Hispanic	White	Indian	Asian	Islander	Races				

Texas Education Agency 2021-22 Attendance, Graduation, and Dropout Rates (TAPR) GALINDO EL (227901176) - AUSTIN ISD - TRAVIS COUNTY

St	tate Distric	t Campus	African American	Hispanic	White	American Indian	Asian	Pacific Islander	Two or More RaceJ	0 j 498.!	52 536.1°	1 37.72	0.28 re B* ≬	d1J1





Texas Education Agency 2021-22 Graduation Profile (TAPR) GALINDO EL (227901176) - AUSTIN ISD - TRAVIS COUNTY

Campus Campus District State Count Percent Count Count

Texas Education Agency 2021-22 College, Career, and Military Readiness (CCMR) (TAPR) GALINDO EL (227901176) - AUSTIN ISD - TRAVIS COUNTY

There is no data for this campus.

Texas Education Agency 2021-22 CCMR-Related Indicators (TAPR) GALINDO EL (227901176) - AUSTIN ISD - TRAVIS COUNTY

There is no data for this campus.

Texas Education Agency 2021-22 Other Postsecondary Indicators (TAPR) GALINDO EL (227901176) - AUSTIN ISD - TRAVIS COUNTY

There is no data for this campus.

Texas Education Agency 2021-22 Student Information (TAPR) GALINDO EL (227901176) - AUSTIN ISD - TRAVIS COUNTY

Mem	bership	Enrollment			
Campus					

Texas Education Agency 2021-22 Staff Information (TAPR) GALINDO EL (227901176) - AUSTIN ISD - TRAVIS COUNTY

	Campu	Campus		
Staff Information	Count/Average	Percent	District	State
Over 30 Years Experience	0.0	0.0%	3.2%	2.9%
Number of Students per Teacher	11.1	n/a	13.8	14.6

Staff Information	Campus	District	State
Experience of Campus Leadership:			
Average Years Experience of Principals	6.0	6.6	6.3
Average Years Experience of Principals with District	6.0	6.2	5.4
Average Years Experience of Assistant Principals	4.0	5.5	5.5
Average Years Experience of Assistant Principals with District	4.0	5.0	4.8
Average Years Experience of Teachers:	10.3	10.4	11.1
Average Years Experience of Teachers with District:	8.4	7.9	7.2
Average Teacher Salary by Years of Experience (regular de	uties only):		
Beginning Teachers	\$51,761	\$50,931	\$51,054
1-5 Years Experience	\$52,242	\$53,753	\$54,577
6-10 Years Experience	\$52,901	\$55,764	\$57,746
11-20 Years Experience	\$57,060	\$56,873	\$61,377
21-30 Years Experience	\$60,822	\$61,418	\$65,949
Over 30 Years Experience	-	\$71,664	\$71,111
Average Actual Salaries (regular duties only):			
Teachers	\$55,331	\$56,424	\$58,887
Professional Support	\$60,118	\$74,370	\$69,505
Campus Administration (School Leadership)	\$90,389	\$91,811	\$84,990
Instructional Staff Percent:	n/a	62.4%	64.9%
Contracted Instructional Staff (not incl. above):	0.0	15.0	2 112 6
Contracted Instructional Staff (not incl. above):	0.0	15.0	2,113.6

	Campus			
Program Information	Count	Percent	District	State

Teachers by 40.62 112. d .855 0.84 1 J 1 j BT /TT4 9.09 Tf 593.71 214,56 Td (\$9,505)Tj R 1 J 1 J 4 D d 1 J /TT4 9.09 Tf 593.71 21

Texas Education Agency 2021-22 Staff Information (TAPR) GALINDO EL (227901176) - AUSTIN ISD - TRAVIS COUNTY

	Campus			
Program Information	Count	Percent	District	State
Special Education	9.1	20.9%	16.6%	9.6%
Other	0.0	0.0%	8.5%	3.5%

- Indicates there are no students in the group.
- * Indicates results are masked due to small numbers to protect student confidentiality.
- ** When only one student disability or assessment group is masked, then the second smallest student disability or assessment group is masked regardless of size.

 n/a Indicates data reporting is not applicable for this group.
- ? Indicates that the data for this item were statistically improbable or were reported outside a reasonable range.

Link to: PEIMS Financial Standard Reports 2020-21 Financial Actual Report

(To open link in a new window, press the "Ctrl" key and click on the link.)