# 2021-22 Texas Academic Performance Report (TAPR)

District Name: AUSTIN ISD

Campus Name: PILLOW EL

Campus Number: 227901151

2022 Accountability Rating: B

**Distinction Designations:** 

Top 25 Percent: Comparative Academic Growth




#### Texas Education Agency 2021-22 STAAR Performance (TAPR) PILLOW EL (227901151) - AUSTIN ISD - TRAVIS COUNTY

	School Year		District	Campus	African American	Hispanic		American Indian		Pacific Islander		Special Ed (Current)	Ed	ously	ously	Econ	EB €EL (Current & Monitored)
			ST	AAR Per	formance I	Rates by 1	ested	Grade, Su	bject, a	and Perfo	rmance	e Level					
Grade 3 Reading																	
At Approaches Grade Level or Above	2022	76%	77%	49%	29%	41%	*	*	*	-	*	9%	-	52%	42%	46%	50%
	2021	67%	67%	66%	*	63%	*	-	*	-	*	*	-	68%	57%	66%	50%
At Meets Grade Level or Above	2022	51%	56%	24%	14%	10%	*	*	*	-	*	0%	-	30%	8%	19%	15%
	2021	39%	43%	29%	*	25%	*	-	*	-	*	*	-	29%	29%	28%	14%
At Masters Grade Level	2022	30%	38%	18%	14%	7%	*	*	*	-	*	0%	-	21%	8%	11%	10%
	2021	19%	25%	0%	*	0%	*	-	*	-	*	*	-	0%	0%	RG 001/4	269.82 007%2

#### Texas Education Agency 2021-22 STAAR Performance (TAPR) PILLOW EL (227901151) - AUSTIN ISD - TRAVIS COUNTY

	School Year		District	Campus	African American	Hispanic		American Indian		Pacific Islander		Special Ed (Current)	Ed	Continu- ously Enrolled	ously	Econ	EB {EL (Current & Monitored)
At Approaches Grade Level or Above	2022	81%	84%	88%	89%	82%	100%	-	*	-	*	63%	*	83%	100%	86%	84%
	2021	73%	74%	85%	*	85%	*	-	*	-	*	*	-	87%	80%	92%	90%
At Meets Grade Level or Above	2022	58%	64%	50%	33%	45%	71%	-	*	-	*	13%	*	50%	50%	46%	53%
	2021	46%	51%	45%	*	31%	*	-	*	-	*	*	-	40%	60%	33%	30%
At Masters Grade Level	2022	36%	44%	29%	11%	27%	43%	-	*	-	*	0%	*	30%	25%	27%	26%
	2021	30%	36%	35%	*	15%	*	-	*	-	*	*	-	33%	40%	25%	20%
Grade 5 Mathematics																	
At Approaches Grade Level or Above	2022	77%	78%	74%	50%	77%	86%	-	*	-	*	67%	*	80%	62%	71%	79%
	2021	70%	63%	52%	*	50%	*	-	*	-	*	*	-	56%	40%	42%	50%

#### Texas Education Agency 2021-22 STAAR Performance (TAPR) PILLOW EL (227901151) - AUSTIN ISD - TRAVIS COUNTY



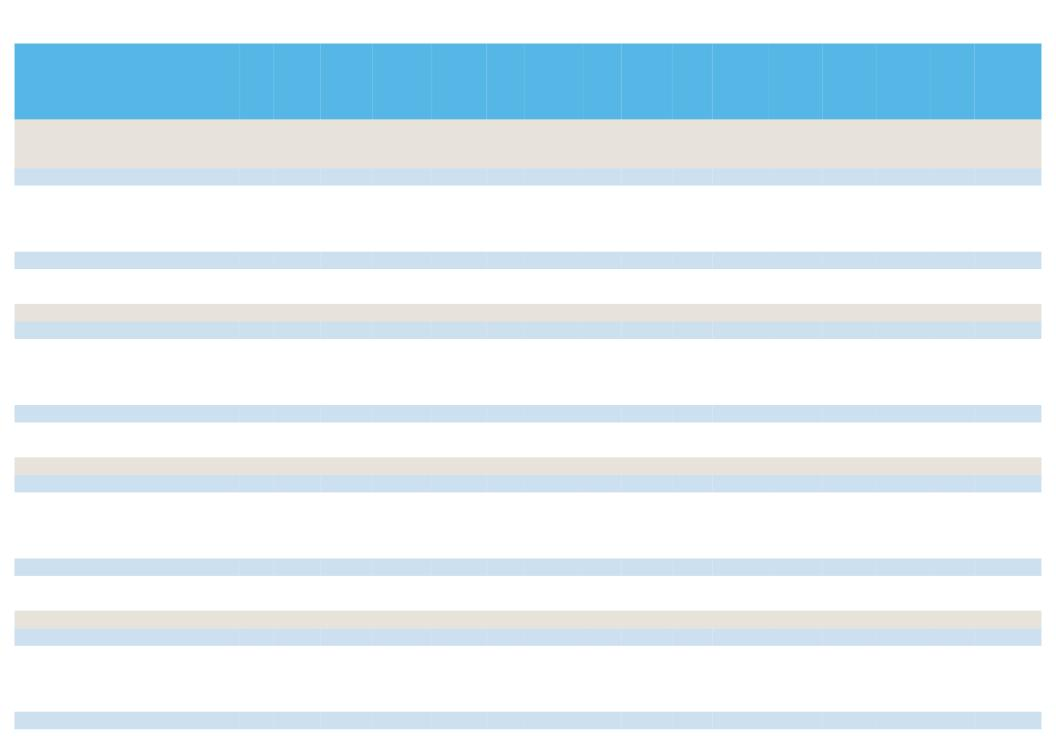
# Texas Education Agency 2021-22 Progress (TAPR) PILLOW EL (227901151) - AUSTIN ISD - TRAVIS COUNTY


Due to the cancellation of spring 2020 STAAR, 2022 and 2019 progress data are shown.

	School Year		District	Campus	African American	Hispanic		American Indian		Pacific Islander		Special Ed (Current)	Ed	Continu- ously Enrolled	ously	Econ	EB/EL (Current & Monitored)
				Schoo	ol Progress	s Domain	- Acad	emic Grow	th Sco	re by Gra	ide and	Subject					
Grade 4 ELA/Reading	2022	77	80	81	*	81	*	-	-	-	*	*	*	86	67	84	94
	2019	61	63	71	88	67	60	-	-	-	*	*	*	65	78	78	76
Grade 4 Mathematics	2022	74	80	91	100	88	*	-	-	-	*	*	*	92	89	89	95
	2019	65	67	67	75	65	75	-	-	-	*	40	*	67	68	69	62
Grade 5 ELA/Reading	2022	87	91	95	100	96	80	-	*	-	*	100	-	95	94	98	100
_	2019	81	82	67	64	68	65	-	-	-	*	56	-	70	58		

# Texas Education Agency 2021-22 Bilingual Education/English as a Second Language (Current EB Students/EL) (TAPR) PILLOW EL (227901151) - AUSTIN ISD - TRAVIS COUNTY

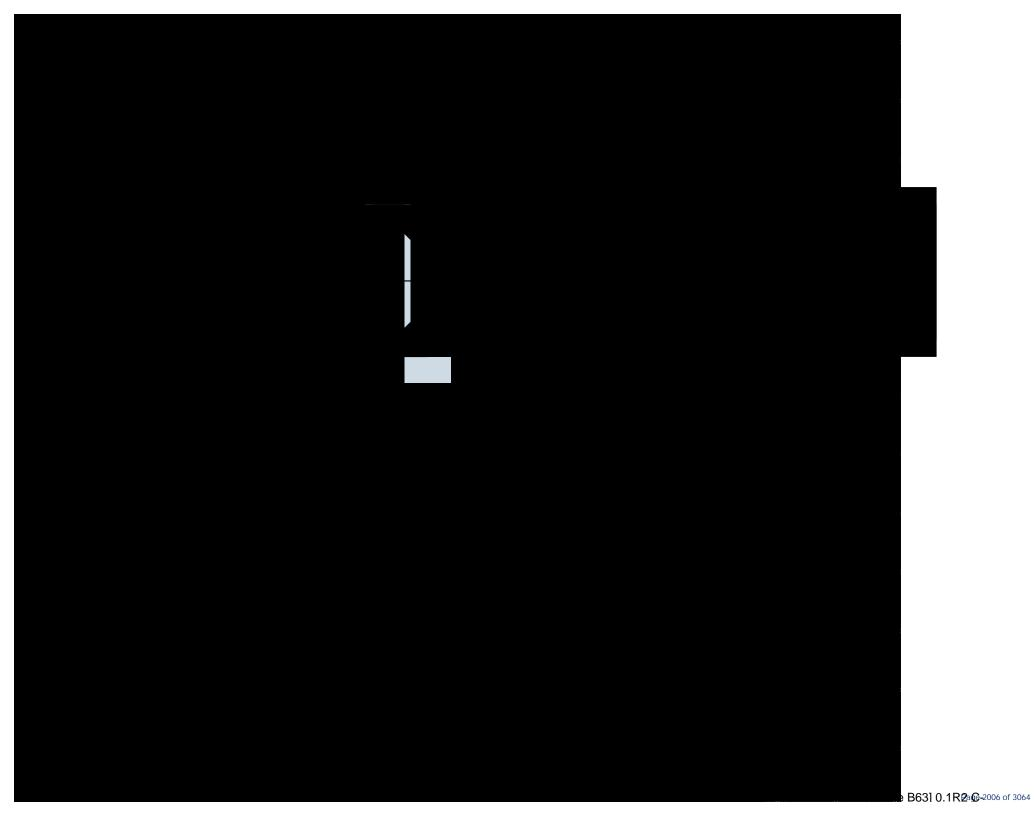
Due to the cancellation of spring 2020 STAAR, 2022 and 2019 School progress and STAAR progress measure data are shown.																		
	School Year		District	Campus	Total Bilingual Education		<b>BE-Trans</b>			ALP Bilingual (Exception)	Total ESL	ESL Content- Based	ESL Pull-Out		EB/EL with Parental Denial		Total	Monitored & Former EB/EL
					STAAR	Performa	nce Rate b	y Subject	and Perfo	rmance Leve	el							
All Grades All Subjects At Approaches Grade Level or Above	2022	74%	73%	65%	55%	-	-	-	55%	-	74%	71%	-	79%	-	65%	64%	
-	2021	67%	63%	50%	48%	-	-	-	48%	-	38%	38%	-	19%	-	55%	43%	
									_									





#### Texas Education Agency 2021-22 Attendance, Graduation, and Dropout Rates (TAPR) PILLOW EL (227901151) - AUSTIN ISD - TRAVIS COUNTY

										Two			
	State	District	Campus	African American	Hispanic		American Indian		Pacific Islander	More	Special Ed	Econ Disadv	EB/EL
Attendance Rate													
2020-21	95.0%	95.2%	93.4%	92.4%	92.9%	93.9%	*	98.6%	*	94.5%	89.2%	92.6%	95.0%
2019-20	98.3%	98.3%	98.4%	97.3%	98.5%	99.1%	*	98.5%	*	98.5%	98.0%	98.3%	98.7%
Chronic Absenteeism													
2020-21	15.0%	14.9%	21.6%	19.5%	26.3%	14.0%	*	0.0%	*	13.3%	40.4%	22.3%	17.4%
2019-20	6.7%	8.9%	5.7%	11.4%	5.2%	3.5%	*	6.3%	*	5.9%	7.4%	5.6%	4.3%
Annual Dropout Rate (0	Gr 7-8)												
2020-21	0.9%	1.0%	-	-	-	-	-	-	-	-	-	-	-
2019-20	0.5%	0.5%	-	-	-	-	-	-	-	-	-	-	-
Annual Dropout Rate (0	Gr 9-12)	)											
2020-21	2.4%	1.2%	-	-	-	-	-	-	-	-	-	-	-
2019-20	1.6%	0.7%	-	-	-	-	-	-	-	-	-	-	-
4-Year Longitudinal Ra	te (Gr 9	9-12)											
Class of 2021													
Graduated	90.0%	96.3%	-	-	-	-	-	-	-	-	-	-	-
Received TxCHSE	0.3%												



# Texas Education Agency 2021-22 Attendance, Graduation, and Dropout Rates (TAPR) PILLOW EL (227901151) - AUSTIN ISD - TRAVIS COUNTY

	State	District	Campus	African American	Hispanic	White	American Indian		Pacific Islander		Special Ed	Econ Disadv	EB/EL
Class of 2021	81.9%	89.7%	-	-	-	-	-	-	-	-	-	-	-
Class of 2020	83.5%	91.2%	-	-	-	-	-	-	-	-	-	-	-
RHSP/DAP/FHSP-E/FHS	SP-DLA	Gradua	ites (Lon	gitudinal R	ate)								
Class of 2021	85.7%	92.0%	-	-	-	-	-	-	-	-	-	-	-
Class of 2020	87.8%	93.7%	-	-	-	-	-	-	-	-	-	-	-
RHSP/DAP Graduates (	(Annua	l Rate)											
2020-21	43.8%	0.0%	-	-	-	-	-	-	-	-	-	-	-
2019-20	38.6%	2.8%	-	-	-	-	-	-	-	-	-	-	-
FHSP-E Graduates (An	nual Ra	ate)											
2020-21	3.8%	2.7%	-	-	-	-	-	-	-	-	-	-	-
2019-20	4.4%	2.8%	-	-	-	-	-	-	-	-	-	-	-
FHSP-DLA Graduates (	Annual	Rate)											
2020-21	80.4%	87.5%	-	-	-								

Rate)

#### Texas Education Agency 2021-22 Graduation Profile (TAPR) PILLOW EL (227901151) - AUSTIN ISD - TRAVIS COUNTY

	Car Cc	mpus ount	Campus Percent	District Count	State Count
Graduates€(2020	21 Annual Graduates	s)			
Total Graduates		-	-	4,515	358,842
By Ethnicity:					
African American		-	-	317	44,018
Hispanic		-	-	2,313	183,306

#### Texas Education Agency 2021-22 College, Career, and Military Readiness (CCMR) (TAPR) PILLOW EL (227901151) - AUSTIN ISD - TRAVIS COUNTY

There is no data for this campus.

# Texas Education Agency 2021-22 CCMR-Related Indicators (TAPR) PILLOW EL (227901151) - AUSTIN ISD - TRAVIS COUNTY

There is no data for this campus.

# Texas Education Agency 2021-22 Other Postsecondary Indicators (TAPR) PILLOW EL (227901151) - AUSTIN ISD - TRAVIS COUNTY

There is no data for this campus.

# Texas Education Agency 2021-22 Staff Information (TAPR) PILLOW EL (227901151) - AUSTIN ISD - TRAVIS COUNTY

	Campus	Campus		
Staff Information	Count/Average	Percent	District	State
Over 30 Years Experience	3.5	10.7%	3.2%	2.9%
Number of Students per Teacher	11.5	n/a	13.8	14.6

Staff Information	Campus	District	State
Experience of Campus Leadership:			
Average Years Experience of Principals	1.0	6.6	6.3
Average Years Experience of Principals with District	1.0	6.2	5.4
Average Years Experience of Assistant Principals	4.0	5.5	5.5
Average Years Experience of Assistant Principals with District	4.0	5.0	4.8
Average Years Experience of Teachers:	11.2	10.4	11.1
Average Years Experience of Teachers with District:	9.1	7.9	7.2
Average Teacher Salary by Years of Experience (regular d	uties only):		
Beginning Teachers	\$52,652	\$50,931	\$51,054
1-5 Years Experience	\$52,256	\$53,753	\$54,577
6-10 Years Experience	\$56,306	\$55,764	\$57,746
11-20 Years Experience	\$56,484	\$56,873	\$61,377
21-30 Years Experience	\$60,466	\$61,418	\$65,949
Over 30 Years Experience	\$71,833	\$71,664	\$71,111
Average Actual Salaries (regular duties only):			
Teachers	\$57,537	\$56,424	\$58,887
Professional Support	\$58,962	\$74,370	\$69,505
Campus Administration (School Leadership)	\$85,084	\$91,811	\$84,990
Instructional Staff Percent:	n/a	62.4%	64.9%
Contracted Instructional Staff (not incl. above):	0.0	15.0	2,113.6

	Campus		
Program Information			

# Texas Education Agency 2021-22 Staff Information (TAPR) PILLOW EL (227901151) - AUSTIN ISD - TRAVIS COUNTY