2021-22 Texas Academic Performance Report (TAPR)


District Name: AUSTIN ISD

Campus Name: BROWN EL

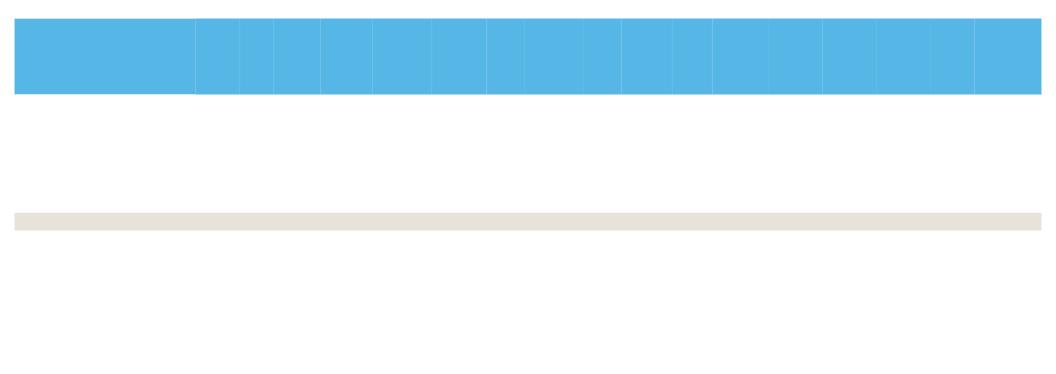
Campus Number: 227901109

2022 Accountability Rating: B

This page is intentionally blank.




Texas Education Agency 2021-22 STAAR Performance (TAPR) BROWN EL (227901109) - AUSTIN ISD - TRAVIS COUNTY



Texas Education Agency 2021-22 STAAR Participation (TAPR) BROWN EL (227901109) - AUSTIN ISD - TRAVIS COUNTY

State			





Texas Education Agency 2021-22 Graduation Profile (TAPR) BROWN EL (227901109) - AUSTIN ISD - TRAVIS COUNTY

	Campus Count	Campus Percent		State Count
Graduates€(2020-21 Annual Gradu	uates)			
Total Graduates	-	-	4,515	358,842
By Ethnicity:				
African American	-	-	317	44,018
Hispanic	-	-	2,313	183,306
White	-	-	1,520	103,898
American Indian	-	-	10	1,195
Asian	-	-	195	18,030
Pacific Islander	-	-	3	553
Two or More Races	-	-	157	7,842
By Graduation Type:				
Minimum H.S. Program	-	-	22	934
Recommended H.S. Program/Distinguished Achievement Program	-	-	0	729
Foundation H.S. Program (No Endorsement)	-	-	439	56,281
Foundation H.S. Program (Endorsement)	-	-	121	13,582
Foundation H.S. Program (DLA)	-	-	3,933	287,316
Special Education Graduates	-	-	461	31,028
Economically Disadvantaged Graduates	-	-	1,727	184,225
Emergent Bilingual (EB)/English Learner (EL) Graduates	-	-	542	32,809
At-Risk Graduates	-	-	1,860	155,884
CTE Completers	-	-	1,211	99,076

Texas Education Agency 2021-22 College, Career, and Military Readiness (CCMR) (TAPR) BROWN EL (227901109) - AUSTIN ISD - TRAVIS COUNTY

There is no data for this campus.

Texas Education Agency 2021-22 CCMR-Related Indicators (TAPR) BROWN EL (227901109) - AUSTIN ISD - TRAVIS COUNTY

There is no data for this campus.

Texas Education Agency 2021-22 Other Postsecondary Indicators (TAPR) BROWN EL (227901109) - AUSTIN ISD - TRAVIS COUNTY

There is no data for this campus.

2021-BROWN EL (227

ducation Agency nt Information (TAPR) AUSTIN ISD - TRAVIS COUNTY

18.3%					10 30/					
. 5.5.0				Mem	bership		Enrollmen			
			Car	npus			Can	npus		
			Count	Percent	District	State	Count	Percent	District	State
		2020-21)	0	0.0%	0.1%	0.6%				
			26	5.3%	7.6%	5.0%	28	5.6%	7.6%	5.0%
			3	0.6%	0.1%	0.3%	3	0.6%	0.1%	0.3%
			2	0.4%	1.1%	1.1%	2	0.4%	1.1%	1.1%
			149	30.5%	5.7%	2.0%	149	29.7%	5.6%	2.0%
			0	0.0%	0.0%	0.3%	0	0.0%	0.0%	0.3%
			489	100.0%	42.4%	64.3%	501	100.0%	42.6%	64.3%
			0	0.0%	0.3%	3.3%	0	0.0%	0.2%	3.3%
			419	85.7%	51.1%	53.5%	426	85.0%	50.8%	53.5%
	biiinguai/ESL Euucation		380	77.7%	32.5%	21.9%	384	76.6%	32.6%	21.8%
	Gifted and Talented Education		27	5.5%	12.4%	8.0%	29	5.8%	12.4%	8.0%
	Special Education		36	7.4%	13.1%	11.6%	40	8.0%	13.1%	1111779%
	Students with Disabilities by Type	of Primary Disability	/ :							
-	Total Students with Disabilities		36							
•	By Type of Primary Disability Students with Intellectual Disabilitie	2S	18	50.0%	50.0%	43.0%				
2713%% 18.3%	27.8% Judents we programme to the second sec	Likisen m	10	27.8%	18.3%	20.8%				
-	Students with Autism	:								
•	• •	•	•							



Texas Education Agency 2021-22 Staff Information (TAPR) BROWN EL (227901109) - AUSTIN ISD - TRAVIS COUNTY

	Campus			
Program Information	Count	Percent	District	State
Special Education	2.0	6.2%	16.6%	9.6%
Other	0.0	0.0%	8.5%	3.5%

- Indicates there are no students in the group.
- * Indicates results are masked due to small numbers to protect student confidentiality.
- ** When only one student disability or assessment group is masked, then the second smallest student disability or assessment group is masked regardless of size.

 n/a Indicates data reporting is not applicable for this group.
- ? Indicates that the data for this item were statistically improbable or were reported outside a reasonable range.

Link to: PEIMS Financial Standard Reports 2020-21 Financial Actual Report

(To open link in a new window, press the "Ctrl" key and click on the link.)