2021-22 Texas Academic Performance Report (TAPR)

District Name: AUSTIN ISD

Campus Name: O HENRY MIDDLE

Campus Number: 227901047

2022 Accountability Rating: B

Distinction Designations:

Academic Achievement in Mathematics

This page is intentionally blank.





Texas Education Agency 2021-22 Bilingual Education/English as a Second Language (Current EB Students/EL) (TAPR) O HENRY MIDDLE (227901047) - AUSTIN ISD - TRAVIS COUNTY

Due to the cancellation of spring 2020 STAAR, 2022 and 2019 School progress and STAAR progress measure data are shown.

					BE-Trans				ALP		ESL			
School				Bilingual	Early	BE-Trans	BE-Dual	BE-Dual	Bilingual	Total	Content-	ESL		
Year	State [District	Campus	Education	Exit	Late Exit	Two-Way	One-Way	(Exception)	ESL	Based	Pull-Out		







Texas Education Agency 2021-22 Attendance, Graduation, and Dropout Rates (TAPR) O HENRY MIDDLE (227901047) - AUSTIN ISD - TRAVIS COUNTY

										Two			
				A f			0		Deelfie	or	Createl	F	
	State	District	Campus	African American	Hispanic	White	American Indian	Asian	Pacific Islander		Special Ed	Econ Disadv	EB/EL
Graduates, TxCHSE, and Continuers	93.8%	97.3%	-	-	-	-	-	-	-	-	-	-	-
Class of 2019													
Graduated	92.0%	96.0%	-	-	-	-	-	-	-	-	-	-	-
Received TxCHSE	0.5%	0.4%	-	-	-	-	-	-	-	-	-	-	-
Continued HS	1.3%	0.8%	-	-	-	-	-	-	-	-	-	-	-
Dropped Out	6.1%	2.8%	-	-	-	-	-	-	-	-	-	-	-
Graduates and TxCHSE	92.6%	96.4%	-	-	-	-	-	-	-	-	-	-	-
Graduates, TxCHSE, and Continuers	93.9%	97.2%	-	-	-	-	-	-	-	-	-	-	-
6-Year Extended Longi	tudinal	Rate (G	r 9-12)										
Class of 2019													
Graduated	92.6%	96.6%	-	-	-	-	-	-	-	-	-	-	-
Received TxCHSE	0.6%	0.4%	-	-	-	-	-	-	-	-	-	-	-
Continued HS	0.6%	0.2%	-	-	-	-	-	-	-	-	-	-	-
Dropped Out	6.2%	2.8%	-	-	-	-	-	-	-	-	-	-	-
Graduates and TxCHSE	93.2%	97.1%	-	-	-	-	-	-	-	-	-	-	-
Graduates, TxCHSE, and Continuers	93.8%	97.2%	-	-	-	-	-	-	-	-	-	-	-
Class of 2018													
Graduated	92.6%	96.1%	-	-	-	-	-	-	-	-	-	-	-
Received TxCHSE	0.7%	0.8%	-	-	-	-	-	-	-	-	-	-	-
Continued HS	0.6%	0.2%	-	-	-	-	-	-	-	-	-	-	-
Dropped Out	6.1%	2.9%	-	-	-	-	-	-	-	-	-	-	-
Graduates and TxCHSE	93.3%	96.9%	-	-	-	-	-	-	-	-	-	-	-
Graduates, TxCHSE, and Continuers	93.9%	97.1%	-	-	-	-	-	-	-	-	-	-	-
4-Year Federal Graduat	tion Ra	te Witho	ut Exclus	ions (Gr 9	-12)								
Class of 2021	90.0%	93.0%	-	-	-	-	-	-	-	-	-	-	-
Class of 2020	90.3%	92.8%	-	-	-	-	-	-	-	-	-	-	-
RHSP/DAP Graduates	(Longit	udinal R	ate)										
Class of 2021	87.5%	-	-	-	-	-	-	-	-	-	-	-	-
Class of 2020	83.0%	-	-	-	-	-	-	-	-	-	-	-	-
FHSP-E Graduates (Lo	ngitudi	nal Rate)										
Class of 2021	3.8%	2.3%	-	-	-	-	-	-	-	-	-	-	-
Class of 2020	4.3%	2.6%	-	-	-	-	-	-	-	-	-	-	-
FHSP-DLA Graduates (Longitu	udinal R	ate)										

Texas Education Agency 2021-22 Attendance, Graduation, and Dropout Rates (TAPR) O HENRY MIDDLE (227901047) - AUSTIN ISD - TRAVIS COUNTY

										Two or			
	Stato	District	Campus	African American	Hispanic		American Indian	Acian	Pacific Islander		Special Ed	Econ Disadv	EB/EI
			Campus	American	пізрапіс	vinte	Inulan	Asian	ISIAIIUEI	Races	Lu	DISauv	LD/LL
Class of 2021	81.9%	89.7%	-	-	-	-	-	-	-	-	-	-	-
Class of 2020	83.5%	91.2%	-	-	-	-	-	-	-	-	-	-	-
RHSP/DAP/FHSP-E/FHS	SP-DLA	Gradua	ates (Long	gitudinal R	ate)								
Class of 2021	85.7%	92.0%	-	-	-	-	-	-	-	-	-	-	-
Class of 2020	87.8%	93.7%	-	-	-	-	-	-	-	-	-	-	-
RHSP/DAP Graduates (Annua	I Rate)											
2020-21	43.8%	0.0%	-	-	-	-	-	-	-	-	-	-	-
2019-20	38.6%	2.8%	-	-	-	-	-	-	-	-	-	-	-
FHSP-E Graduates (An	nual Ra	ate)											
2020-21	3.8%	2.7%	-	-	-	-	-	-	-	-	-	-	-
2019-20	4.4%	2.8%	-	-	-	-	-	-	-	-	-	-	-
FHSP-DLA Graduates (Annual	Rate)											
2020-21	80.4%	87.5%	-	-	-								

Texas Education Agency 2021-22 College, Career, and Military Readiness (CCMR) (TAPR) O HENRY MIDDLE (227901047) - AUSTIN ISD - TRAVIS COUNTY

There is no data for this campus.


Texas Education Agency 2021-22 CCMR-Related Indicators (TAPR) O HENRY MIDDLE (227901047) - AUSTIN ISD - TRAVIS COUNTY

There is no data for this campus.


Texas Education Agency 2021-22 Other Postsecondary Indicators (TAPR) O HENRY MIDDLE (227901047) - AUSTIN ISD - TRAVIS COUNTY

There is no data for this campus.

Texas Education Agency 2021-22 Student Information (TAPR)



Texas Education Agency 2021-22 Student Information (TAPR)



Texas Education Agency 2021-22 Student Information (TAPR) O HENRY MIDDLE (227901047) - AUSTIN ISD - TRAVIS COUNTY

	Non-Special Education Rates			Special Education Rates				
Student Information	Campus	District	State	Campus	District	State		

prmation (TAPR)
AUSTIN ISD - TRAVIS COUNTY

	AUSTIN ISD	- IKA	VIS CO	UNIT
	Campus			
Staff Information	Count/Average		District	State
	73.1	100.0%	100.0%	100.0%
	64.1	87.7%	63.7%	64.1%
reachers	57.5	78.7%	49.5%	49.3%
Professional Support	3.6	4.9%	10.5%	10.7%
Campus Administration (School Leadership)	3.0	4.1%	3.1%	2.9%
Educational Aides:	9.0	12.3%	10.1%	11.1%
Librarians and Counselors (Headcount):				
			83.0	4,194.0
Part-time Libranans	1.0	n/a	27.0	607.0
Full-time Counselors	3.0	n/a	215.0	13,550.0
Part-time Counselors	0.0	n/a	2.0	1,176.0
Total Minority Staff:	22.7	31.0%	58.39	52.19
Teachers by Ethnicity:				
			5.9%	11.270
Ispanic	0.0	15.070		

Texas Education Agency 2021-22 Staff Information (TAPR) O HENRY MIDDLE (227901047) - AUSTIN ISD - TRAVIS COUNTY

	Campus	5		
Staff Information	Count/Average	Percent	District	State
Over 30 Years Experience	2.0	2.0 3.5%		2.9%
Number of Students per Teacher	14.2	n/a	13.8	14.6

Staff Information	Campus	District	State
Experience of Campus Leadership:			
Average Years Experience of Principals	5.0	6.6	6.3
Average Years Experience of Principals with District	5.0	6.2	5.4
Average Years Experience of Assistant Principals	4.5	5.5	5.5
Average Years Experience of Assistant Principals with District	4.5	5.0	4.8
Average Years Experience of Teachers:	11.6	10.4	11.1
Average Years Experience of Teachers with District:	8.7	7.9	7.2
Average Teacher Salary by Years of Experience (regular d	uties only):		
Beginning Teachers	\$52,935	\$50,931	\$51,054
1-5 Years Experience	\$54,073	\$53,753	\$54,577
6-10 Years Experience	\$53,206	\$55,764	\$57,746
11-20 Years Experience	\$55,847	\$56,873	\$61,377
21-30 Years Experience	\$61,992	\$61,418	\$65,949
Over 30 Years Experience	\$72,311	\$71,664	\$71,111
Average Actual Salaries (regular duties only):			
Teachers	\$56,091	\$56,424	\$58,887
Professional Support	\$64,337	\$74,370	\$69,505
Campus Administration (School Leadership)	\$96,086	\$91,811	\$84,990
Instructional Staff Percent:	n/a	62.4%	64.9%
Contracted Instructional Staff (not incl. above):	0.0	15.0	2,113.6

	Campus						
Program Information	Count	Percent	District	State			
Teachers by Program (population served):							
Bilingual/ESL Education	0.9	1.5%	24.4%	6.2%			
Career and Technical Education	4.9	8.6%	4.1%	5.2%			
Compensatory Education	0.0	0.0%	0.3%	3.0%			
Gifted and Talented Education	0.0	0.0%	0.0%	1.7%			
Regular Education	27.9	48.6%	46.0%	70.8%			

Texas Education Agency 2021-22 Staff Information (TAPR) O HENRY MIDDLE (227901047) - AUSTIN ISD - TRAVIS COUNTY

	Cam	npus		
Program Information	Count	Percent	District	State
Special Education	13.7	23.8%	16.6%	9.6%
Other	10.1	17.5%	8.5%	3.5%

- Indicates there are no students in the group.

* Indicates results are masked due to small numbers to protect student confidentiality.

** When only one student disability or assessment group is masked, then the second smallest student disability or assessment group is masked regardless of size.

n/a Indicates data reporting is not applicable for this group.

? Indicates that the data for this item were statistically improbable or were reported outside a reasonable range.

Link to: PEIMS Financial Standard Reports 2020-21 Financial Actual Report

(To open link in a new window, press the "Ctrl" key and click on the link.)