2021-22 Texas Academic Performance Report (TAPR)

District Name: AUSTIN ISD

Campus Name: BOWIE H S

Campus Number: 227901013

2022 Accountability Rating: A

Distinction Designations:

Academic Achievement in Science

Academic Achievement in Social Studies

This page is intentionally blank.


Texas Education Agency 2021-22 STAAR Performance (TAPR) BOWIE H S (227901013) - AUSTIN ISD - TRAVIS COUNTY

Schoo Year	ol • State	e District	Campus	African American	Hispanic	White	American Indian	Asian	Pacific Islander	Two or More Races	Special Ed (Current)	Special Ed (Former)	Continu- ously Enroll72y	
									İ	ĺ				

Texas Education Agency 2021-22 STAAR Performance (TAPR) 30WIE H S (227901013) - AUSTIN ISD - TRAVIS COUNTY

	School Year	State	Campus	African American	Hispanic		American Indian		Pacific Islander		Special Ed (Current)	Ed	ously	Non- Continu- ously Enrolled	Econ	EB EL (Current & Monitored)
At Meets Grade Level or Above	2022	42%	58%	23%	49%	62%	*	88%	*	61%	22%	50%	60%	41%	30%	46%
	2021	37%	49%	0%	41%	53%	*	64%	*	70%	22%	60%	53%	24%	30%	5%
At Masters Grade Level	2022	20%	26%	14%	18%	30%	*	48%	*	22%	7%	14%	27%	20%	12%	26%
	2021	18%	16%	0%	10%	17%	*	33%	*	26%	7%	20%	17%	7%	6%	0%
All Grades Science																

Texas Education Agency 2021-22 Progress (TAPR)



Texas Education Agency 2021-22 Bilingual Education/English as a Second Language (Current EB Students/EL) (TAPR) BOWIE H S (227901013) - AUSTIN ISD - TRAVIS COUNTY

Due to the cancellation of spring 2020 STAAR, 2022 and 2019 School progress and STAAR progress measure data are shown.

				Total	BE-Trans				ALP		ESL				
School				Bilingual	Early	BE-Trans	BE-Dual	BE-Dual	Bilingual	Total	Content-	ESL			
Year	State	District	Campus	Education	Exit	Late Exit	Two-Way	One-Way	(Exception)	ESL	Based	Pull-Out			

Texas Education Agency 2021-22 Bilingual Education/English as a Second Language (Current EB Students/EL) (TAPR) BOWIE H S (227901013) - AUSTIN ISD - TRAVIS COUNTY

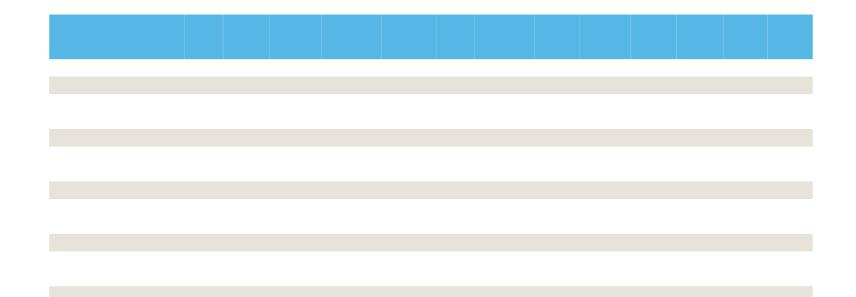
Due to the cancellation of spring 2020 STAAR, 2022 and 2019 School progress and STAAR progress measure data are shown.

	School Year		District	Campus	Total Bilingual Education	BE-Trans Early Exit	BE-Trans			ALP Bilingual (Exception)		ESL Content- Based	ESL Pull-Out		EB/EL with Parental Denial		Total EB/EL (Current)	Monitored & Former EB/EL
At Meets Grade Level or Above	2022	50%	53%	93%	-	-	-	-	-	-	69%	-	69%	-	*	93%	69%	95%
	2021	49%	58%	94%	-	-	_	-	-	-	58%	-	58%	-	-	94%	58%	90%
At Masters Grade Level	2022	30%	35%	78%	-	-	_	-	-	-	54%	-	54%	-	*	79%	54%	79%
	2021	29%	39%	80%	-	-	-	-	-	-	33%	-	33%	-	-	81%	33%	62%
					Sc	chool Prog	gress Dom	ain - Acad	emic Grow	th Score								
All Grades Both Subjects	2022	74%	76%	72%	-	-	_	-	-	-	66%	-	66%	-	-	73%	63%	65%
	2019	69%	68%	83%	-	-	_	-	-		87%	-	87%		*		88%	
All Grades ELA/Reading	2022	78%	78%	71%	-	-	-	-	-	-	68%	-	68%	-	-	72%	63%	66%

Texas Education Agency 2021-22 STAAR Participation (TAPR) BOWIE H S (227901013) - AUSTIN ISD - TRAVIS COUNTY

	State	District	Campus	African American	Hispanic		American Indian	Asian	Pacific Islander	Two or More Races	Special Ed (Current)	Ed	Continu- ously Enrolled	Non- Continu- ously Enrolled	Econ Disadv	EB €EL (Current & Monitored)
Not Included in Accountability: Mobile	4%	2%	0%	0%	0%	1%	*	0%	*	0%	0%	0%	0%	2%	1%	0%
Not Included in Accountability: Other Exclusions	0%	0%	0%	0%	0%	0%	*	0%	*	0%	0%	0%	0%	1%	1%	4%
Not Tested	12%	36%	14%	21%	13%	15%	*	6%	*	21%	24%	29%	12%	28%	22%	13%
Absent	2%	3%	0%	0%	0%	0%	*	0%	*	0%	0%	0%	0%	0%	0%	0%
Other	10%	33%	14%	21%	13%	15%	*	6%	*	21%	24%	29%	12%	28%	22%	13%
Science																
Assessment Participant	87%	58%	90%	89%	91%	90%	*	94%	*	81%	84%	86%	91%	84%	86%	88%
Included in Accountability	84%	57%	89%	79%	90%	90%	*	94%	*	81%	83%	86%	91%	80%	84%	85%
Not Included in Accountability: Mobile	3%	2%	1%	11%	1%	0%	*	0%	*	0%	1%	0%	0%	3%	2%	0%
Not Included in Accountability: Other Exclusions	0%	0%	0%	0%	0%	0%	*	0%	*	0%	0%	0%	0%	1%	1%	4%
Not Tested	13%	42%	10%	11%	9%	10%	*	6%	*	19%	16%	14%	9%	16%	14%	12%
Absent	2%	3%	0%	0%	0%	0%	*	0%	*	0%	0%	0%	0%	0%	0%	0%
Other	10%	38%	10%	11%	9%	10%	*	6%	*	19%	16%	14%	9%	16%	14%	12%
Social Studies																
Assessment Participant	87%	56%	92%	89%	91%	93%	*	91%	*	100%	80%	100%	93%	85%	86%	89%
Included in Accountability	84%	55%	92%	89%	90%	93%	*	89%	*	100%	80%	100%	93%	83%	85%	81%
Not Included in Accountability: Mobile	3%	1%	0%	0%	0%	0%	*	0%	*	0%	0%	0%	0%	0%	0%	0%
Not Included in Accountability: Other Exclusions	0%	0%	0%	0%	0%	0%	*	2%	*	0%	0%	0%	0%	2%	1%	7%
Not Tested	13%	44%	8%	11%	9%	7%	*	9 %	*	0%	20%	0%	7%	15%	14%	11%
Absent	3%	4%	0%	0%	0%	0%	*	0%	*	0%	0%	0%	0%	0%	0%	0%
Other	10%	40%	8%	11%	9%	7%	*	9%	*	0%	20%	0%	7%	15%	14%	11%
Accelerated Testers																

Texas Education Agency



Texas Education Agency 2021-22 Graduation Profile (TAPR) BOWIE H S (227901013) - AUSTIN ISD - TRAVIS COUNTY

		Campus Percent		
Graduates€(2020-21 Annual Gradu	uates)			
Total Graduates	667	100.0%	4,515	358,842
By Ethnicity:				
African American	14	2.1%	317	44,018
Hispanic	215	32.2%	2,313	183,306
White	377	56.5%	1,520	103,898
American Indian	2			

Texas Education Agency 2021-22 College, Career, and Military Readiness (CCMR) (TAPR) BOWIE H S (227901013) - AUSTIN ISD - TRAVIS COUNTY

Academic Year	State	District						

Texas Education Agency 2021-22 College, Career, and Military Readiness (CCMR) (TAPR) BOWIE H S (227901013) - AUSTIN ISD - TRAVIS COUNTY

Academic Year	State	District	Campus	African American	Hispanic	Whate 22	69.85 516.	.24 Td (A	merican)	0 d 1 J .1	15 Td (ΓE7.87	356.4 5	06.0Indi <i>i</i>	mericar	ר)Tj ET 0.	808 0.{

Texas Education Agency 2021-22 CCMR-Related Indicators (TAPR) BOWIE H S (227901013) - AUSTIN ISD - TRAVIS COUNTY

											Two or			
	Academic			_	African			American		Pacific	More			
	Year	State	District	Campus	American	Hispanic	White	Indian	Asian	Islander	Races	Ed	Disadv	EB/EL




Texas Education Agency 2021-22 Student Information (TAPR) BOWIE H S (227901013) - AUSTIN ISD - TRAVIS COUNTY

		Mem	bership)		Enro	llment	
	Car	npus			Car	npus		
Student Information	Count	Percent	District	State	Count	Percent	District	State
Total Students	2,826	100.0%	71,883	5,402,928	2,828	100.0%	74,602	5,427,370

Texas Education Agency 2021-22 Student Information (TAPR) BOWIE H S (227901013) - AUSTIN ISD - TRAVIS COUNTY

	on-Speci ation Rat		ial Educ Rates	ation



Texas Education Agency 2021-22 Staff Information (TAPR) BOWIE H S (227901013) - AUSTIN ISD - TRAVIS COUNTY

	Campus			
Program Information	Count	Percent	District	State
Special Education	19.2	11.5%	16.6%	9.6%
Other	29.1	17.4%	8.5%	3.5%

- Indicates there are no students in the group.

* Indicates results are masked due to small numbers to protect student confidentiality.

** When only one student disability or assessment group is masked, then the second smallest student disability or assessment group is masked regardless of size.

n/a Indicates data reporting is not applicable for this group.

? Indicates that the data for this item were statistically improbable or were reported outside a reasonable range.

Link to: PEIMS Financial Standard Reports 2020-21 Financial Actual Report

(To open link in a new window, press the "Ctrl" key and click on the link.)