2020-21 Texas Academic Performance Report (TAPR)


District Name: AUSTIN ISD

Campus Name: SUNSET VALLEY EL

Campus Number: 227901158

2021 Accountability Rating: Not Rated: Declared State of Disaster

This page is intentionally blank.



Texas Education Agency 2020-21 STAAR Performance (TAPR) SUNSET VALLEY EL (227901158) - AUSTIN ISD - TRAVIS COUNTY

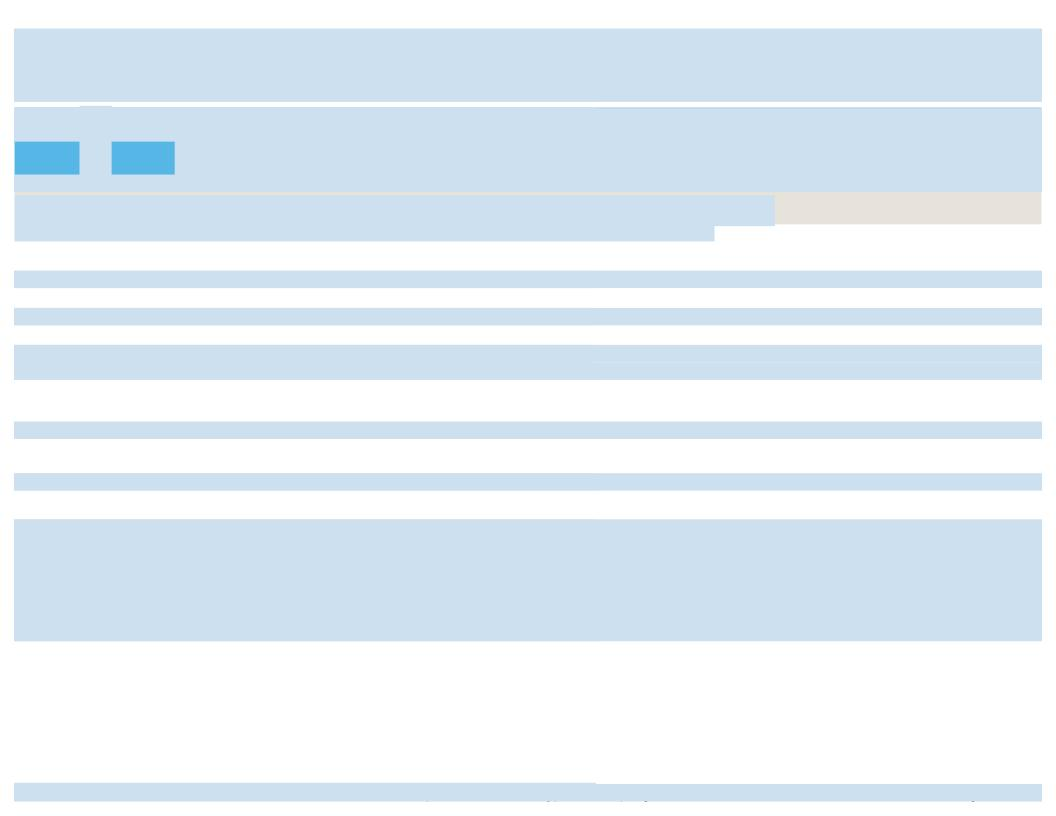
Due to the cancellation of spring 2020 STAAR, 2021 and 2019 STAAR data are shown.

- * Indicates results are masked due to small numbers to protect student confidentiality.
- Indicates there are no students in the group.
- + Indicates that rates for reading and mathematics are based on the cumulative results from the first and second administrations of STAAR.

Texas Education Agency 2020-21 Bilingual Education/English as a Second Language (Current EB Students/EL) (TAPR) SUNSET VALLEY EL (227901158) - AUSTIN ISD - TRAVIS COUNTY

Due to the cancellation of spring 2020 STAAR, 2021 and 2019 STAAR data are shown.

- * Indicates results are masked due to small numbers to protect student confidentiality.
- Indicates there are no students in the group.
 Blank cell indicates there are no data available in the group.



Texas Education Agency 2020-21 Attendance, Graduation, and Dropout Rates (TAPR) SUNSET VALLEY EL (227901158) - AUSTIN ISD - TRAVIS COUNTY

			State	District	Campus	African American	Hispanic		American Indian	Asian	Pacific Islander		Special Ed	Econ Disadv	EB/EL
		Attendance Rate													
		2019-20	98.3%	98.3%	99.4%	99.7%	99.3%	99.5%	-	*	-	99.4%	98.9%	99.2%	99.3%
		2018-19	95.4%	95.0%	96.4%	98.0%	96.2%	96.6%	-	*	-	96.4%	96.5%	96.2%	96.3%
		Chronic Absenteeism													
		2019-20	6.7%	8.9%	0.5%	0.0%	0.9%	0.0%	-	0.0%	-	0.0%	0.0%	0.5%	0.0%
		2018-19	11.4%	13.2%	3.9%	0.0%	4.5%	2.6%	-	*	-	8.3%	3.1%	5.5%	4.3%
ut		Annual Dropout Rate (Gr 7-8)												
20		2019-20	0.5%	0.5%	-	-	-	-	-	-	-	-	-	-	-
	2 ØG8-19	2018-19	0.4%	0.2%	-	-	-	6	7% -	-	-	-	-	-	
	∠ ((Ub8-19	2018-19	0.4%	0.2%	-	-	-	6.	.7%	-	-	-	-	-	

Texas Education Agency 2020-21 Attendance, Graduation, and Dropout Rates (TAPR) SUNSET VALLEY EL (227901158) - AUSTIN ISD - TRAVIS COUNTY

	State	District	Campus	African American	Hispanic	White	American Indian		Pacific Islander		Special Ed	Econ Disadv	EB/EL
Graduates, TxCHSE, and Continuers	93.9%	97.2%	-	-	-	-	-	-	-	-	-	-	-
Class of 2018													
Graduated	92.2%	95.8%	-	-	-	-	-	-	-	-	-	-	-
Received TxCHSE	0.6%	0.7%	-	-	-	-	-	-	-	-	-	-	-
Continued HS	1.1%	0.5%	-	-	-	-	-	-	-	-	-	-	-
Dropped Out	6.1%	3.0%	-	-	-	-	-	-	-	-	-	-	-
Graduates and TxCHSE	92.8%	96.5%	-	-	-	-	-	-	-	-	-	-	-
Graduates, TxCHSE, and Continuers	93.9%	97.0%	-	-	-	-	-	-	-	-	-	-	-
6-Year Extended Longi	tudinal	Rate (G	r 9-12)										
Class of 2018													
Graduated	92.6%	96.1%	-	-	-	-	-	-	-	-	-	-	-
Received TxCHSE	0.7%	0.8%	-	-	-	-							

Texas Education Agency 2020-21 Attendance, Graduation, and Dropout Rates (TAPR) SUNSET VALLEY EL (227901158) - AUSTIN ISD - TRAVIS COUNTY

									Two or			
State	District	Campus		Hispanic	White							EB/EL
83.5%		-	-	-	-	-	-	-	-	-	-	-
83.5%	90.3%	-	-	-	-	-	-	-	-	-	-	-
RHSP/DAP/FHSP-E/FHSP-DLA Graduates (Longitudinal Rate)												
87.8%	93.7%	-	-	-	-	-	-	-	-	-	-	-
87.6%	92.3%	-	-	-	-	-	-	-	-	-	-	-
Annual	l Rate)											
38.6%	2.8%	-	-	-	-	-	-	-	-	-	-	-
32.7%	6.4%	-	-	-	-	-	-	-	-	-	-	-
nual Ra	ite)											
4.4%	2.8%	-	-	-	-	-	-	-	-	-	-	-
4.4%	2.0%	-	-	-	-	-	-	-	-	-	-	-
FHSP-DLA Graduates (Annual Rate)												
81.8%	89.4%	-	-	-	-	-	-	-	-	-	-	-
82.1%	88.2%	-	-	-	-	-	-	-	-	-	-	-
	83.5% 83.5% 6P-DLA 87.8% 87.6% Annua 38.6% 32.7% hual Ra 4.4% 4.4% Annual 81.8%	83.5% 91.2% 83.5% 90.3% 6P-DLA Gradua 87.8% 93.7% 87.6% 92.3% Annual Rate) 38.6% 2.8% 32.7% 6.4% aual Rate) 4.4% 2.8% 4.4% 2.0% Annual Rate) 81.8% 89.4%	83.5% 91.2% - 83.5% 90.3% - 6P-DLA Graduates (Longaras) - 87.6% 93.7% - 87.6% 92.3% - Annual Rate) 38.6% 2.8% - 32.7% 6.4% - nual Rate) 4.4% 2.8% - 4.4% 2.0% - Annual Rate) 81.8% 89.4% -	83.5% 91.2%	State District Campus American Hispanic 83.5% 91.2% - - - 83.5% 90.3% - - - 6P-DLA Graduates (Longitudinal Rate) 87.6% 93.7% - - - 87.6% 92.3% - - - - Annual Rate) - - - - 32.7% 6.4% - - - - 32.7% 6.4% - - - - 4.4% 2.8% - - - - 4.4% 2.0% - - - - Annual Rate) - - - - - 81.8% 89.4% - - - -	State District Campus American Hispanic White 83.5% 91.2% - - - - 83.5% 90.3% - - - - - 6P-DLA Graduates (Longitudinal Rate) -	State District Campus American Hispanic White Indian 83.5% 91.2% - - - - - 83.5% 90.3% - - - - - - 6P-DLA Graduates (Longitudinal Rate) 87.6% 93.7% -	State District Campus American Hispanic White Indian Asian 83.5% 91.2% - - - - - - 83.5% 90.3% - - - - - - 6P-DLA Graduates (Longitudinal Rate) -	State District Campus American Hispanic White Indian Asian Islander 83.5% 91.2% -	Name	African	Name

Graduates

202(1 Graduation Agency 1 Graduation Profile (7 R) 2011: TIN I: - TRAVIS COUNT

			npus unt	Car Per	s District t Count	ite unt
	Graduates.,	ual Gradua)			
Total Graduates						
			·			

Count

Texas Education Agency 2020-21 College, Career, and Military Readiness (CCMR) (TAPR) SUNSET VALLEY EL (227901158) - AUSTIN ISD - TRAVIS COUNTY


There is no data for this campus.

Texas Education Agency 2020-21 CCMR-Related Indicators (TAPR) SUNSET VALLEY EL (227901158) - AUSTIN ISD - TRAVIS COUNTY

There is no data for this campus.

Texas Education Agency 2020-21 Other Postsecondary Indicators (TAPR) SUNSET VALLEY EL (227901158) - AUSTIN ISD - TRAVIS COUNTY

There is no data for this campus.




Texas Education Agency 2020-21 Student Information (TAPR) SUNSET VALLEY EL (227901158) - AUSTIN ISD - TRAVIS COUNTY

		Mem	bership		Enrollment			
	Car	mpus			Campus			
Student Information	Count	Percent	District	State	Count	Percent	District	State
Homeless	5	1.0%	0.8%	1.1%	5	1.0%	0.8%	1.1%
Immigrant	13	2.7%	6.4%	2.0%	13	2.7%	6.4%	2.0%
Migrant	0	0.0%	0.0%	0.3%	0	0.0%	0.0%	0.3%
Title I	5	1.0%	39.4%	64.5%	5	1.0%	39.4%	64.5%
Military Connected	4	0.8%	0.3%	2.7%	4	0.8%	0.3%	2.7%
At-Risk	174	35.8%	47.2%	49.2%	174	35.8%	47.2%	49.1%
Students by Instructional Program:								
Bilingual/ESL Education	470	96.7%	31.2%	21.0%	470	96.7%	31.2%	20.9%
Gifted and Talented Education	52	10.7%	12.3%	8.3%	52	10.7%	12.3%	8.3%
Special Education	61	12.6%	13.3%	11.1%	61	12.6%	13.4%	11.3%
Students with Disabilities								

Texas Education Agency 2020-21 Student Information (TAPR) SUNSET VALLEY EL (227901158) - AUSTIN ISD - TRAVIS COUNTY

		n-Specia tion Rate		Special Education Rates					
Student Information	Campus	District	State	Campus	District	State			
Retention Rates by Grade:									
Kindergarten	0.0%	0.9%	1.4%	0.0%	2.2%	4.8%			
Grade 1	1.2%	0.6%	1.9%	0.0%	2.1%	3.2%			
Grade 2	0.0%	0.5%	1.0%	0.0%	0.5%	1.4%			
Grade 3	0.0%	0.2%	0.5%	0.0%	0.2%	0.6%			

Texas Education Agency 2020-21 Staff Information (TAPR) SUNSET VALLEY EL (227901158) - AUSTIN ISD - TRAVIS COUNTY



Texas Education Agency 2020-21 Staff Information (TAPR) SUNSET VALLEY EL (227901158) - AUSTIN ISD - TRAVIS COUNTY

	Campus	Campus		
Staff Information	Count/Average	Percent	District	State
Number of Students per Teacher	12.7	n/a	13.6	14.5

Staff Information	Campus	District	State
Experience of Campus Leadership:			
Average Years Experience of Principals	2.0	6.4	6.4
Average Years Experience of Principals with District	2.0	6.1	5.5
Average Years Experience of Assistant Principals	13.0	5.5	5.5
Average Years Experience of Assistant Principals with District	13.0	5.1	4.8
Average Years Experience of Teachers:			

Texas Education Agency 2020-21 Staff Information (TAPR) SUNSET VALLEY EL (227901158) - AUSTIN ISD - TRAVIS COUNTY

- Indicates there are no students in the group.
- Indicates results are masked due to small numbers to protect student confidentiality.
- ** When only one student disability or assessment group is masked, then the second smallest student disability or assessment group is masked regardless of size.

 n/a Indicates data reporting is not applicable for this group.
- ? Indicates that the data for this item were statistically improbable or were reported outside a reasonable range.

Link to: PEIMS Financial Standard Reports 2019-20 Financial Actual Report

(To open link in a new window, press the "Ctrl" key and click on the link.)