# 2020-21 Texas Academic Performance Report (TAPR)


District Name: AUSTIN ISD

Campus Name: BAILEY MIDDLE

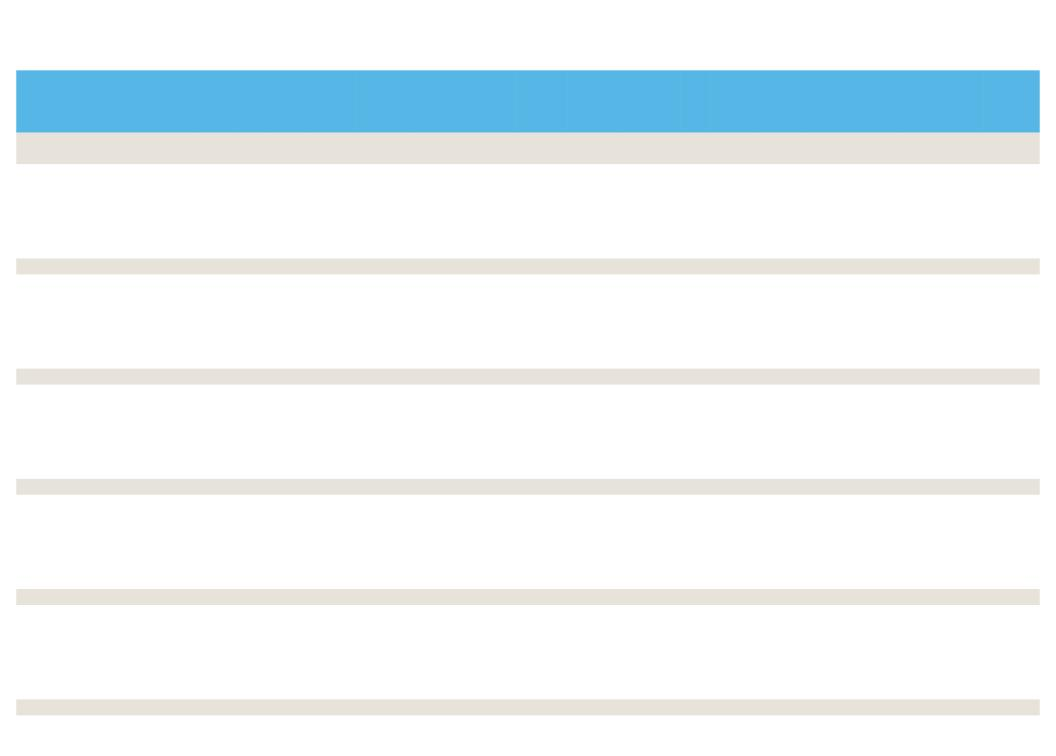
Campus Number: 227901059

2021 Accountability Rating: Not Rated: Declared State of Disaster

This page is intentionally blank.



State		_	ously



#### Texas Education Agency 2020-21 Bilingual Education/English as a Second Language (Current EB Students/EL) (TAPR) BAILEY MIDDLE (227901059) - AUSTIN ISD - TRAVIS COUNTY

Due to the cancellation of spring 2020 STAAR, 2021 and 2019 STAAR data are shown.

																EB/EL			Monitored
١						Total	BE-Trans				ALP		ESL		ALP	with		Total	&
	ESL	School				Bilingual	Early	<b>BE-Trans</b>	BE-Dual	BE-Dual	Bilingual	Total	Content-	ESL	ESL	Parental	Never	EB/EL	Former
		Year	State	District	Campus	Education	Exit	Late Exit	Two-Way	One-Way	(Exception)	ESL	Based	Pull-Out	(Waiver)	Denial	EB/EL	(Current)	EB/EL
	At Approaches Grade Level or Above	2021	73%	77%	59%	-	-	-	-	-	-	*							

#### Texas Education Agency 2020-21 STAAR Participation (TAPR) BAILEY MIDDLE (227901059) - AUSTIN ISD - TRAVIS COUNTY

Due to the cancellation of spring 2020 STAAR, 2021 and 2019 STAAR data are shown.

	State	District	Campus	African American		TAAR	Participati		Pacific Islander	Two or More Races	Special Ed (Current)	Ed	Continu- ously Enrolled	ously	Econ	EB/EL (Current & Monitored)
AUCTacta						(All G	rades)									
All€Tests	000/	4.004	0.407	010/	0.007	050/	050/	E 40/	*	2004	070/	450/	2004	400/	2004	E40/
Assessment Participant	88%		34%			35%				38%	37%					51%
Included in Accountability	83%	58%	32%	30%	30%	34%	0%	49%	*	38%	34%	45%	32%	35%	29%	43%
Not Included in Accountability: Mobile	3%	2%	1%	0%	1%	1%	25%	5%	*	0%	2%	0%	0%	5%	1%	0%
Not Included in Accountability: Other Exclusions	1%	2%	1%	1%	1%	0%	0%	0%	*	0%	1%	0%	1%	2%	1%	8%
Not Tested	12%	38%	66%	69%	67%	65%	75%	46%	*	62%	63%	55%	68%	58%	68%	49%
Absent	2%	3%	3%	2%	3%	2%	0%	1%	*	2%	4%	2%	3%	3%	5%	3%
Other	10%	35%	63%	68%	64%	62%	75%	45%	*	61%	60%	53%	65%	55%	63%	46%
					2019 S		Participati rades)	on								
All€Tests																
Assessment Participant	99%	99%	99%	99%	99%	100%	100%	100%	100%	100%	98%	100%	100%	99%	99%	100%
Included in Accountability	94%	93%	97%	98%	96%	98%	100%	95%	100%	100%	95%	100%	98%	93%	95%	95%
Not Included in Accountability: Mobile	4%	4%	2%	1%	3%	1%	0%	5%	0%	0%	3%	0%				

#### Texas Education Agency 2020-21 Attendance, Graduation, and Dropout Rates (TAPR) BAILEY MIDDLE (227901059) - AUSTIN ISD - TRAVIS COUNTY

Sta	te District Campus	African		

#### Texas Education Agency 2020-21 Attendance, Graduation, and Dropout Rates (TAPR) BAILEY MIDDLE (227901059) - AUSTIN ISD - TRAVIS COUNTY

	State	District	Campus	African American	Hispanic	White	American Indian	Asian	Pacific Islander	Two or More Races	Special Ed	Econ Disadv	EB/EL
Class of 2020	83.5%	91.2%	-	-	-								

#### Texas Education Agency 2020-21 Graduation Profile (TAPR) BAILEY MIDDLE (227901059) - AUSTIN ISD - TRAVIS COUNTY

				Campus Count	Campus Percent	District Count	State Count
		Graduates € (2019-20	Annual Gradu	ıates)			
To	otal Graduates			-	-	4,530	360,220
B	y Ethnicity:						
- Af	frican American			-	-	343	44,729
Hi	ispanic			-	-	2,337	184,060
W	/hite			-	-	1,473	105,215
Ar	merican Indian			-	-	1,4731,47	73

## Texas Education Agency

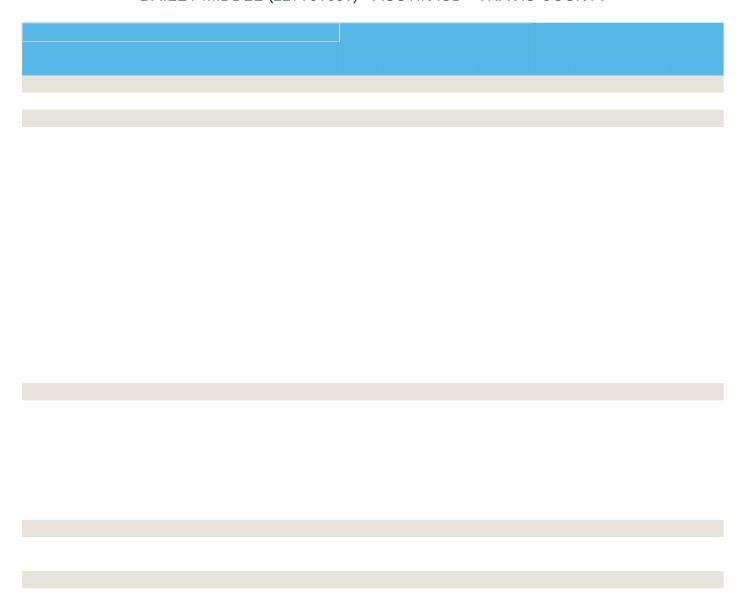
#### Texas Education Agency 2020-21 CCMR-Related Indicators (TAPR) BAILEY MIDDLE (227901059) - AUSTIN ISD - TRAVIS COUNTY

There is no data for this campus.

### Texas Education Agency 2020-21 Other Postsecondary Indicators (TAPR) BAILEY MIDDLE (227901059) - AUSTIN ISD - TRAVIS COUNTY

There is no data for this campus.

#### Texas Education Agency 2020-21 Student Information (TAPR) BAILEY MIDDLE (227901059) - AUSTIN ISD - TRAVIS COUNTY



### Texas Education Agency 2020-21 Student Information (TAPR) BAILEY MIDDLE (227901059) - AUSTIN ISD - TRAVIS COUNTY

		n-Specia		Special Education				
	Educa	tion Rate	es	Rates				
Student								
Information	Campus	District	State	Campus	District	State		
Retention Ra	ates by G	rade:						
Kindergarten	-	0.9%	1.4%	-	2.2%	4.8%		
Grade 1	-	0.6%	1.9%	-	2.1%	3.2%		
Grade 2	-	0.5%	1.0%	-	0.5%	1.4%		
Grade 3	-	0.2%	0.5%	-	0.2%	0.6%		
Grade 4	-	0.1%	0.3%	-	0.6%	0.4%		
Grade 5	-	0.1%	0.2%	-	0.5%	0.3%		
Grade 6	0.0%	0.0%	0.2%	0.0%	0.0%	0.3%		
Grade 7	0.4%	0.2%	0.3%	0.0%	0.0%	0.3%		
Grade 8	0.0%	0.0%	0.2%	0.0%	0.0%	0.4%		
Grade 9	-	2.3%	4.7%	-	6.9%	7.8%		

Class Size Averages by Grade and Subject (Derived from teacher responsibility records):

Class Size Information	Campus	District	State
Elementary:			
Kindergarten	-	17.1	17.7
Grade 1	-	17.4	18.0
Grade 2	-	16.4	18.0
Grade 3	-	16.4	18.2
Grade 4	-	17.0	18.3
Grade 5	-	21.0	19.8
Grade 6	23.5	19.5	19.4
Secondary:			
English/Language Arts	24.5	15.8	15.7
Foreign Languages	21.3	18.9	17.8
Mathematics	22.0	17.2	16.9
Science	24.5	19.0	17.9
Social Studies	23.5	18.2	18.3

#### Texas Education Agency 2020-21 Staff Information (TAPR) BAILEY MIDDLE (227901059) - AUSTIN ISD - TRAVIS COUNTY

	Campus
Staff Information	Count/Average

#### **Texas Education Agency**