2020-21 Texas Academic Performance Report (TAPR)

District Name: AUSTIN ISD

Campus Name: BURNET MIDDLE

Campus Number: 227901046

2021 Accountability Rating: Not Rated: Declared State of Disaster

This page is intentionally blank.

Texas Education Agency 2020-21 STAAR Performance (TAPR) BURNET MIDDLE (227901046) - AUSTIN ISD - TRAVIS COUNTY

Due to the cancellation of spring 2020 STAAR, 2021 and 2019 STAAR data are shown.

So	chool Year State District Campus	

as Education Agency AAR Performance (TAPR) 01046) - AUSTIN ISD - TRAVIS COUNTY

2020 STAAR, 2021 and 2019 STAAR data are shown.


nic	White	American Indian		Pacific Islander	Two or More Races	Special Ed (Current)	Ed	Continu- ously Enrolled	ously	Econ Disadv	EB/EL (Current & Monitored)
1%	0%	-	17%	-	*	6%	*	2%	1%	1%	1%
9%	12%	*	50%	-	0%	7%	11%	9%	9%	9%	10%
6%	*	-	-	-	-	30%	-	23%	5%	15%	14%
9%	18%	*	*	-	*	17%	*	49%	34%	46%	45%
6%	*	-	-	-	-	20%	-	8%	2%	6%	5%
8%	9%	*	*	-	*	15%	*	20%	10%	18%	18%
0%	*	-	-	-	-	0%	-	0%	0%	0%	0%
2%	0%	*	*	-	*	4%	*	3%	3%	3%	3%

Texas Education Agency 2018-19 Progress (TAPR) BURNET MIDDLE (227901046) - AUSTIN ISD - TRAVIS COUNTY

Due to the cancellation of spring 2020 STAAR, 2019 and 2018 progress data are shown.

	School Year		District	Campus	African American	Hispanic		American Indian		Pacific Islander	More		Ed	ously	ously	Econ	EB/EL (Current & Monitored)
				Schoo	ol Progress	s Domain	- Acad	emic Grow	th Scc	re by Gra	ade and	Subject					
Grade 6 ELA/Reading	2019	42															

Texas Education Agency





Texas Education Agency 2020-21 STAAR Participation (TAPR) BURNET MIDDLE (227901046) - AUSTIN ISD - TRAVIS COUNTY

Due to the cancellation of spring 2020 STAAR, 2021 and 2019 STAAR data are shown.

State District	Ai Campus Am	frican nerican His	panic Whit	American e Indian	Asian	Pacific Islander	Two or More Races	Special Ed (Current)	Special Ed (Former)	Continu- ously Enrolled	Non- Continu- ously Enrolled	Econ Disadv	EB/EL (Current & Monitored)
			2021										

Texas Education Agency 2020-21 Attendance, Graduation, and Dropout Rates (TAPR) BURNET MIDDLE (227901046) - AUSTIN ISD - TRAVIS COUNTY

State District		

Texas Education Agency 2020-21 College, Career, and Military Readiness (CCMR) (TAPR) BURNET MIDDLE (227901046) - AUSTIN ISD - TRAVIS COUNTY

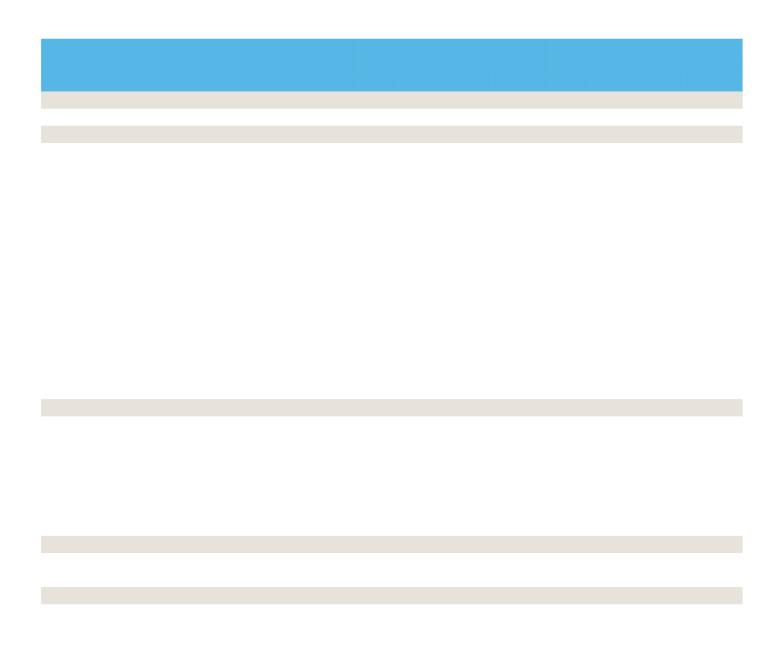
There is no data for this campus.

Texas Education Agency 2020-21 CCMR-Related Indicators (TAPR) BURNET MIDDLE (227901046) - AUSTIN ISD - TRAVIS COUNTY

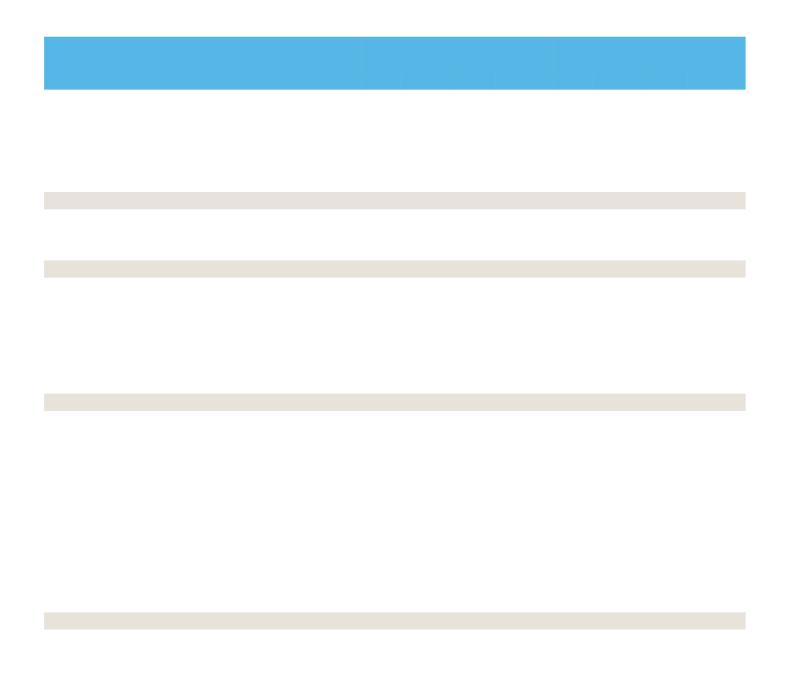
There is no data for this campus.

Texas Education Agency 2020-21 Other Postsecondary Indicators (TAPR) BURNET MIDDLE (227901046) - AUSTIN ISD - TRAVIS COUNTY


There is no data for this campus.



Texas Education Agency



Texas Education Agency



Texas Education Agency 2020-21 Staff Information (TAPR) BURNET MIDDLE (227901046) - AUSTIN ISD - TRAVIS COUNTY

	Campus			
Staff Information	Count/Average	Percent	District	State
Number of Students per Teacher	13.1	n/a	13.6	14.5

Staff Information	Campus	District	State
Experience of Campus			

Texas Education Agency 2020-21 Staff Information (TAPR) BURNET MIDDLE (227901046) - AUSTIN ISD - TRAVIS COUNTY

- Indicates there are no students in the group.
- * Indicates results are masked due to small numbers to protect student confidentiality.
- ** When only one student disability or assessment group is masked, then the second smallest student disability or assessment group is masked regardless of size.

 n/a Indicates data reporting is not applicable for this group.
- ? Indicates that the data for this item were statistically improbable or were reported outside a reasonable range.

Link to: PEIMS Financial Standard Reports 2019-20 Financial Actual Report

(To open link in a new window, press the "Ctrl" key and click on the link.)