2020-21 Texas Academic Performance Report (TAPR)

District Name: AUSTIN ISD

Campus Name: LBJ ECHS

Campus Number: 227901014

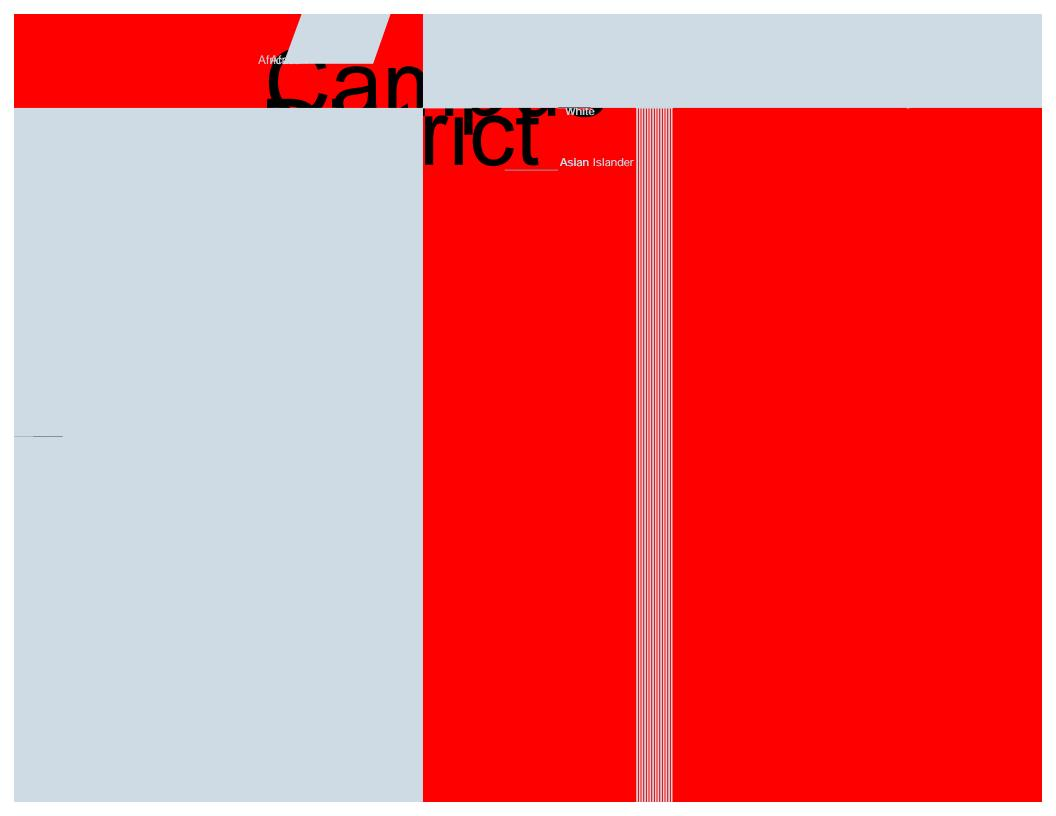
2021 Accountability Rating: Not Rated: Declared State of Disaster

This page is intentionally blank.



Texas Education Agency 2020-21 STAAR Performance (TAPR) LBJ ECHS (227901014) - AUSTIN ISD - TRAVIS COUNTY

Due to the cancellation of spring 2020 STAAR, 2021 and 2019 STAAR data are shown.





TEA | Governance and Accountability | Performance Reporting



Texas Education Agency 2020-21 Attendance, Graduation, and Dropout Rates (TAPR) LBJ ECHS (227901014) - AUSTIN ISD - TRAVIS COUNTY

State District Campus		



Texas Education Agency 2020-21 Attendance, Graduation, and Dropout Rates (TAPR) LBJ ECHS (227901014) - AUSTIN ISD - TRAVIS COUNTY

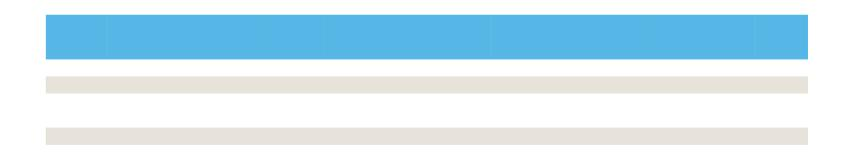
	State	District	Campus	African American	Hispanic		American Indian		Pacific Islander		Special	Econ Disadv	EB/EL
Class of 2020	87.8%	93.7%	100.0%	100.0%	100.0%	*	-	*	-	*	100.0%	100.0%	100.0%
Class of 2019	87.6%	92.3%	98.0%	98.4%	97.7%	*	-	-	-	-	88.2%	98.3%	100.0%
RHSP/DAP Graduates (Annual Rate)													
2019-20	38.6%	2.8%	-	-	-	-	-	-	-	-	-	-	-
2018-19	32.7%	6.4%	*	*	-	-	-	-	-	-	*	*	-
FHSP-E Graduates (An	FHSP-E Graduates (Annual Rate)												
2019-20	4.4%	2.8%	10.4%	12.7%	9.8%	*	-	*	-	*	50.0%	12.8%	5.7%
2018-19	4.4%	2.0%	8.6%	6.3%	9.3%	*	-	-	-	-	29.4%	9.6%	6.5%

Texas Education Agency 2020-21 Graduation Profile (TAPR) LBJ ECHS (227901014) - AUSTIN ISD - TRAVIS COUNTY

		Campus Percent		State Count
Graduates€(2019-20 Annual Gradu	iates)			
Total Graduates	163	100.0%	4,530	360,220
By Ethnicity:				
African American	63	38.7%	343	44,729
Hispanic	92	56.4%	2,337	184,060
White	3	1.8%	1,473	105,215
American Indian	0	0.0%	6	1,226
Asian	2	1.2%	241	17,126
Pacific Islander	0	0.0%	4	557
Two or More Races	3	1.8%	126	7,307
By Graduation Type:				
Minimum H.S. Program	0	0.0%	35	1,512
Recommended H.S. Program/Distinguished Achievement Program	0	0.0%	1	952
Foundation H.S. Program (No Endorsement)	0	0.0%	353	49,535
Foundation H.S. Program (Endorsement)	17	10.4%	125	15,689
Foundation H.S. Program (DLA)	146	89.6%	4,016	292,532
Special Education Graduates	18	11.0%	440	29,018
Economically Disadvantaged Graduates	109	66.9%	1,836	187,187
Emergent Bilingual (EB)/English Learner (EL) Graduates	35	21.5%	561	29,639
At-Risk Graduates	102	62.6%	1,588	148,836

Texas Education Agency 2020-21 College, Career, and Military Readiness (CCMR) (TAPR) LBJ ECHS (227901014) - AUSTIN ISD - TRAVIS COUNTY

Academic				African			American		Pacific	Two or More	Special	Econ	
Year	State	District	Campus	American	Hispanic	White	Indian	Asian	Islander	Races	Ed	Disadv	EB/EL
					College, C	Career, ai	nd Military nt Achieve						
College, Ca	College, Career, or Military Ready (Annual Graduates)												
2019-20	63.0%	84.7%	67.5%	61.9%	, 71.7%	*	-	*	-	*	100.0%	67.9%	45.7%
2018-19	72.9%	85.5%	78.9%	76.4%	80.5%	*	-	-	-	*	75.0%	77.0%	70.3%
	College Ready Graduates												
College Re	ady (Anr	nual Grad	uates)										
2019-20	53.4%	78.7%	51.5%	38.1%	60.9%	*	-	*	-	*	5.6%	49.5%	31.4%
2018-19	53.0%	76.2%	54.7%	42.9%	64.4%	*	-	-	-	*	23.1%	50.0%	40.6%
TSI Criteria	a Gradua	tes in Eng	glish€Lano	guage€Arts	(Annual C	Graduate	s)						
2019-20	59.7%	84.0%	63.8%	54.0%	71.7%	*	-	*	-	*	22.2%	63.3%	57.1%
2018-19	60.7%	82.3%	65.2%	57.1%	71.3%	*	-	-	-	*	42.3%	60.7%	50.0%
TSI Criteria	a Gradua	tes in Ma	thematics	(Annual G	Graduates)								
2019-20	47.9%	79.9%	42.3%	31.7%	48.9%	*	-	*	-	*	5.6%	41.3%	20.0%
2018-19	48.6%	79.2%	59.6%	55.7%	63.2%	*	-	-	-	*	38.5%	58.2%	43.8%
TSI Criteria	a Gradua	tes in Bot	th€Subjec ⁻	ts (Annual	Graduates	s)							
2019-20	43.2%	75.3%	38.7%	28.6%	45.7%	*	-	*	-	*	5.6%	37.6%	14.3%
2018-19	44.2%	73.3%	50.9%	38.6%	60.9%	*	-	-	-	*	23.1%	47.5%	34.4%
AP / IB Met	t Criteria	in Any Su	ubject (Ar	nual Grad	uates)								
2019-20	21.1%	33.7%	3.7%	0.0%	5.4%	*	-	*	-	*	0.0%	4.6%	8.6%
2018-19	21.1%	33.0%	1.9%	1.4%	2.3%	*	-	-	-	*	0.0%	0.8%	3.1%
Associate	Degree (/	Annual G	raduates)										
2019-20	2.1%	1.6%	14.1%	9.5%	17.4%	*	-	*	-	*	0.0%	9.2%	0.0%
2018-19	1.9%	1.0%	9.3%	2.9%	14.9%	*	-	-	-	*	0.0%	8.2%	3.1%
Dual Cours	se Credits	s in Any S	Subject (A	nnual Gra	duates)								
2019-20	24.6%	29.2%	42.9%	34.9%	48.9%	*	-	*	-	*	0.0%	38.5%	20.0%
2018-19	23.1%	23.0%	30.4%	22.9%	36.8%	*	-	-	-	*	0.0%	27.9%	6.3%
Onramps (Course C	redits (Ar	nnual Grad	duates)									
2019-20	4.0%	26.0%	0.0%	0.0%	0.0%	*	-	*	-	*	0.0%	0.0%	0.0%
2018-19	2.3%	19.5%	0.0%	0.0%	0.0%	*	-	-	-	*	0.0%	0.0%	0.0%
					Car	eer / Mili Gradu	tary Ready lates	,					
Career or M	Military R	3.	nual Grac	luates)									
2019-20	18.7%	19.4%	25.2%	28.6%	23.9%	*	-	*	-	*	100.0%	28.4%	14.3%
2018-19	40.4%	31.4%	53.1%	57.1%	48.9%	*	-	-	-	*	75.0%	52.0%	56.3%
Approved	Industry-	Based Ce	ertificatior	n (Annual (Graduates)							
2019-20	13.2%	11.4%	14.7%	14.3%	15.2%	*	-	*	-	*	5.6%	17.4%	11.4%



Texas Education Agency 2020-21 Student Information (TAPR) LBJ ECHS (227901014) - AUSTIN ISD - TRAVIS COUNTY

Mem	bership	Enrollment
Campus		


Texas Education Agency 2020-21 Student Information (TAPR) LBJ ECHS (227901014) - AUSTIN ISD - TRAVIS COUNTY

		Mem	bership		Enrollment				
	Car	npus			Campus				
Student Information	Count	Percent	District	State	Count	Percent	District	State	
Homeless	5	0.6%	0.8%	1.1%	5	0.6%	0.8%	1.1%	
Immigrant	42	5.1%	6.4%	2.0%	42	5.0%	6.4%	2.0%	
Migrant	0	0.0%	0.0%	0.3%	0	0.0%	0.0%	0.3%	
Title I	829	100.0%	39.4%	64.5%	833	100.0%	39.4%	64.5%	
Military Connected	0	0.0%	0.3%	2.7%	0	0.0%	0.3%	2.7%	
At-Risk	634	76.5%	47.2%	49.2%	638	76.6%	47.2%	49.1%	
Students by Instructional Program:									
Bilingual/ESL Education	279	33.7%	31.2%	21.0%	281	33.7%	31.2%	20.9%	
Gifted and Talented Education	93	11.2%	12.3%	8.3%	93	11.2%	12.3%	8.3%	
Special Education	128	15.4%	13.3%	11.1%	129	15.5%	13.4%	11.3%	
Students with Disabilities by Type of Primary Disability	y:								
Total Students with Disabilities	128								
By Type of Primary Disability Students with Intellectual Disabilities	91	71.1%	50.1%	42.5%					
Students with Physical Disabilities	*	*	18.3%	21.3%					
Students with Autism	**	**	12.9%	14.1%					
Students with Behavioral Disabilities	28	21.9%	18.3%	20.6%					
Students with Non-Categorical Early Childhood	0	0.0%	0.4%	1.5%					
Mobility (2019-20):									
Total Mobile Students	197	21.3%	14.3%	13.8%					
By Ethnicity: African American	73	7.9%	2.0%	2.8%					
Hispanic	109	11.8%	9.3%	7.1%					
White	7	0.8%	2.2%	3.1%					
American Indian	0	0.0%	0.0%	0.1%					
Asian	2	0.2%	0.4%	0.4%					
Pacific Islander	1	0.1%	0.0%	0.0%					
Two or More Races	5	0.5%	0.3%	0.4%					
Count and Percent of Special Ed Students who are Mobile	e 42	28.8%	18.4%	16.5%	Stuand	Percent	of Special	Ed Stude	

Texas Education Agency 2020-21 Student Information (TAPR) LBJ ECHS (227901014) - AUSTIN ISD - TRAVIS COUNTY

		n-Specia tion Rate		Special Education Rates					
Student Information	Campus	District	State	Campus	District	State			
Retention Ra	ates by G	rade:							
Kindergarten	-	0.9%	1.4%	-	2.2%	4.8%			
Grade 1	-	0.6%	1.9%	-	2.1%	3.2%			
Grade 2	-	0.5%	1.0%	-	0.5%	1.4%			
Grade 3	-	0.2%	0.5%	-	0.2%	0.6%			
Grade 4	-	0.1%	0.3%	-	0.6%	0.4%			
Grade 5	-	0.1%	0.2%	-	0.5%	0.3%			
Grade 6	-	0.0%	0.2%	-	0.0%	0.3%			
Grade 7	-	0.2%	0.3%	-	0.0%	0.3%			
Grade 8	-	0.0%	0.2%	-	0.0%	0.4%			
Grade 9	0.0%	2.3%	4.7%	2.6%	6.9%	7.8%			

Texas Education Agency 2020-21 Staff Information (TAPR) LBJ ECHS (227901014) - AUSTIN ISD - TRAVIS COUNTY



Texas Education Agency 2020-21 Staff Information (TAPR) LBJ ECHS (227901014) - AUSTIN ISD - TRAVIS COUNTY

- Indicates there are no students in the group.
- * Indicates results are masked due to small numbers to protect student confidentiality.
- ** When only one student disability or assessment group is masked, then the second smallest student disability or assessment group is masked regardless of size.
- n/a Indicates data reporting is not applicable for this group.
- ? Indicates that the data for this item were statistically improbable or were reported outside a reasonable range.

Link to: PEIMS Financial Standard Reports 2019-20 Financial Actual Report

(To open link in a new window, press the "Ctrl" key and click on the link.)