January 31, 2012

## For MENDEZ M S (227901058) AUSTIN ISD

Grade 6 Reading								
		Campus % of Students Met Standard (Proficient)	Students Met Standard (Proficient)	State % of Students Met Standard (Proficient)	_ % .	Eac % Not	of Students ir h Achievemer %	nt Level
		and Commended (Advanced)	and Commended (Advanced)	and Commended (Advanced)	Tested (In Campus)	Meeting Standard (Basic)	Met Standard (Proficient)	% Commended (Advanced)
Student Group	Year							
All Students	2009-10	64	80	85	99	36	50	14
	2010-11	60	78	84	99	40	52	9
American Indian/Alaskan Native	2009-10	*	82	88	*	*	*	*
	2010-11	*	88	86	*	*	*	*
Asian	2009-10	n/a	n/a	n/a	n/a	n/a	n/a	n/a
	2010-11	*	90	93	*	*	*	*
Native Hawaiian/Pacific Islander	2009-10	n/a	n/a	n/a	n/a	n/a	n/a	n/a
	2010-11	*	*	85	*	*	*	*
African American	2009-10	70	73	82	>99%	30	56	15
	2010-11	54	69	80	97	46	46	7
Hispanic	2009-10	63	72	81	99	37	49	14
	2010-11	60	72	79	99	40	51	9
White	2009-10	*	96	92	*	*	*	*
	2010-11	*	95	91	*	*	*	*


(Continued)

Portions of the NCLB Report Card (Part I, Part II, etc. or prior year information) may not appear when data are not reported.

Student Achievement results are rounded to the nearest whole percent.

Special formats ('\*', >99%, <1%, 'n/a') are used in order to comply with the Family Educational Rights and Privacy Act (FERPA).

<sup>\*</sup> Asian, Pacific Islander and Two or More Races are not available for indicators that use the former race/ethnicity definitions. See the Texas NCLB Glossary for details.



January 31, 2012

### For MENDEZ M S (227901058) AUSTIN ISD

#### Grade 6 Mathematics


		Campus % of Students Met Standard (Proficient) and Commended (Advanced)	District % of Students Met Standard (Proficient) and Commended (Advanced)	State % of Students Met Standard (Proficient) and Commended (Advanced)	% Tested (In Campus)		of Students ir h Achievemer % Met Standard (Proficient)	
Student Group	Year							
Two or More Races	2009-10	n/a	n/a	n/a	n/a	n/a	n/a	n/a
	2010-11	*	84	87	*	*	*	*
Female	2009-10	67	78	82	>99%	33	51	16
	2010-11	72	80	83	>99%	28	64	9
Male	2009-10	63	79	81	>99%	37	48	15
	2010-11	68	78	81	>99%	32	52	16
Special Education	2009-10	71	71	64	>99%	29	57	14
	2010-11	63	73	65	>99%	37	47	17
Limited English Proficient	2009-10	59	65	65	>99%	41	50	9
	2010-11	65	63	67	>99%	35	58	7
Economically Disadvantaged	2009-10	65	70	76	>99%	35	49	16
	2010-11	71	72	77	>99%	29	58	13
Migrant	2009-10	*	*	69	*	*	*	*
	2010-11	*	*	72	*	*	*	*


Portions of the NCLB Report Card (Part I, Part II, etc. or prior year information) may not appear when data are not reported.

Student Achievement results are rounded to the nearest whole percent.

Special formats ('\*', >99%, <1%, 'n/a') are used in order to comply with the Family Educational Rights and Privacy Act (FERPA).

<sup>\*</sup> Asian, Pacific Islander and Two or More Races are not available for indicators that use the former race/ethnicity definitions. See the Texas NCLB Glossary for details.





**Sitrathelatiss** 

Texas 2011 NCLB Report Card

6

Part I - Campus Level: Student Performance for Each District and Campus Compared to the State, Percent of Students Tested, Student Achievement by Proficiency Level, 2009-10, 2010-11\*

January 31, 2012

### For MENDEZ M S (227901058) AUSTIN ISD

Campus % of
Students
Met
Standard
(Proficient)
and
Commended
(Advanced)

Standard

Portions of the NCLB Report Card (Part I, Part II, etc. or prior year information) may not appear when data are not reported.

\* Asian, Pacific Islander and Two or More Races are not available for indicators that use the former race/ethnicity definitions. See the Texas NCLB Glossary for details.

Student Achievement results are rounded to the nearest whole percent.

Special formats ('\*', >99%, <1%, 'n/a') are used in order to comply with the Family Educational Rights and Privacy Act (FERPA).

Questions regarding Part I of the NCLB Report Card should be directed to the Division of Performance Reporting. Contact us at (512) 463-9704 or performance.reporting@tea.state.tx.us.

NΔt

Texas	2011	NCI B	Report	Card
i CAUS	2011	INCLD	1 CPOIL	Oui u

7

Part I - Campus Level: Student Performance for Each District and Campus Compared to the State, Percent of Students Tested, Student Achievement by Proficiency Level, 2009-10, 2010-11\*

January 31, 2012

For MENDEZ M S (227901058)	AUSTIN ISD		
Grade 7 Mathematics			
	Campus % of		
	Campus % of Students		

Texas 2011 NCLB Report Card

9

Part I - Campus Level: Student Performance for Each District and Campus Compared to the State, Percent of Students Tested, Student Achievement by Proficiency Level, 2009-10, 2010-11\*

January 31, 2012

# For MENDEZ M S (227901058) AUSTIN ISD

Grade 8 Reading						
89		District % of		Percent	of Students ir	n Campus at
07	Students	Stud@9ts	Students	Eac	h Achievemer	nt Level
		Met	iviet			

January 31, 2012

## For MENDEZ M S (227901058) AUSTIN ISD

#### Grade 8 Reading

		Campus % of Students Met Standard (Proficient)	District % of Students Met Standard (Proficient)	State % of Students Met Standard (Proficient)	%		of Students ir h Achievemer %	
		and Commended (Advanced)	and Commended (Advanced)	and Commended (Advanced)	Tested (In Campus)	Meeting Standard (Basic)	Met Standard (Proficient)	% Commended (Advanced)
Student Group	Year							
Two or More Races	2009-10	n/a	n/a	n/a	n/a	n/a	n/a	n/a
	2010-11	*	99	97	*	*	*	*
Female	2009-10	83	92	95	99	17	68	15
	2010-11	83	93	95	99	17	67	16
Male	2009-10	81	90	93	97	19	64	17
	2010-11	73	89	92	>99%	27	59	14
Special Education	2009-10	95	91	83	97	5	71	24
	2010-11	83	90	83	>99%	17	66	17
Limited English Proficient	2009-10	70	65	66	98	30	61	9
	2010-11	55	63	66	99	45	48	8
Economically Disadvantaged	2009-10	82	86	91	98	18	66	16
	2010-11	77	86	90	99	23	63	14
Migrant	2009-10	*	*	83	*	*	*	*
	2010-11	*	*	82	*	*	*	*

Portions of the NCLB Report Card (Part I, Part II, etc. or prior year information) may not appear when data are not reported.

Student Achievement results are rounded to the nearest whole percent.

Special formats ('\*', >99%, <1%, 'n/a') are used in order to comply with the Family Educational Rights and Privacy Act (FERPA).

<sup>\*</sup> Asian, Pacific Islander and Two or More Races are not available for indicators that use the former race/ethnicity definitions. See the Texas NCLB Glossary for details.

January 31, 2012

### For MENDEZ M S (227901058) AUSTIN ISD

Grade 8 Mathematics		
and	Campus % of Students Met Standard (Proficient) and Commended (Advanced)	District % of Students Met

Portions of the NCLB Report Card (Part I, Part II, etc. or prior year information) may not appear when data are not reported.

\* Asian, Pacific Islander and Two or More Races are not available for indicators that use the former race/ethnicity definitions. See the Texas NCLB Glossary for details.

Student Achievement results are rounded to the nearest whole percent.

Special sotamatist (Ident 99%) jevet Menta/as) rand biseculin to rate outstand that the special sotamatist (Ident 99%) jevet Menta/as) rand biseculin to rate outstand that the special sotamatist (Ident 99%) jevet Menta/as) rand biseculin to rate outstand that the special sotamatist (Ident 99%) jevet Menta/as) rand biseculin to rate outstand that the special sotamatist (Ident 99%) jevet Menta/as) rand biseculin to rate outstand that the special sotamatist (Ident 99%) jevet Menta/as) rand biseculin to rate outstand that the special sotamatist (Ident 99%) jevet Menta/as) rand biseculin to rate outstand that the special sotamatist (Ident 99%) jevet Menta/as) rand biseculin to rate outstand that the special sotamatist (Ident 99%) jevet Menta/as) rand biseculin to rate outstand that the special sotamatist (Ident 99%) jevet Menta/as) rand biseculin to rate outstand that the special sotamatist (Ident 99%) jevet Menta/as) rand biseculin to rate outstand the special sotamatist (Ident 99%) jevet Menta/as) rand biseculin to rate outstand the special sotamatist (Ident 99%) jevet Menta/as) rand biseculin to rate outstand the special sotamatist (Ident 99%) jevet Menta/as (Ident

Questions regarding Part I of the NCLB Report Card should be directed to the Division of Performance Reporting. Contact us at (512) 463-9704 or performance.reporting@tea.state.tx.us.

**Standard** 

January 31, 2012

## For MENDEZ M S (227901058) AUSTIN ISD

Grade 8 Science								
		Campus % of Students Met	District % of Students Met	State % of Students Met			of Students ir n Achievemer	
		Standard (Proficient) and Commended (Advanced)	Standard (Proficient) and Commended (Advanced)	Standard (Proficient) and Commended (Advanced)	% Tested (In Campus)	% Not Meeting Standard (Basic)	% Met Standard (Proficient)	% Commended (Advanced)
Student Group	Year							
All Students	2009-10	51	69	77	99	49	43	9
	<b>20</b> 10 <b>E</b> 484	4 54	71					

Portions of the NCLB Report Card (Part I, Part II, etc. or prior year information) may not appear when data are not reported.

Student Achievement results are rounded to the nearest whole percent.

Special formats ('\*', >99%, <1%, 'n/a') are used in order to comply with the Family Educational Rights and Privacy Act (FERPA).

Questions regarding Part I of the NCLB Report Card should be directed to the Division of Performance Reporting. Contact us at (512) 463-9704 or performance.reporting@tea.state.tx.us.

5471 B\* 434.4 524.16 54.72233.64 48\* 125.76 466.08 0.48 19.2 re41B\*36/239 9.5 Tf \* 192 47 59.04 2B\* 4(71B\* 489.12 524.16 59.04 23 74.B\* 434.4 524.16 54.72E54.64 48\* 125.76 466.08 0.48 19.2 re41B\*36/335.9 5.Tt \* 192.47 59.04 E4844(71B\* 489.12 524.16 59.04 E54

<sup>\*</sup> Asian, Pacific Islander and Two or More Races are not available for indicators that use the former race/ethnicity definitions. See the Texas NCLB Glossary for details.

January 31, 2012

## For MENDEZ M S (227901058) AUSTIN ISD

#### Grade 8 Science

Of ade o Science								
40		Campus % of Students Met Standard (Proficient) and Commended (Advanced)	District % of Students Met Standard (Proficient) and Commended (Advanced)	State % of Students Met Standard (Proficient) and Commended (Advanced)	% Tested (In Campus)		of Students in n Achievemer % Met Standard (Proficient)	
Student Group	Year							
Two or More Races	2009-10	n/a	n/a	n/a	n/a	n/a	n/a	n/a
40	2010-11	*	90	86	*	*	*	*
Female	2009-10	48	66	74	98	52	43	6
	2010-11	50	68	75	99	50	42	8
Male	2009-10	54	71	79	99	46	43	11
	2010-11	57	73	80	99	43	48	9
Special Education	2009-10	73	61	58	>99%	27	57	16
	2010-11	76	64	60	97	24	65	12
40 imited English Proficient	2009-10	44	33	39	98	56	40	4
	2010-11	38	36	41	99	62	35	3
Economically Disadvantaged	2009-10	51	55	68	99	49	43	8
	2010-11	54	59	70	99	46	46	8
Migrant	2009-10	*	*	60	*	*	*	*
		•						

Rortions of the NCLB Report Card (Part I, Part II, etc. or prior year information) may not appear when data are not reported.

Student Achievement results are rounded to the nearest whole percent.

Special formats ('\*', >99%, <1%, 'n/a') are used in order to comply with the Family Educational Rights and Privacy Act (FERPA).

<sup>\*</sup> Asian, Pacific Islander and Two or More Races are not available for indicators that use the former race/ethnicity definitions. See the Texas NCLB Glossary for details.

January 31, 2012

## For MENDEZ M S (227901058) AUSTIN ISD

				Read	ding/Language	Arts	
		Percent Tested	Percent Tested	Percent Tested	Percent Met Standard (Proficient) & Commended (Advanced)	Percent Met Standard (Proficient) & Commended (Advanced)	Percent Met Standard (Proficient) & Commended (Advanced)
					'10 Target: 73%	'10 Target: 73%	'10 Target: 73%
		Target: 95%	Target: 95%	Target: 95%	'11 Target: 80%	'11 Target: 80%	'11 Target: 80%
		Campus	District	State	Campus	District	State
Student Group	Year						
All Students	2009-10	99	99	>99%	64	83	88
	2010-11	99	99	>99%	65	84	88
American Indian/Alaskan Native	2009-10	*	98	99	*	91	91
	2010-11	*	>99%	99	*	75	88
Asian	2009-10	n/a	n/a	n/a	n/a	n/a	n/a
	2010-11	*	99	99	*	88	94

Native Hawaiian/Pacific Islander

Portions of the NCLB Report Card (Part I, Part II, etc. or prior year information) may not appear when data are not reported.

Student Achievement results are rounded to the nearest whole percent. Additional Academic Indicators (Graduation and Attendance Rate) are rounded to the nearest one-tenth of a percent (one decimal place).

Special formats ('\*', >99%, <1%, 'n/a') are used in order to comply with the Family Educational Rights and Privacy Act (FERPA).

<sup>\*</sup> Asian, Pacific Islander and Two or More Races are not available for indicators that use the former race/ethnicity definitions. See the Texas NCLB Glossary for details.

January 31, 2012

### For MENDEZ M S (227901058) AUSTIN ISD

		Reading/Language Arts					
		Percent Tested	Percent Tested	Percent Tested	Percent Met Standard (Proficient) & Commended (Advanced)  '10 Target: 73%	Percent Met Standard (Proficient) & Commended (Advanced)  '10 Target: 73%	Percent Met Standard (Proficient) & Commended (Advanced)  '10 Target: 73%
		Target: 95%	Target: 95%	Target: 95%	'11 Target: 80%	'11 Target: 80%	'11 Target: 80%
		Campus	District	State	Campus	District	State
Student Group	Year						
abbispanic	1-2161689nild	99	99	99	63	78	85
	2010-11	99	99	99	65	80	85
White	2009-10	>99%	99	>99%	86	96	94
	2010-11	>99%	99	>99%	>99%	96	<b>9446</b> 99a110c
Two or More Races	2009-10	n/a	n/a		-		•

Portions of the NCLB Report Card (Part I, Part II, etc. or prior year information) may not appear when data are not reported.

Student Achievement results are rounded to the nearest whole percent. Additional Academic Indicators (Graduation and Attendance Rate) are rounded to the nearest one-tenth of a percent (one decimal place).

Special formats ('\*', >99%, <1%, 'n/a') are used in order to comply with the Family Educational Rights and Privacy Act (FERPA).

<sup>\*</sup> Asian, Pacific Islander and Two or More Races are not available for indicators that use the former race/ethnicity definitions. See the Texas NCLB Glossary for details.

January 31, 2012

### For MENDEZ M S (227901058) AUSTIN ISD

		Mathematics					
		Percent Tested	Percent Tested	Percent Tested	Percent Met Standard (Proficient) & Commended (Advanced)	Percent Met Standard (Proficient) & Commended (Advanced)	Percent Met Standard (Proficient) & Commended (Advanced)
					'10 Target: 67%	'10 Target: 67%	'10 Target: 67%
		Target: 95%	Target: 95%	Target: 95%	'11 Target: 75%	'11 Target: 75%	'11 Target: 75%
		Campus	District	State	Campus	District	State
Student Group	Year						
Hispanic	2009-10	99	>99%	>99%	61	75	81
	2010-11	>99%	>99%	>99%	68	78	82
White	2009-10	>99%	>99%	>99%	>99%	94	91
	2010-11	>99%	>99%	>99%	>99%	94	91
Two or More Races	2009-10	n/a	n/a	n/a	n/a	n/a	n/a
	2010-11	*	>99%	>99%	*	88	89
Female	2009-10	>99%	>99%	>99%	59	80	84
	2010-11	>99%	>99%	>99%	68	82	85
Male	2009-10	99	>99%	>99%	61	79	83
	2010-11	>99%	>99%	>99%	67	81	84
Special Education	2009-10	>99%	99	99	51	52	61
	2010-11	99	99	>99%	75	54	63

(Continued)

Portions of the NCLB Report Card (Part I, Part II, etc. or prior year information) may not appear when data are not reported.

Student Achievement results are rounded to the nearest whole percent. Additional Academic Indicators (Graduation and Attendance Rate) are rounded to the nearest one-tenth of a percent (one decimal place).

Special formats ('\*', >99%, <1%, 'n/a') are used in order to comply with the Family Educational Rights and Privacy Act (FERPA).

<sup>\*</sup> Asian, Pacific Islander and Two or More Races are not available for indicators that use the former race/ethnicity definitions. See the Texas NCLB Glossary for details.

January 31, 2012

### For MENDEZ M S (227901058) AUSTIN ISD

		Mathematics					
		Percent Tested	Percent Tested	Percent Tested	Percent Met Standard (Proficient) & Commended (Advanced)	Percent Met Standard (Proficient) & Commended (Advanced)	Percent Met Standard (Proficient) & Commended (Advanced)
					'10 Target: 67%	'10 Target: 67%	'10 Target: 67%
		Target: 95%	Target: 95%	Target: 95%	'11 Target: 75%	'11 Target: 75%	'11 Target: 75%
		Campus	District	State	Campus	District	State
Student Group	Year						
Limited English Proficient	2009-10	99	>99%	>99%	58	73	78
	2010-11	>99%	>99%	>99%	66	77	79
Economically Disadvantaged	2009-10	99	>99%	>99%	60	72	79
	2010-11	>99%	>99%	>99%	68	75	79
Migrant	2009-10	*	>99%	99	*	*	74
	2010-11	*	>99%	>99%	*	67	75

Portions of the NCLB Report Card (Part I, Part II, etc. or prior year information) may not appear when data are not reported.

Student Achievement results are rounded to the nearest whole percent. Additional Academic Indicators (Graduation and Attendance Rate) are rounded to the nearest one-tenth of a percent (one decimal place).

Special formats ('\*', >99%, <1%, 'n/a') are used in order to comply with the Family Educational Rights and Privacy Act (FERPA).

<sup>\*</sup> Asian, Pacific Islander and Two or More Races are not available for indicators that use the former race/ethnicity definitions. See the Texas NCLB Glossary for details.

January 31, 2012

## For MENDEZ M S (227901058) AUSTIN ISD

Additional Academic Indicators
Four-year Graduation Rate
'10 Target: 75%
'11 Target: 75%

Portions of the NCLB Report Card (Part I, Part II, etc. or prior year information) may not appear when data are not reported.

Student Achievement results are rounded to the nearest whole percent. Additional Academic Indicators (Graduation and Attendance Rate) are rounded to the nearest one-tenth of a percent (one decimal place).

Special formats ('\*', >99%, <1%, 'n/a') are used in order to comply with the Family Educational Rights and Privacy Act (FERPA).

<sup>\*</sup> Asian, Pacific Islander and Two or More Races are not available for indicators that use the former race/ethnicity definitions. See the Texas NCLB Glossary for details.

January 31, 2012

### For MENDEZ M S (227901058) AUSTIN ISD

			Additional Academic Indicators						
		Four-year Graduation Rate	Four-year Graduation Rate	Four-year Graduation Rate	Five-year Graduation Rate	Five-year Graduation Rate	Five-year Graduation Rate		
		'10 Target: 75%	'10 Target: 75%	'10 Target: 75%	'10 Target: 80%	'10 Target: 80%	'10 Target: 80%		
		'11 Target: 75%	'11 Target: 75%	'11 Target: 75%	'11 Target: 80%	'11 Target: 80%	'11 Target: 80%		
		Campus	District	State	Campus	District	State		
Student Group	Year								
White	2009-10	n/a	88.7	89.7	n/a	92.1	91.1		
	2010-11	n/a	89.8	91.6	n/a	91.2	92.1		
Two or More Races	2009-10	n/a	n/a	n/a	n/a	n/a	n/a		
	2010-11	n/a	n/a	n/a	n/a	n/a	n/a		
Female	2009-10	n/a	78.1	82.9	n/a	80.4	85.0		
	2010-11	n/a	82.0	86.5	n/a	82.6			

Portions of the NCLB Report Card (Part I, Part II, etc. or prior year information) may not appear when data are not reported.

Student Achievement results are rounded to the nearest whole percent. Additional Academic Indicators (Graduation and Attendance Rate) are rounded to the nearest one-tenth of a percent (one decimal place).

Special formats ('\*', >99%, <1%, 'n/a') are used in order to comply with the Family Educational Rights and Privacy Act (FERPA).

Questions regarding Part II a. of the NCLB Report Card should be directed to the Division of Performance Reporting. Contact us at (512) 463-9704 or performance.reporting@tea.state.tx.us.

201**2**0**110**-**12**010-11 2010-11

2010-11

2010-11

<sup>\*</sup> Asian, Pacific Islander and Two or More Races are not available for indicators that use the former race/ethnicity definitions. See the Texas NCLB Glossary for details.

January 31, 2012

### For MENDEZ M S (227901058) AUSTIN ISD

			Additional Academic Indicators				
		Four-year Graduation Rate	Four-year Graduation Rate	Four-year Graduation Rate	Five-year Graduation Rate	Five-year Graduation Rate	Five-year Graduation Rate
		'10 Target: 75%	'10 Target: 75%	'10 Target: 75%	'10 Target: 80%	'10 Target: 80%	'10 Target: 80%
		'11 Target: 75%	'11 Target: 75%	'11 Target: 75%	'11 Target: 80%	'11 Target: 80%	'11 Target: 80%
		Campus	District	State	Campus	District	State
Student Group	Year						
Economically Disadvantaged	2009-10	n/a	74.9	78.3	n/a	67.9	76.6
	2010-11	n/a	73.1	81.9	n/a	79.5	83.7
Migrant	2009-10	n/a	-	69.3	n/a	-	72.3
	2010-11	•	•	•	•	•	•

Portions of the NCLB Report Card (Part I, Part II, etc. or prior year information) may not appear when data are not reported.

Student Achievement results are rounded to the nearest whole percent. Additional Academic Indicators (Graduation and Attendance Rate) are rounded to the nearest one-tenth of a percent (one decimal place).

Special formats ('\*', >99%, <1%, 'n/a') are used in order to comply with the Family Educational Rights and Privacy Act (FERPA).

<sup>\*</sup> Asian, Pacific Islander and Two or More Races are not available for indicators that use the former race/ethnicity definitions. See the Texas NCLB Glossary for details.

January 31, 2012

## For MENDEZ M S (227901058) AUSTIN ISD

		Addition	al Academic I	ndicators
		Attendance Rate	Attendance Rate	Attendance Rate
		Target: 90%	Target: 90%	Target: 90%
		Campus	District	State
Student Group	Year			
All Students	2009-10	93.4	n/a	95.6
	2010-11	93.0	n/a	95.5
American Indian/Alaskan Native	2009-10	*	n/a	95.0
	2010-11	*	n/a	95.0
Asian	2009-10	n/a	n/a	n/a
	2010-11	-	n/a	97.5
Native Hawaiian/Pacific Islander	2009-10	n/a	n/a	n/a
	2010-11	-	n/a	95.5
African American	2009-10	91.9	n/a	95.2
	2010-11	91.0	n/a	95.1
Hispanic	2009-10	93.6	n/a	95.5
	2010-11	93.2	n/a	95.3
White	2009-10	90.5	n/a	95.7
	2010-11	95.1	n/a	95.6
Two or More Races	2009-10	n/a	n/a	n/a
	2010-11	94.9	n/a	95.7

(Continued)

Portions of the NCLB Report Card (Part I, Part II, etc. or prior year information) may not appear when data are not reported.

Student Achievement results are rounded to the nearest whole percent. Additional Academic Indicators (Graduation and Attendance Rate) are rounded to the nearest one-tenth of a percent (one decimal place).

Special formats ('\*', >99%, <1%, 'n/a') are used in order to comply with the Family Educational Rights and Privacy Act (FERPA).

<sup>\*</sup> Asian, Pacific Islander and Two or More Races are not available for indicators that use the former race/ethnicity definitions. See the Texas NCLB Glossary for details.



Part IV a. - Campus Level: Professional Qualifications of All Public Elementary and Secondary Teachers, As Defined by the State (Teacher Degree)

January 31, 2012

### For MENDEZ M S (227901058) AUSTIN ISD

	Bachelors	Masters	Doctorate
Year			
2009-10	83.2	16.8	0.0
2010-11	88.3	11.7	0.0

Portions of the NCLB Report Card (Part I, Part II, etc. or prior year information) may not appear when data are not reported.

Percent of Teachers are rounded to the nearest one-tenth of a percent (one decimal place).

Percentages reported by Teacher Degree may not sum to 100% either due to rounding or because the category 'teachers with no degree' is not reported.

A dash (-) indicates data are not reported; 'n/a' indicates that the data are not available or applicable.

Questions regarding Part IV a. of the NCLB Report Card should be directed to the Division of Educator Initatives. Contact us at (512) 936-9831 or espi@tea.state.tx.us.

January 31, 2012

### For MENDEZ M S (227901058) AUSTIN ISD

	%
Year	
2009-10	0.00
2010-11	0.00

Portions of the NCLB Report Card (Part I, Part II, etc. or prior year information) may not appear when data are not reported.

Percent of Teachers are rounded to the nearest one-hundredth of a percent (two decimal places).

A dash (-) indicates data are not reported; 'n/a' indicates that the data are not available or applicable.

Questions regarding Part IV b. of the NCLB Report Card should be directed to the Division of Educator Initatives. Contact us at (512) 936-9831 or espi@tea.state.tx.us.

January 31, 2012

### For MENDEZ M S (227901058) AUSTIN ISD

	%
Year	
2009-10	0.00
2010-11	0.00

Portions of the NCLB Report Card (Part I, Part II, etc. or prior year information) may not appear when data are not reported.

Percent of Classes are rounded to the nearest one-hundredth of a percent (two decimal places).

A dash (-) indicates data are not reported; 'n/a' indicates that the data are not available or applicable.

Questions regarding Part IV c. of the NCLB Report Card should be directed to the Division of Educator Initatives. Contact us at (512) 936-9831 or espi@tea.state.tx.us.